THESIS FOR THE DEGREE OF DOCTOR OF PHILOSOPHY

## Computational Linguistics Resources for Indo-Iranian Languages

Shafqat Mumtaz Virk





Department of Computer Science and Engineering Chalmers University of Technology & University of Gothenburg Gothenburg, Sweden 2013 Computational Linguistics Resources for Indo-Iranian Languages Shafqat Virk

Copyright © Shafqat Virk, 2013

ISBN 978-91-628-8706-3 Technical report Number 96D

Department of Computer Science and Engineering Chalmers University of Technology & University of Gothenburg SE-412 96 Gothenburg, Sweden Telephone +46 (0)31-772 1000

Printed at Chalmers, Gothenburg, 2013

#### Abstract

Can computers process human languages? During the last fifty years, two main approaches have been used to find an answer to this question: datadriven (i.e. statistics based) and knowledge-driven (i.e. grammar based). The former relies on the availability of a vast amount of electronic linguistic data and the processing capabilities of modern-age computers, while the latter builds on grammatical rules and classical linguistic theories of language.

In this thesis, we use mainly the second approach and elucidate the development of computational ("resource") grammars for six Indo-Iranian languages: Urdu, Hindi, Punjabi, Persian, Sindhi, and Nepali. We explore different lexical and syntactical aspects of these languages and build their resource grammars using the Grammatical Framework (GF) – a type theoretical grammar formalism tool.

We also provide computational evidence of the similarities/differences between Hindi and Urdu, and report a mechanical development of a Hindi resource grammar starting from an Urdu resource grammar. We use a *functor* style implementation that makes it possible to share the commonalities between the two languages. Our analysis shows that this sharing is possible upto 94% at the syntax level, whereas at the lexical level Hindi and Urdu differed in 18% of the basic words, in 31% of tourist phrases, and in 92% of school mathematics terms.

Next, we describe the development of wide-coverage morphological lexicons for some of the Indo-Iranian languages. We use existing linguistic data from different resources (i.e. dictionaries and WordNets) to build uni-sense and multi-sense lexicons.

Finally, we demonstrate how we used the reported grammatical and lexical resources to add support for Indo-Iranian languages in a few existing GF application grammars. These include the Phrasebook, the mathematics grammar library, and the Attempto controlled English grammar. Further, we give the experimental results of developing a wide-coverage grammar based arbitrary text translator using these resources. These applications show the importance of such linguistic resources, and open new doors for future research on these languages.

## Acknowledgments

First of all, I would like to extend my sincere thanks to my main supervisor Prof. Aarne Ranta, my co-supervisor Prof. K.V.S Prasad and the other members of my PhD committee including Prof. Bengt Nordström and Prof. Claes Strannegård for their continuous advice, support, and encouragement. I started my PhD without any comprehensive knowledge of the field, and practical experience of the tools used in this study. However, I was very lucky to have supervisors who encouraged me more than what I deserved, cared a lot about my work, and promptly answered to all of my questions and queries regarding our work.

I am also very grateful to all of my colleagues including Dinesh Simkhada, Elnaz Abolahrar, Jherna Devi Oad, Krasimir Angelov, Muhammad Humayoun, Olga Caprotti, Thomas Hallgren, and all others for their contributions and useful suggestions to make it possible for me. I would also like to mention that Muhammad Azam Sheikh a PhD student, Prof. Graham Kemp, and particularly Prof. K.V.S Prasad helped me to improve the technical quality of the thesis. I am grateful for their part.

I would like to give a very special acknowledgement and gratitude to my parents for the efforts they made to make me climb so high. I can't forget the nights my mother spent awake for me. The fear that she might not be able to make me wake-up and study, if she goes to the bed herself, kept her awake throughout the nights. I also can't forget the bicycle rides my father gave me to drop me off at school, while teaching me lessons on the way. I can't stop my tears, whenever I remember those days. I am also obliged to my siblings and their families for the prayers, wishes, and encouragement, which played a very vital role to achieve this goal.

I would like to thank my wife for her love and continuous support in my hard times, without that all this was not possible. What to say about my son – *Saad Shafqat Virk* – his smiles, hugs, and naughtiness were simply priceless and must have ingredients to get the thesis ready.

Apart from the technical and moral support, the financial support was equally important to complete this thesis. I would like to acknowledge the Higher Education Commission of Pakistan (HEC), University of Engineering & Technology Lahore Pakistan, the MOLTO Project: European Union's Seventh Framework Programme (FP7/2007-2013) under grant agreement n° FP7-ICT-247914, and Graduate School of Language Technology (GSLT) Gothenburg Sweden for providing me the financial assistance.

## Contents

Ι	$\mathbf{Pr}$	eliminaries	1
1	Intr	roduction	3
	1.1	Background	4
	1.2	Grammatical Framework (GF)	4
		1.2.1 Types of Grammars in GF	5
		1.2.2 GF Resource Grammar Library	6
		1.2.3 Multilingualism	$\overline{7}$
		1.2.4 A Complete Example	8
	1.3	Indo-Iranian Languages and their Computational Resources .	13
	1.4	Major Motivations	15
	1.5	Main Contributions and the Organization of the Thesis	16
		1.5.1 Grammatical Resources	16
		1.5.2 Lexical Resources	18
		1.5.3 Applications $\ldots$	18
тт	С	remnetical and Louisel Resources	10
II	G	rammatical and Lexical Resources	19
II 2	_	rammatical and Lexical Resources Open Source Urdu Resource Grammar	19 21
	_		
	An	Open Source Urdu Resource Grammar	21
	<b>An</b> 2.1	Open Source Urdu Resource Grammar Introduction	<b>21</b> 22
	<b>An</b> 2.1 2.2	Open Source Urdu Resource Grammar         Introduction	<b>21</b> 22 22
	<b>An</b> 2.1 2.2 2.3	Open Source Urdu Resource Grammar         Introduction	<b>21</b> 22 22 23
	<b>An</b> 2.1 2.2 2.3	Open Source Urdu Resource Grammar         Introduction	<b>21</b> 22 22 23 24
	<b>An</b> 2.1 2.2 2.3	Open Source Urdu Resource Grammar         Introduction	<b>21</b> 22 22 23 24 24
	<b>An</b> 2.1 2.2 2.3	Open Source Urdu Resource Grammar         Introduction	<b>21</b> 22 22 23 24 24 24 26
	<b>An</b> 2.1 2.2 2.3	Open Source Urdu Resource Grammar         Introduction	<b>21</b> 22 23 24 24 24 26 29
	<b>An</b> 2.1 2.2 2.3	Open Source Urdu Resource Grammar         Introduction	<b>21</b> 22 23 24 24 26 29 30
	<b>An</b> 2.1 2.2 2.3 2.4	Open Source Urdu Resource Grammar         Introduction	<b>21</b> 22 23 24 24 24 26 29 30 31

	2.8	Future Work
	2.9	Conclusion
9	<b>A</b>	On an Sauna Dunichi Desauna Chamman 25
3	<b>An</b> 3.1	Open Source Punjabi Resource Grammar35Introduction36
	3.2	$Morphology \dots \dots 37$
	3.3	Syntax
		3.3.1 Noun Phrases
		$3.3.2  \text{Verb Phrases}  \dots  \dots  \dots  \dots  \dots  \dots  \dots  \dots  \dots  $
		3.3.3 Adjectival Phrases
		3.3.4 Adverbs and Closed Classes
		$3.3.5  \text{Clauses}  \dots  \dots  \dots  \dots  \dots  \dots  \dots  \dots  \dots  $
	3.4	Coverage and Limitations
	3.5	Evaluation and Future Work
	3.6	Related Work and Conclusion
4		Open Source Persian Computational Grammar49International Grammar50
	4.1	Introduction
	4.2	$Morphology \dots \dots$
	4.3	Syntax
		4.3.1 Noun Phrase
		4.3.2 Verb Phrase
		4.3.3 Adjectival Phrase
		4.3.4 Adverbs and other Closed Categories 60
		$4.3.5  \text{Clauses}  \dots  \dots  \dots  \dots  \dots  \dots  \dots  \dots  \dots  $
		$4.3.6  \text{Sentences}  \dots  \dots  \dots  \dots  \dots  \dots  \dots  \dots  \dots  $
	4.4	An Example
	4.5	Coverage and Evaluation
	4.6	Related and Future Work
_	-	
5		ical Resources 69
	-	Introduction
	5.2	GF Lexicons
	5.3	Monolingual Lexicons
	5.4	Multi-lingual Lexicons
		5.4.1 Uni-Sense Lexicons
		5.4.2 Multi-Sense Lexicons

## **III** Applications

6	Con	putational evidence that Hindi and Urdu share a gram-	
	mar	but not the lexicon	81
	6.1	Background facts about Hindi and Urdu	82
		6.1.1 History: Hindustani, Urdu, Hindi	83
		6.1.2 One language or two?	83
	6.2	Background: Grammatical Framework	84
		6.2.1 Resource and Application Grammars in GF	84
		6.2.2 Abstract and Concrete Syntax	85
	6.3	What we did: build a Hindi GF grammar, compare Hindi/Urdu	86
	6.4	Differences between Hindi and Urdu in the Resource Grammars	87
		6.4.1 Morphology	87
		6.4.2 Internal Representation: Sound or Script?	88
		6.4.3 Idiomatic, Gender and Orthographic Differences	88
		6.4.4 Evaluation and Results	89
	6.5	The Lexicons	90
		6.5.1 The general lexicon	91
		6.5.2 The Phrasebook lexicon	91
		6.5.3 The Mathematics lexicon	91
		6.5.4 Contrast: the converging lexicons of Telugu/Kannada .	92
		6.5.5 Summary of lexical study	93
	6.6	Discussion	94
7	App	lication Grammars	97
	7.1	The MOLTO Phrasebook	98
	7.2	MGL: The Mathematics Grammar Library	100
	7.3	The ACE Grammar	100
8	Tow	ards an Arbitrary Text Translator 1	.03
	8.1	Introduction	104
	8.2	Our Recent Experiments	105
		8.2.1 Round 1	105
		8.2.2 Round 2	107
		8.2.3 Round 3	112
	8.3	Future Directions	114
Aj		dix A Hindi and Urdu Resource Grammars Implemen-	
	tatio		17
	A.1	Modular view of a Resource Grammar	118

A.2	Functo	or Style	Implementation	of Hindi	and U	Irdu Re	esource	
	Gramm	nars					1	19
Append	dix B	Resour	ce Grammar I	Library A	ĄΡΙ		1	<b>27</b>

# Part I Preliminaries

# Chapter 1 Introduction

In this introductory chapter, we start with a general overview of the field, and continue to give a detailed introduction of the Grammatical Framework (GF). This is followed by a brief description of the Indo-Iranian languages and their computational resources. Major motivations behind this study and a short summary of the main contributions together with the organization of the thesis conclude the chapter. The discussion in this chapter is largely based on the GF book [Ranta, 2011] and other publications on GF including [Ranta, 2004], [Ranta, 2009a], and [Ranta, 2009b].

## 1.1 Background

The history of language study dates back to Iron Age India, when Yaska (6<sup>th</sup> c BC) and Pānini (4<sup>th</sup> c BC) made the first recorded attempts to develop systematic grammars (i.e. a set of rules of a language). However, the field of computational linguistics (i.e. using computers to perform language engineering) is very young. It can be traced back to the mid of 1940's, when Donald Booth and D.V.H Britten (1947) produced a detailed code for realizing dictionary translation on a digital computer. Machine Translation was the first computer-based application related to natural language processing (NLP). In the early days of machine translation, it was believed that the differences among languages are only at the levels of vocabulary and word order. This resulted in poor translations produced by the early machine translation systems. These systems were based on a dictionary-lookup approach without considering lexical, syntactic, and semantic ambiguities inherent in languages. In 1957, when Chomsky introduced the idea of generative grammars in his book titled Syntactic Structures [Chomsky, 1957], the NLP community got a better insight of the field. Many modern theories, e.g. Relational Grammar [Blake, 1990], Generalized Phrase Structure Grammar (GPSG) [Gazdar et al., 1985], Head Driven Phrase Structure Grammar (HPSG) [Carl and Ivan, 1994], and Lexical Functional Grammar (LFG) [Dalrymple, 2001], find their origin in the generative grammar school of thought. Historically, a number of tools and/or programming languages have been designed to implement these theories practically. Examples include the practical categorical grammar formalism: LexGram [Köning, 1995, a special purpose programming language for grammar writing: NL-YACC [Ishii et al., 1994], and Lexical Knowledge Builder system for HPSG [Copestake, 2002]. The work reported in this thesis uses the Grammatical Framework (GF) [Ranta, 2004, Ranta, 2011] as a development tool.

## **1.2** Grammatical Framework (GF)

GF is a type theoretical grammar formalism, which is based on Martin-Löf's type theory [Martin-Löf, 1982]. Linguistically, GF grammars are close to Montague grammars [Montague, 1974]. In Montague's opinion, there is no important theoretical difference between natural languages and formal languages, such as programming languages, and both can be treated equally. This means that in his view, it is possible to formalize natural languages in the same way as formal languages. GF was started in the early 1990's with the objective to build an integrated formalization of natural language

syntax and semantics [Ranta, 2011]. It can be viewed as a special purpose functional programming language designed for writing natural language grammars and applications [Ranta, 2004]. It combines modern functionalprogramming concepts (e.g. abstraction and higher order functions) with useful programming-language features (e.g. static type system, module system, and the availability of libraries).

#### 1.2.1 Types of Grammars in GF

Natural languages are highly complex and ambiguous, which makes it very hard to engineer them precisely for computational purposes. There are many low-level morphological and grammatical details, such as inflection, wordorder, agreement etc. that need to be considered. This is a hard task, especially for those who do not possess enough expertise both on the linguistic and the computational side. Such complexities cannot be reduced (because they are naturally there), but they can be hidden under the umbrella of software libraries.

Ambiguity next. Consider the sentence 'He went to the bank'. There are ten senses of the word **bank** as a noun in the Princeton WordNet [Miller, 1995]. If not more, there are at least two possible interpretations of the above given sentence (1) either he went to the (bank as a sloping land) or (2) he went to the (bank as a financial institution). In general, ambiguities are very difficult to resolve, but many of the lexical ambiguities can be resolved by domain specificity. For example, if we know that we are in a financial domain, it becomes easy to interpret that most probably he went to the (bank as a financial institution).

GF tries to address the challenges of both complexity and ambiguity by providing two types of grammars: *resource grammars* and *application* grammars.

#### **Resource Grammars**

Resource grammars are general-purpose grammars that encode general grammatical rules of a natural language [Ranta, 2009b] at both morphological and syntactical levels. These grammars are supposed to be written by linguists, who know better the grammatical rules (e.g. agreement, word order, etc.) of the language. These grammars are then distributed to application developers, in the form of libraries, who can access them through a common resource grammar API, and use them to develop domain-specific application grammars. This approach assists the application developers and provides a way to deal with the complexities of natural languages.

#### **Application Grammars**

Application grammars are domain-specific grammars that encode domainspecific constructions. These grammars are supposed to be written by domain experts, who are familiar with domain terminologies. Since the scope of these grammars is limited to a particular domain, and normally they have clearly defined semantics, it becomes easier to handle the lexical and syntactical ambiguities.

#### **1.2.2 GF Resource Grammar Library**

The GF resource grammar library (RGL)[Ranta, 2009b] is a set of parallel resource grammars. It is a key component of GF and currently consists of libraries of 26 natural languages. In principle, RGL is similar to the standard software libraries that are provided with many modern programming languages like C, C++, Java, Haskell, etc. The objective of both is the same, and that is to assist the application developers. Consider the following example to see how the availability of RGL can simplify the task of writing application grammars.

Suppose an application developer wants to build the complex noun black car from the adjective black and the common noun car. One possibility for the developer is to write a function that takes an adjective and a common noun (i.e. black and car in this case) as inputs and produces a complex noun (i.e. black car) as output. The function needs to take care of selecting appropriate inflectional forms of the words. As English adjectives do not inflect for number, gender, etc., selecting appropriate forms may appear to be straightforward (i.e. same form of an adjective is attached to a common noun irrespective of number, gender, and case of the common noun). However, the picture becomes more complicated for the languages with rich morphology like Urdu. In Urdu adjectives inflect for number, gender and case [Shafqat et al., 2010]. So, the function should take care of selecting the appropriate form of an adjective agreeing with number, gender, and case of the common noun. Additionally, other grammatical details such as word order should also be in accordance.

An alternative approach is to encapsulate all such linguistic details in a pre-defined function and provide it as a library function. Later, the application grammar developer can use this function with ease. As an example, with the availability of library functions the above task to build the complex noun can easily be achieved by the following single line of the code:

```
For English:
mkCN (mkA "black") (mkN "car")
```

For Urdu: mkCN (mkA "אל") (mkN "אנ")

For English, the API function mkN takes the string argument car and builds the noun car. Similarly, the API function mkA builds an adjective from its string argument black. Finally, mkCN function builds the final adjectival modified complex noun from the adjective black and the noun car. In this approach, the application developer, only, has to learn how to use the API functions (i.e. mkCN, mkN, and mkA), and let these functions deal with the low-level linguistic details. This helps the application developer to concentrate on the problem at hand rather than concentrating on low level linguistic issues.

Historically, GF and its resource library have been used to develop a number of multilingual and/or monolingual application grammars including but not limited to the Phrasebook [Ranta et al., 2012], WebAlt [Caprotti, 2006], GF-Key [Johannisson, 2005]. Even though the idea of providing resource grammars as libraries is new in GF, there exist other resource grammar packages. For example the multilingual resource-grammar package of CLE (Core Language Engine, [Rayner et al., 2000]), Pargram [Butt et al., 2002] and LinGo Matrix [Bender and Flickinger, 2005].

#### 1.2.3 Multilingualism

A distinguishing feature of GF grammars is multilingualism. GF grammars maintain Haskell Curry's distinction between tectogrammatical (abstract) and phenogrammatical (concrete) structures [Curry, 1961]. This makes it possible to have multiple parallel concrete syntaxes for a common abstract syntax, which results in multilingual grammars. The abstract and concrete syntax are two levels of GF grammars explained in the following subsections.

#### Abstract Syntax

An abstract syntax is a logical representation of a grammar. It is common to a set of languages, and is based on the fact that the same categories (e.g. nouns, verbs, adjectives) and the same syntactical rules (e.g. predication, modification) may appear in many languages [Ranta, 2009b]. This commonality is captured in the abstract syntax, which abstracts away from the complexities (i.e. word order, agreement, etc.) involved in language grammars leaving them to the concrete syntax.

#### **Concrete Syntax**

A concrete syntax describes the actual surface form of the common abstract syntax in a particular natural language. It is language dependent, and all the complexities involved in a particular language are handled in this part. This is demonstrated practically in the next section.

#### 1.2.4 A Complete Example

We give a small multilingual grammar for generating remarks like 'tasty food', 'bad service', 'good environment' etc. about a hotel. These kinds of remarks can be found on hotel web-pages and blogs. Even though this example is not grammatically very rich, it is good enough to serve our purposes of showing:

- How the idea of a common abstract syntax and multiple parallel concrete syntaxes works in GF.
- How we can deal with the language specific details in the concrete syntax.
- How the abstract syntax abstracts away from the complexities involved in a language leaving them to the concrete syntax.

Further, it is also important to mention that neither the resource grammars nor the resource grammar library API functions have been used to implement the example grammar. One purpose of building it from scratch is to show how the actual resource grammars have been build.

The grammar has one common abstract syntax and four parallel concrete syntaxs (one for each of English, Urdu, Persian, and Hindi). The abstract syntax is given below:

```
abstract Remarks = {
  cat
    Item, Quality, Remark ;
  fun
    good : Quality ;
    bad : Quality ;
    tasty : Quality ;
    fresh : Quality ;
    food : Item ;
    service : Item ;
```

```
environment : Item ;
  mkRemark : Quality -> Item -> Remark ;
};
```

The abstract syntax contains a list of categories (declared by the keyword cat in the above given GF code) and a list of grammatical functions (declared by the keyword fun). In this example, we have three different categories. We name them Item, Quality and Remark. One can say that Item and Quality are lexical categories, and Remark is a syntactical category (as it is grammatically constructed from other categories). Next, the abstract syntax has a list of grammatical functions (e.g. 'good', 'bad', 'tasty'). These functions either declare the words as constants of particular lexical categories, or define how different syntactical categories can be constructed from the lexical categories (e.g. definition of 'mkRemark' in the given code). Next, we give the concrete syntaxes.

#### English Concrete Syntax

A concrete syntax assigns a linearization type (declared by the keyword lincat in the code given below) to each category and a linearization function (declared by the keyword lin) to each function.

```
concrete RemarksEng of Remarks = {
    lincat
    Quality, Item, Remark = {s : Str } ;
    lin
    good = {s = "good" } ;
    bad = {s = "bad" } ;
    tasty = {s = "tasty" } ;
    fresh = {s = "fresh" } ;
    food = {s = "food" } ;
    service = {s = "service" } ;
    environment = {s = "environment" } ;
    mkRemark quality item = {s = quality.s ++ item.s } ;
};
```

The category linearization rule states that all three categories (i.e. Quality, Item, and Remark) are of the record-type (indicated by curly brackets). This record has one field labeled as 's', which is of the string type. The function linearization rules assign the actual surface form to each function. In the above code, each function of the type Quality or Item simply gets the actual string representation, while Remarks are constructed by concatenating the

corresponding constituent strings (see the mkRemark function in the above code).

#### Urdu Concrete Syntax

Here, the picture becomes a bit more complicated because the category Quality inflects for Gender. So, a simple string type structure is not enough to store all inflectional forms of the category Quality. We need a richer structure – such as a table type structure. Consider the following code to see how this is achieved in GF. Note the IPA (International Phonetics Association) representations of the strings are preceded by '- -', which is used to insert comments in the GF code.

```
concrete RemarksUrd of Remarks = {
flags
 coding = utf8;
Param Gender = Masc | Fem ;
lincat
 Quality = {s : Gender => Str} ;
 Item = {s : Str ; g : Gender} ;
 Remark = \{s : Str \};
lin
 good = { s = table {Masc => " اچها "; -- acc<sup>h</sup>a:
                       Fem => "اچهى" {= - acc<sup>h</sup>i:
 bad = { s = table {Masc => " برا ; -- bura:
 Fem => "بری" }}; -- buri:
tasty = { s = table {Masc=> "مزیدار"; -- maze:da:r
                           Fem => "مزيدار" -- maze:da:r
 fresh = { s = table {Masc => "تاز~" ; -- ta:za:
                       Fem => "تاز~" }}; -- ta:za:
 food = { s = "\lambda_{a}: g = Masc } ; -- k<sup>h</sup>a:na:
 service = { s = "سروس" ; g = Fem } ; -- sarvis
 environment = {s = "ماحول"; g = Masc }; -- maho:1
 mkRemark quality item = {s = quality.s ! item.g ++ item.s } ;
       };
```

In the lincat rule for Quality, s is an object of a table-type structure declared as: {s : Gender => Str}. It is read as: "a table from Gender to String", where Gender is a parameter defined as follows:

```
param Gender = Masc | Fem ;
```

This structure shows how we formalize inflection tables in GF, which are then used to store different inflectional forms. For example, now we are able to store both masculine and feminine forms of the Quality good. The following line from the above given code does this task.

good = { s = table {Masc => "اچها" ; -- acc<sup>h</sup>a: Fem => "اچهی" }} ; -- acc<sup>h</sup>i:

Next, the Item category has an inherent gender property. So, the lincat rule of the Item is the following:

lincat Item = {s : Str ; g : Gender} ;

This record has two fields. **s** is a simple string to store the actual string representation of the Item, while **g** is of the type Gender and stores the inherent gender information of the Item. This information is used to select the appropriate inflectional form of Quality from its inflection table, which is in agreement with the gender of an Item. This is done in the mkRemark function i.e.:

```
mkRemark quality item =
{s = quality.s ! item.g ++ item.s };
```

Note, how the gender of the item (i.e. item.g) is used to select an appropriate form of the quality using the selection operator (!). This will ensure the formation of grammatically correct remarks in Urdu. Consider the following example:

اچها کهانا acc<sup>h</sup>a:\_good k<sup>h</sup>a:na:\_food, good food اچهی سروس acc<sup>h</sup>i:\_good sarvis\_service, good service

It is notable that different inflectional forms of the quality good are used with the item food (which is inherently masculine) and the item service (which is inherently feminine). This shows how one can deal with the languagespecific agreement features in the concrete syntax. (see Table 1.1 for more examples)

#### Persian Concrete Syntax

In this concrete syntax, we show how to take care of the word order differences.

```
concrete RemarksPes of Remarks = {
lincat
Quality, Item, Remark = {s : Str } ;
lin
bad = {s = "بد "} ; -- bad
tasty = {s = "خوشمز~"} ; -- xošmaza:
fresh = {s = "تاز~"} ; -- ta:za:
food = {s = "اتاز~"} ; -- Gaza:
service = {s = "سروس" } ; -- sarvis
environment = {s = "محيط" = {s = item.s ++ quality.s };
};
```

In Persian, the word order is different from Urdu. In Urdu the quality preceded the item (i.e. an adjective preceded a noun), while in Persian it is the other way around. This can be observed in the following linearization rule:

```
lin mkRemark quality item = {s = item.s ++ quality.s } ;
```

This ensures the correct word order in Persian (see Table 1.1 for examples).

#### Hindi Concrete Syntax

Finally, we consider the concrete syntax of Hindi. In Hindi the inflection and the word order are very similar to Urdu (at least for this example). The only difference between Urdu and Hindi concrete syntax is the script. Urdu uses Perso-Arabic script while Hindi uses Devanagari script as shown below:

```
fresh = {s = table {Masc=>"ताज़ा" ; -- ta:za:
Fem => "ताज़ी"}}; -- ta:za:
food = {s = "खाना" ; g = Masc } ; -- k<sup>h</sup>a:na:
service = {s = "सेवा" ; g = Fem } ; -- seva:
environment = {s = "पर्यावरण" ; g = Masc } ; -- parya:varaṇ
mkRemark quality item =
{s = quality.s ! item.g ++ item.s};
};
```

Abstract	English	Hindi	Persian	Urdu
mkRemark fresh food	fresh food	ताज़ा खाना	غذا تازہ	تازہ کھانا
mkRemark bad environment	bad environment	बुरा पर्यावरण	محيط بد	برا ماحول
mkRemark bad service	bad service	बुरी सेवा	سىروس بد	برى سروس
mkRemark tasty food	tasty food	स्वादिष्ट खाना	غذا خوشمزہ	مزيدار كهانا

 Table 1.1: Multilingual Example Remarks

## 1.3 Indo-Iranian Languages and their Computational Resources

There exist more than 7000 living natural languages around the world (Ethnologue), which have been genetically classified into 136 different families. Indo-European is one of the top 6 language families with 436 living languages, and around 2.9 billion speakers. This family of languages is further divided into 10 major branches and the Indo-Iranian is the largest branch with 310 languages. Geographically, this branch covers languages spoken in Eastern Europe, Southwest Asia, Central Asia, and South Asia, and has more than one billion native speakers in total. Major languages in this branch are: Hindustani (Hindi and Urdu) – 240 million native speakers, Bengali – 205 million native speakers, Punjabi – 100 million native speakers, and Persian – 60 million native speakers (the numbers are taken from the Wikipedia). There have been a number of individual and combined attempts to build computational resources for these languages. The major work includes:

1. The PAN Localization<sup>1</sup> Project: a combined project of International Development Research Center (IDRC), Canada and the Center for Research in Urdu Language Processing (CRULP), Pakistan. It involves ten Asian countries including Afghanistan, Bangladesh, Bhutan,

<sup>&</sup>lt;sup>1</sup>http://www.panl10n.net/

Cambodia, China, Laos, Mongolia, Nepal, Pakistan, and Sri Lanka. Many linguistic resources including fonts, parallel-corpus, keyboard layouts, dictionaries have been developed and released by different partners of this project.

- 2. The Indo-WordNet<sup>2</sup> Project: a project to build a linked WordNet of Indian languages. It started with the Hindi WordNet project, which is based on the ideas from the Princeton WordNet [Miller, 1995], and now has grown to 19 languages with varying size and coverage.
- 3. The Hindi/Urdu Treebank<sup>3</sup> Project: This project has been under construction since 2008. The objective is to build a syntactically, and semantically annotated tree-bank of Hindi/Urdu covering around 400,000 words. Historically, tree-banks (e.g. Penn Treebank<sup>4</sup>) have proved to be very useful linguistic resources that can be used for a number of NLP related tasks including training and testing of parsers.
- 4. **ParGram Urdu Project**<sup>5</sup>: an on-going project for building a comprehensive Urdu and Hindi grammar using the Lexical Functional Grammar (LFG) framework. It is part of the ParGram<sup>6</sup> project, which aims to build parallel grammars for a number of natural languages including Urdu. However, Urdu is the least implemented language.
- 5. Being a liturgical (i.e. holy in the religious context) and the oldest language in the region, Sanskrit holds a prominent position in the Indo-Iranian branch, and has influenced strongly the other languages (e.g. Hindi) which evolved around it. Due to a number of reasons, including the complex grammatical structure, it has been of particular interest for both linguistics and computational linguistics community over the years. [Monier-Williams, 1846, Kale, 1894] describes different aspects of the Sanskrit grammar with Pāṇini (4<sup>th</sup> c BC) being the pioneer one. A toolkit for morphological and phonological processing of Sanskrit was reported in [Huet, 2005]. Many other computational resources including tagger, morphological analyzer, reader and parser for Sanskrit can be found on the Sanskrit Heritage website<sup>7</sup>.

<sup>&</sup>lt;sup>2</sup>http://www.cfilt.iitb.ac.in/indowordnet/

<sup>&</sup>lt;sup>3</sup>http://verbs.colorado.edu/hindiurdu/index.html

<sup>&</sup>lt;sup>4</sup>http://www.cis.upenn.edu/~treebank/

 $<sup>^{5}</sup> http://ling.uni-konstanz.de/pages/home/pargram\_urdu/$ 

<sup>&</sup>lt;sup>6</sup>http://pargram.b.uib.no/

<sup>&</sup>lt;sup>7</sup>http://sanskrit.inria.fr/index.fr.html

6. A computational grammar for Urdu was reported in [Rizvi, 2007]. This work gives a very detailed analysis of Urdu morphology and syntax. It also describes how to implement the Urdu grammar using the Lexical Functional Grammar (LFG) and the Head-driven Phrase Structure Grammar (HPSG) frameworks.

## **1.4 Major Motivations**

The following are four major motivations behind this study:

- 1. The GF resource grammar library has support of an increasing number of languages. So far most of these languages belong to the Germanic, Romance, or Slavic branches of the Indo-European family of languages. As mentioned previously, out of the 436 Indo-European languages, 310 languages are Indo-Iranian, which means 70% of the languages in this family belong to the Indo-Iranian branch. Unfortunately, there has not been enough effort in the past to develop computational resources for these languages. One example is the Punjabi language. With around 100 million native speakers, it is the 12th most widely spoken language in the world. When it comes to the computational resources, it is hard to find any grammatical resources for this language. So, the main motivation behind this work is to develop computational resources (grammars and lexicons) of these resource-poor languages (Chapter 2-5).
- 2. Indo-Iranian languages have some distinctive features like the partial *ergative* behavior of verbs and the  $Ezafe^8$  construction. Another motivation behind this work is to explore this dimension, and demonstrate how one can implement such features in GF (Chapter 2 and 4).
- 3. There are many learned and differing views on whether Hindi and Urdu are one or two languages, but nothing has been proved computationally. Joshi in a news article [Joshi, 2012] supports the slogan 'one language, two scripts', while [Flagship, 2012, Schmidt, 2004, Naim, 1999] give arguments to prove them different at different levels. In this study, we find computational evidence of the similarities/differences between Hindi/Urdu (Chapter 6).
- 4. Historically, GF and its resource grammar library have been used to develop a number of domain-specific NLP applications, but their use

 $<sup>^{8}</sup>Ezafe$  is a special grammatical feature of Persian, which is used to link words in phrases [Samvelian, 2007]. It is inherited from Arabic and is commonly used to express noun-adjective linking.

at a wider level is largely unexplored. Recently, there have been some attempts to scale up GF and its resource grammars for open-domain tasks, such as arbitrary text translation. These include the extension of the GF parser with statistical ranking for syntactic disambiguation, and support for robustness [Angelov, 2011]. In this thesis, we take these attempts further by developing wide-coverage lexicons (Chapter 7), and experimenting for a wide-coverage text translator (Chapter 8).

## 1.5 Main Contributions and the Organization of the Thesis

#### **1.5.1** Grammatical Resources

We started developing an Urdu resource grammar with the major objective to contribute something substantial for the Indo-Iranian languages to the GF resource grammar library. After nine months of work and with approximately 2500 lines of the code, the first version of the Urdu resource grammar was released in the early 2010. The implementation details are given in Chapter 2, which is based on the following workshop paper:

**Shafqat M. Virk**, M. Humayoun, A. Ranta. "An Open Source Urdu Resource Grammar". Proceedings of the 8th Workshop on Asian Language Resources. In conjunction with COLING 2010.

In this work, I am the major contributor in the development of both morphology and syntax. However, as mentioned in the paper the rules of Urdu morphology are borrowed from a previous work [Humayoun, 2006] on Urdu morphology development.

Hindi is closely related to Urdu, but being able to find contradictory views from the literature on whether Hindi and Urdu are one or two languages, the picture remains mostly unclear. This raised the following research questions:

Is it possible to computationally prove whether Hindi and Urdu are one or two languages? If the languages are different, how much do they differ and at what levels? Can this be measured quantitatively?

To find answers to these research questions, we took the Urdu resource grammar and mechanically developed a Hindi resource grammar using *functors*. Being able to share 94% of the code at the syntax level favors the view that Hindi and Urdu are very similar, but this is true mostly at the syntax level, because at the lexical level, our evaluation results show that Hindi and Urdu differed in 18% of the basic vocabulary, in 31% of touristic phrases, and in 92% of mathematical terms. The implementation and further experimental details are given in chapter 6 and *Appendix A*. Chapter 6 is based on the following workshop paper:

K.V.S. Prasad and **Shafqat Mumtaz Virk**. "Computational evidence that Hindi and Urdu share a grammar but not the lexicon". In The 3rd Workshop on South and Southeast Asian NLP, COLING 2012.

My main contribution in this work is in the development of the Hindi resource grammar (Prasad helped for linguistic details and Devanagari script) and in adding support for Hindi and Urdu in the Phrasebook and the MGL application grammars. In the writing process, I mainly contributed in Sections 6.2, 6.3 and 6.5.

The lessons we learned from the development of the Urdu and Hindi resource grammar were used to build the Punjabi and the Persian resource grammars. The implementation details are given in chapter 3 and 4 respectively, which are based on the following two conferences papers:

Shafqat Mumtaz Virk and Elnaz Abolahrar. "An Open Source Persian Computational Grammar". Proceedings of the Eight International Conference on Language Resources and Evaluation (LREC'12), Istanbul, Turkey, May 2012. European Language Resources Association (ELRA).

In this work my major contribution is in the development of the syntax part. Elnaz is a native Persian speaker, she contributed mostly in the development of the morphology part, and during the testing and the verification processes.

Shafqat M. Virk, M. Humayoun, A. Ranta. "An Open Source Punjabi Resource Grammar". Proceedings of Recent Advances in Natural Language Processing (RANLP), pages 70-76, Hissar, Bulgaria, 12-14 September 2011.

In this work my major contribution is in the development of the syntax part. As it is mentioned in the paper that a Punjabi morphology was developed independently, after a few required adjustments, we have reused the same morphological paradigms in the development of this resource grammar.

Nepali and Sindhi resource grammars were developed as master thesis projects together with Dinesh Simkhada and Jherna Devi Oad respectively. We don't give any implementation details in this thesis, assuming that they can be found in the corresponding thesis reports [Simkhada, 2012] and [Devi, 2012]. However, we include the corresponding language examples and their morphological paradigm documentation in *Appendix B*.

### 1.5.2 Lexical Resources

Historically, a widely explored and appreciated area of application of the GF resource grammars has been the controlled language implementations. One needs to have comprehensive lexical resources to investigate the possibility of using these resource grammars at wider levels such as open-domain machine translation. In this study, we report the development of comprehensive mono-lingual and multi-lingual GF lexicons from existing lexical resources such as dictionaries and WordNets. Details are given in Chapter 6.

### 1.5.3 Applications

At the end, to show the usefulness of these grammatical and lexical resources, we have added support for Urdu and Hindi in a number of controlled languages: the Phrasebook [Ranta et al., 2012], the Mathematical Grammar Library (MGL) [Caprotti and Saludes, 2012], and the Attempto Controlled English (ACE) grammar in GF [Kaljurand and Kuhn, 2013],. Furthermore, we report our experimenting for a grammar based machine translation system using GF resource grammars and wide-coverage lexicons. Details are given in Chapter 7 and 8.

## Part II

## Grammatical and Lexical Resources

## Chapter 2

## An Open Source Urdu Resource Grammar

This chapter is based on a workshop paper, and describes the development of an Urdu Resource Grammar. It explores different lexical and grammatical aspect of Urdu, and elucidate how to implement them in GF. It also gives an example to show how the grammar works at different levels: morphology and syntax.

The layout has been changed and the document has been technically improved.

Abstract: In this paper, we report a computational grammar of Urdu developed in the Grammatical Framework (GF). GF is a programming language for developing multilingual natural language processing applications. GF provides a library of resource grammars, which currently supports 16 languages. These grammars follow an Interlingua approach and consist of morphology and syntax modules that cover a wide range of features of a language. We explore different syntactic features of Urdu, and show how to fit them into the multilingual framework of GF. We also discuss how we cover some of the distinguishing features of Urdu such as *ergativity* in verb agreement. The main purpose of the GF resource grammar library is to provide an easy way to write natural language processing applications without knowing the details of syntax and morphology. To demonstrate this, we use the Urdu resource grammar to add support for Urdu in an already existing GF application grammar.

### 2.1 Introduction

Urdu is an Indo-European language within the Indo-Aryan family, and is widely spoken in South Asia. It is the national language of Pakistan and is one of the official languages of India. It is written in a modified Perso-Arabic script from right-to-left. As regards vocabulary, it has a strong influence of Arabic and Persian along with some borrowings from Turkish and English. Urdu is an SOV language having fairly free word order. It is closely related to Hindi as both originated from a dialect of Delhi region called khari boli [Masica, 1991].

We develop a grammar for Urdu, which addresses problems related to automated text translation using an Interlingua approach. It provides a way to precisely translate text, which is described in Section 2.2. Next, we describe different levels of grammar development including morphology (Section 2.3) and syntax (Section 2.4). In Section 2.6, we briefly describe an application grammar which shows how a semantics-driven translation system can be built using these components.

## 2.2 Grammatical Framework

Grammatical Framework (GF) [Ranta, 2004] can be defined in different ways; one way to put it is that it is a tool for working with grammars. Another way is that it is a programming language for writing grammars, which is based on a mathematical theory about languages and grammars. Many multilingual dialog and text generation applications have been built using GF and its resource grammar library (see GF homepage<sup>1</sup> for more details).

GF grammars have two levels: *abstract syntax* and *concrete syntax*. The abstract syntax is language independent, and is common to a set of languages in the GF resource grammar library. It is based on common syntactic or semantic constructions, which work for all the involved languages on an appropriate level of abstraction. The concrete syntax, on the other hand, is language dependent and defines a mapping from abstract to actual textual representation in a specific language. GF uses the term 'category' to model different parts of speech (e.g. verbs, nouns, adjectives, etc.). An abstract syntax defines a set of categories, as well as a set of tree building functions. A concrete syntax contains rules telling how these trees are linearized. Separating the tree building rules (abstract syntax) from the linearization rules (concrete syntax) makes it possible to have multiple concrete syntaxes for one abstract. This makes it possible to parse text in one language and translate it to multiple other languages.

Grammars in GF can be roughly classified into two kinds: resource grammars and application grammars. Resource grammars are general-purpose grammars [Ranta, 2009b] that try to cover the general aspects of a language linguistically, and whose abstract syntax encodes syntactic structures. Application grammars, on the other hand, encode semantic structures, but in order to be accurate they are typically limited to specific domains. They are not written from scratch for each domain, but may use resource grammars as libraries [Ranta, 2009a]. Previously GF has resource grammars for 15 languages: English, Italian, Spanish, French, Catalan, Swedish, Norwegian, Danish, Finish, Russian, Bulgarian, German, Polish, Romanian, and Dutch. Most of these languages are European languages. We have developed resource grammar for Urdu making it the 16th in total and the first South Asian language. Resource grammars for several other languages (e.g. Arabic, Turkish, Persian, Maltese, and Swahili) are under construction.

## 2.3 Morphology

In every GF resource grammar, a test lexicon of 450 words is provided. The full-form inflection tables are built through special functions called lexical paradigms. The rules for defining Urdu morphology are borrowed from [Humayoun, 2006], which describes the development of Urdu morphology using the Functional Morphology toolkit [Forsberg and Ranta, 2004]. Although it is possible to automatically generate equivalent GF code from it,

<sup>&</sup>lt;sup>1</sup>www.grammaticalframework.org

we write the rules of morphology from scratch in GF. The purpose is to get better abstractions than are possible in the generated code. Furthermore, we extend this work by including compound words. However, the details of morphology are beyond the scope of this paper, and its focus is on syntax.

## 2.4 Syntax

While morphology deals with formation and inflection of individual words, syntax tells how these words (parts of speech) are grouped together to build well-formed phrases. In this section, we discuss how this works in Urdu and describe how it is implemented in GF.

#### 2.4.1 Noun Phrases

When nouns are to be used in sentences as part of speech, there are several linguistic details that need to be considered. For example, other words can modify a noun, and nouns may have features such as gender, number, etc. When all such required details are grouped together with a noun, the resulting structure is known as a noun phrase (NP). According to [Butt, 1993], the basic structure of Urdu noun phrase is (M) H (M), where M is a modifier and H is head of a NP. The head word is compulsory, but modifiers may or may not be present. In Urdu modifiers are of two types: pre-modifiers and postmodifiers. The pre-modifiers come before a head noun, for instance, in the adjectival modification (كالى بلى , ka:li: billi:, "black cat") the adjective black is a pre-modifier. The post-modifiers come after a head noun, for instance, in the quantification (تم سبب), tum sab, "you all") the quantifier all is used as a post modifier. In our implementation we represent a NP as follows:

lincat NP : Type = {s : NPCase => Str ; a : Agr} ;

```
where
```

param Number = Sg | Pl ;

The curly braces indicates that a NP is a record with two fields: 's' and 'a'. 's' is an inflection table and stores different forms of a noun phrase. The Urdu NP has a system of syntactic cases, which is partly different from the morphological cases of the category noun (N). According to [Butt et al., 2002], the case markers that follow nouns in the form of post-positions cannot be handled at the lexical level through morphological suffixes, and are thus handled at the syntactic level. We create different forms of a noun phrase to handle different case markers. Following is a short description of different cases of a NP:

- NPC Case: this is used to retain the lexical cases of a noun
- NPErg: Ergative case with the case marker 'ne, 'in-, 'i--,'
- NPAbl: Ablative case with the case marker 'se, سبے '
- NPIns: Instrumental case with the case marker 'se, سبے
- NPLoc1: Locative case with the case marker 'me, میں
- NPLoc2: Locative case with the case marker 'par, پر
- NPDat: Dative case with case the marker 'ko, کو
- NPAcc: Accusative case with the case marker 'ko, کو

The second filed is a:Agr, which is the agreement feature of a noun phrase. This feature is used for selecting an appropriate form of other categories that agree with nouns. A noun is converted to an intermediate category (i.e. complex noun CN; also known as N-Bar), which is then converted to a NP category. A CN deals with nouns and their modifiers. As an example consider the following adjectival modification:

```
fun AdjCN : AP -> CN -> CN ;
lin AdjCN ap cn = {
    s = \\n,c =>
        ap.s ! n ! cn.g ! c ! Posit ++ cn.s ! n ! c ;
    g = cn.g
    };
```

The linearization of AdjCN gives us complex nouns such as (ٹھنڈا پانی , ṭʰaṇḍa: pa:ni:, "cold water"), where a CN (پانی , pa:ni:, "water") is modified by an

AP (المعنز, thaṇḍa:, "cold"). Since Urdu adjectives also inflect for number, gender, case and degree, we need to concatenate an appropriate form of an adjective that agrees with the common noun. This is ensured by selecting the appropriate form of an adjective and a common noun from their inflection tables, using the selection operator (!). Since a CN does not inflect in degree but the adjective does, we fix the degree to be positive (Posit) in this construction. Other modifiers include possibly adverbs, relative clauses, and appositional attributes.

A CN can be converted to a NP using different functions. The following are some of the functions that can be used for the construction of a NP.

```
fun DetCN : Det -> CN -> NP (e.g. the boy)
fun UsePN : PN -> NP (e.g. John)
fun UsePron : Pron -> NP (e.g. he)
fun MassNP : CN -> NP (e.g. milk)
```

Different ways of building a NP, which are common in different languages, are defined in the abstract syntax of a resource grammar, but the linearization of these functions is language dependent and is therefore defined in the concrete syntax.

#### 2.4.2 Verb Phrases

A verb phrase is a single or a group of words that acts as a predicate. In our construction an Urdu verb phrase has the following structure:

```
lincat VP = {
    s : VPHForm => {fin, inf: Str} ;
    obj : {s : Str ; a : Agr} ;
    vType : VType ;
    comp : Agr => Str;
    embComp : Str ;
    ad : Str } ;
where
param VPHForm =
    VPTense VPPTense Agr
    |VPReq HLevel
    |VPStem
and
```

param VPPTense = VPPres |VPPast |VPFutr;

param HLevel = Tu |Tum |Ap |Neutr param Agr = Ag Gender Number UPerson

In GF representation a VP is a record with different fields. A brief description of these fields follows:

• The most important field is s, which is an inflectional table and stores different forms of a verb. It is defined as s : VPHForm => {fin, inf: Str}; and is interpreted as an inflection table from VPHForm to a tuple of two strings (i.e. {fin,inf:Str}). The parameter VPHForm has the following three constructors:

> VPTense VPPTense Agr |VPReq HLevel |VPStem

The constructor VPTense is used to store different forms of a verb required to implement the Urdu tense system. At VP level, we define Urdu tenses by using a simplified tense system. It has only three tenses, labeled as VPPres, VPPast, VPFutr and defined by the parameter VPPTense. For every possible combination of the values of VPPTense (i.e. VPPres, VPPast, VPFutr) and Agr (i.e. Gender, Number, UPerson) a tuple of two string values (i.e. {fin, inf : Str}) is created. fin stores the copula (auxiliary verb), and inf stores the corresponding form of a verb.

The resource grammar has a common API, which has a much-simplified tense system close to that of the Germanic languages. It is divided into tense and anteriority. There are only four tenses named as present, past, future and conditional, and two possibilities of anteriority (Simul and Anter). This means that it allows 8 combinations. This abstract tense system does not cover all the tenses of Urdu, which is structured around tense, aspect, and mood. We have covered the rest of the Urdu tenses at the clause level. Even though these tenses are not accessible by the common API, they can be used in language specific modules.

The constructor VPReq is used to store request forms of a verb. There are four levels of requests in Urdu. Three of them correspond to ( تو tu:, مت tum, and آب honor levels and the fourth is neutral with respect to honorific level. Finally, the constructor VPStem stores the root form of a verb.

The forms constructed at the VP level are used to cover the Urdu tense system at the clause level. In our implementation, handling tenses at the clause level rather than at the verb phrase level simplified the VP structure and resulted in a more efficient grammar.

- obj is used to store the object of a verb together with its agreement information.
- vType field is used to store information about the type of a verb. In Urdu a verb can be transitive, intransitive or di-transitive [Schmidt, 1999]. This information is important, when dealing with ergativity in verb agreement.
- comp and embComp are used to store complement of a verb. In Urdu the complement of a verb precedes the actual verb. For example, in the sentence (مردورْنا چابتی ہے), vo: do:rna: ca:hti: hæ, "she wants to run"), the verb (دورْنا چابتی , do:rna:, "run") is complement of the verb (دورْنا , ca:hna:, "want"). However, in cases where a sentence or a question sentence is the complement of a verb, the complement comes at the very end of a clause. An example is the sentence (مردورْتی), vo: kehta: hæ ke vo: do:rti: hæ, "he says that she runs"). We have two different fields labled compl and embCompl in the VP structure to deal with these situations.
- ad is used to store an adverb. It is a simple string that can be attached to a verb to build a modified verb.

A distinguishing feature of Urdu verb agreement is **ergativity**. Urdu is one of those languages that show split ergativity. The final verb agreement is with direct subject except in the transitive perfective aspect. In that case the verb agreement is with the direct object and the subject takes the ergative case.

In Urdu, verb shows ergative behavior in the case of the simple past tense, but in the case of other perfective aspects (e.g. immediate past, remote past etc.) there are two different approaches. In the first approach the auxiliary verb (cuka:  $(\underline{\varsigma})$ ) is used to make clauses. If (cuka:  $(\underline{\varsigma})$ ) is used, the verb does not show ergative behavior and the final verb agreement is with direct subjective. Consider the following example:

لڑکا کتاب خرید چکا ہے laṛka:\_Direct kita:b\_Direct xari:d\_Root cuka:\_auxVerb hæ\_copula The boy has bought a book

The second way to make the clause is.

لڑکے نے کتاب خریدی ہے larke: ne\_Erg kita:b\_Direct\_Fem xari:di:\_Direct\_Fem hæ\_copula The boy has bought a book In the first approach the subject  $(t \geq 1, t \geq 1,$ 

In the concrete syntax we ensure the ergative behavior with the following code:

As shown above, in the case of simple past tense if the verb is transitive then the ergative case of a noun is used and agreement is with the direct object. In all other cases, the direct case of a noun is used and the agreement is with the subject.

Next, we describe how a VP is constructed at the syntax level. There are different ways, the simplest is:

fun UseV : V -> VP ;

Where V is a morphological category and VP is a syntactic category. There are other ways to make a VP from other categories. For example:

fun AdvVP : VP -> Adv -> VP ;

An adverb can be attached to a VP to make an adverbial modified VP. For example (يہاں سونا, yahã so:na:, "sleep here" )

#### 2.4.3 Adjective Phrases

At the syntax level, the morphological adjective (i.e. A) is converted to a much richer category: adjectival phrase AP. The simplest function for this conversion is:

fun PositA : A -> AP ;

Its linearization is very simple, because the linearization type of the category AP is similar to the linearization type of A.

lin PositA a = a ;

There are other ways of making an AP for example:

#### fun ComparA : A -> NP -> AP ;

When a comparative AP is created from an adjective and a NP, constant "سيے", se" is used between oblique form of a noun and an adjective. For example linearization of the above function follows:

```
lin ComparA a np = {
    s = \\n,g,c,d => np.s ! NPC Obl ++ "سبے"
    ++ a.s ! n ! g ! c ! d ;
    };
```

#### 2.4.4 Clauses

A clause is a syntactic category that has a variable tense, polarity and order. Predication of a NP and a VP gives the simplest clause.

fun PredVP : NP -> VP -> Cl ;

Where a clause is of the following type.

```
lincat Clause = {s : VPHTense => Polarity => Order => Str};
```

The parameter VPHTense has different values corresponding to different tenses in Urdu. The values of this parameter are given below:

As mentioned previously, the current abstract level of the common API does not cover all tenses of Urdu, we cover them at the clause level and they can be accessed through a language specific module.

The parameter **Polarity** is used to make positive and negative sentences and the parameter **Order** is used to make simple and interrogative sentences. These parameters are declared as given below.

param Polarity = Pos | Neg
param Order = ODir | OQuest

**PredVP** function will create clauses with variable tense, polarity and order, which are fixed at the sentence level by different functions, one is:

fun UseCl : Temp -> Pol -> Cl -> S ;

Here, Temp is a syntactic category, which is in the form of a record having fields for Tense and Anteriority. Tense in the Temp category refers to abstract level Tense and we just map it to Urdu tenses by selecting the appropriate clause. This will create simple declarative sentence, other forms of sentences (e.g. question sentences) are handled in the corresponding category modules.

#### 2.4.5 Question Clauses and Question Sentences

The resource grammar common API provides different ways to create question clauses. The simplest way is to create it from a simple clause.

fun QuestCl : Cl -> QCl ;

In Urdu simple interrogative sentences are created by just adding ( $\geq$ , kya:, "what") at the start of a direct clause that already has been created at the clause level. Hence, the linearization of above function simply selects the appropriate form of a clause and adds  $\geq$ , kya:, "what" at the start. This clause still has variable tense and polarity, which is fixed at the sentence level through different functions, one is:

fun UseQC1 : Temp -> Pol -> QC1 -> QS ;

Other forms of question clauses include clauses made with interrogative pronouns IP, interrogative adverbs IAdv, and interrogative determiners IDet. They are constructed through different functions. A couple of them are given below:

fun QuestVP : IP -> VP -> QCl (e.g. who walks?)
fun QuestIAdv : IAdv -> Cl -> QCl (e.g. why does he walk?)

IP, IAdv, IDet are built at morphological level and can also be created with the following functions.

fun AdvIP : IP -> Adv -> IP
fun IdetQuant : IQuant -> Num -> IDet ;
fun PrepIP : Prep -> IP -> IAdv ;

# 2.5 An Example

Consider the translation of the sentence "he drinks hot milk" from English to Urdu to see how our proposed system works at different levels. Figure 2.1 shows an automatically generated parse tree for this sentence. As a

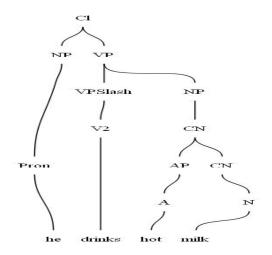


Figure 2.1: Parse Tree

resource grammar developer our goal is to provide correct concrete level linearization of this tree for Urdu. The nodes in this tree represent different categories and its branching shows how a particular category is built from other categories and/or leaves (words from the lexicon). In GF notation these are the syntactic rules, which are declared at the abstract level.

First, consider the construction of the noun phrase 'hot milk' from the lexical units 'hot' and 'milk'. At the morphological level, these lexical units are declared as constants of the lexical category A (i.e. adjective) and N (i.e. noun) respectively. The following lexical insertion rules covert these lexical constants to the syntactical categories: AP (i.e. adjective phrase) and CN (i.e. common noun).

fun UseA : A  $\rightarrow$  AP ; fun UseN : N  $\rightarrow$  CN ;

The resulting AP (i.e. 'hot') and CN (i.e. 'milk') are passed as inputs to the following function that produces the modified complex noun 'hot milk' as output.

fun AdjCN : AP -> CN -> CN ;

Finally this complex noun is converted to the syntactic category NP through the following function:

fun MassNP : CN -> NP ;

A correct implementation of these rule in Urdu concrete syntax ensures the correct formation of the noun phrase (کرم دوده), garam du:d<sup>h</sup>, "hot milk") from

the noun (دوده, du:d<sup>h</sup>, "milk") and the adjective (گرم, garam, "hot").

Similarly, other constituents of the example sentence are constructed individually, and finally the clause (وم گرم دوده پیتا ہے, vo: garam du:d<sup>h</sup> pi:ta: hæ, "he drinks hot milk") is built from the NP (م, vo:, "he") and the VP (گرم), garam du:d<sup>h</sup> pi:ta: hæ, "drinks hot milk")

The morphology makes sure that correct forms of words are built during the lexicon development, while language dependent concrete syntax assures that correct forms of words are selected from lexicon and the word order is according to the rules of that specific language.

# 2.6 An application: Attempto

An experiment of implementing controlled languages in GF is reported in [Ranta and Angelov, 2010]. In this experiment, a grammar for Attempto Controlled English [Attempto, 2008] was implemented using the GF resource library, and then was ported to six languages (English, Finnish, French, German, Italian, and Swedish). To demonstrate the usefulness of our grammar and to check its correctness, we have added Urdu to this set. Now, we can translate Attempto documents between all of these seven languages. The implementation followed the general recipe for how new languages can be added [Angelov and Ranta, 2009] and created no surprises. The details of this implementation are beyond the scope of this paper.

# 2.7 Related Work

A suite of Urdu resources was reported in [Humayoun, 2006] including a fairly complete open-source Urdu morphology and a small fragment of syntax in GF. In this sense, it is a predecessor of the Urdu resource grammar implemented in a different but related formalism. Like the GF resource library, the ParGram project [Butt and King, 2007] aims at building a set of parallel grammars including Urdu. The grammars in ParGram are connected to each other by transfer functions, rather than a common representation. Further, the Urdu grammar is still the least implemented grammar at the moment.

Other than ParGram, most other work is based on LFG and translation is unidirectional i.e. from English to Urdu only. For instance, the English to Urdu MT System is developed under the Urdu Localization Project [Hussain, 2004, Sarfraz and Naseem, 2007, Khalid et al., 2009]. Zafar and Masood [Zafar and Masood, 2009] reports another English-Urdu MT system developed with the example based approach. [Sinha and Mahesh, 2009] presents a strategy for deriving Urdu sentences from English-Hindi MT system, which seems to be a partial solution to the problem.

# 2.8 Future Work

The common resource grammar API does not cover all the aspects of Urdu language, and non-generalizable language-specific features are supposed to be handled in language-specific modules. In our current implementation of Urdu resource grammar we have not covered those features. For example in Urdu it is possible to build a VP from only VPSlash the (VPSlash category represents object missing VP) e.g. ( $\geq$   $\lambda$  =  $\lambda$  =

Another direction for future work could be to include the causative forms of a verb, which are not included in the current implementation due to the efficiency issues.

# 2.9 Conclusion

The resource grammar we developed consists of 44 categories and 190 functions, which cover a fair enough part of the language and are enough for building domain specific application grammars. Since a common API for multiple languages is provided, this grammar is useful in applications where we need to parse and translate the text from one to many other languages.

However, our approach of common abstract syntax has its limitations and does not cover all aspects of Urdu language. This is one reason why it is not possible to use our grammar for arbitrary text parsing and generation.

# Chapter 3

# An Open Source Punjabi Resource Grammar

The development of the Punjabi resource grammar is described in this chapter, which is based on a conference paper.

The layout has been changed and the document has been technically improved.

**Abstract:** We describe an open source computational grammar for Punjabi; a resource-poor language. The grammar is developed in GF (Grammatical framework), which is a tool for multilingual grammar formalism. First, we explore different syntactic features of Punjabi and then we implement them in accordance with GF grammar requirements to make Punjabi the 17th language in the GF resource grammar library.

### **3.1** Introduction

Grammatical Framework [Ranta, 2004] is a special-purpose programming language for multilingual grammar applications. It can be used to write multilingual resource or application grammars (two types of grammars in GF). Multilingualism of the GF grammars is based on the principle that the same grammatical categories (e.g. noun phrases, verb phrases) and the same syntax rules (e.g. predication, modification) can appear in different languages [Ranta, 2009b]. A collection of all such categories and rules, which are independent of any language, makes the abstract syntax of GF resource grammars (every GF grammar has two levels: abstract and concrete). More precisely, the abstract syntax defines semantic conditions to form abstract syntax trees. For example the rule that a common noun can be modified by an adjective is independent of any language and hence is defined in the abstract syntax e.g.:

fun AdjCN : AP  $\rightarrow$ CN  $\rightarrow$ CN -- very big blue house

However, the way this rule is implemented may vary from one language to another; as each language may have different word order and/or agreement rules. For this purpose, we have the concrete syntax, which is a set of linguistic objects (strings, inflection tables, records) providing rendering and parsing. We may have multiple parallel concrete syntaxes of one abstract syntax, which makes the GF grammars multilingual. Also, as each concrete syntax is independent from others, it becomes possible to model the rules accordingly (i.e. word order, word forms and agreement features are chosen according to language requirements).

Current state-of-the-art machine translation systems such as Systran, Google Translate, etc. provide huge coverage but sacrifice precision and accuracy of translations. On the contrary, domain-specific or controlled multilingual grammar based translation systems can provide a higher translation quality, at the expense of limited coverage. In GF, such controlled grammars are called application grammars. Writing application grammars from scratch can be very expensive in terms of time, effort, expertise, and money. GF provides a library called the GF resource library that can ease this task. It is a collection of linguistic oriented but general-purpose resource grammars, which try to cover the general aspects of different languages [Ranta, 2009b]. Instead of writing application grammars from scratch for different domains, one may use resource grammars as libraries [Ranta, 2009a]. This method enables him to create the application grammar much faster with a very limited linguistic knowledge. The number of languages covered by GF resource library is growing (17 including Punjabi). Previously, GF and/or its libraries have been used to develop a number of multilingual as well as monolingual domain-specific application grammars, including but not limited to Phrasebook, GF-KeY, and WebALT (see GF homepage<sup>1</sup> for more details).

In this paper we describe the resource grammar development for Punjabi. Punjabi is an Indo-Aryan language widely spoken in Punjab regions of Pakistan and India. Punjabi is among one of the morphologically rich languages (others include Urdu, Hindi, Finish, etc.) with SOV word order, partial ergative behavior, and verb compounding. In Pakistan it is written in Shahmukhi and in India it is written in Gurmukhi script [Humayoun and Ranta, 2010]. Language resources for Punjabi are very limited (especially for the one spoken in Pakistan). With the best of our knowledge this work is the first attempt of implementing a computational Punjabi grammar as open-source software, covering a fair enough part of Punjabi morphology and syntax.

# 3.2 Morphology

Every grammar in the GF resource grammar library has a test lexicon, which is built through the lexical functions called the lexical paradigms; see [Bringert et al., 2011] for synopsis. These paradigms take lemma of a word and make finite inflection tables, containing the different forms of the word. These words are build according to the lexical rules of that particular language. A suite of Punjabi resources including morphology and a big lexicon was reported by [Humayoun and Ranta, 2010]. With minor required adjustments, we have reused morphology and a subset of that lexicon, as a test lexicon of about 450 words for our grammar implementation. However, the morphological details are beyond the scope of this paper and we refer to [Humayoun and Ranta, 2010] for more details on Punjabi morphology.

<sup>&</sup>lt;sup>1</sup>www.grammaticalframework.org

# 3.3 Syntax

While morphology is about types and formation of individual words (lexical categories), it is the syntax, which decides how these words are grouped together to make well-formed sentences. For this purpose, individual words, which belong to different lexical categories, are converted into richer syntactic categories, i.e. noun phrases (NP), verb phrases (VP), and adjectival phrases (AP), etc. With this up-cast the linguistic features such as word-forms, number & gender information, and agreements, etc., travel from individual words to the richer categories. In this section, we explain this conversion from lexical to syntactic categories and afterwards we demonstrate how to glue the individual pieces to make clauses, which then can be used to make well-formed sentences in Punjabi. The following subsections explain various types of phrases.

### 3.3.1 Noun Phrases

A noun phrase (NP) is a single word or a group of words that does not have a subject and a predicate of its own, and does the work of a noun [Verma, 1974]. First, we show the structure of a noun phrase in our implementation, followed by the description of its different parts.

Structure: In GF, we represent a NP as a record with three fields, labeled as: 's', 'a' and 'isPron':

The label 's' is an inflection table from NPCase to string (NPCase => Str). NPCase has two constructs (NPC Case, and NPErg) as shown below:

param NPCase = NPC Case | NPErg ;
param Case = Dir | Obl | Voc | Abl ;

The construct (NPC Case) stores the lexical cases (i.e. direct, oblique, vocative and ablative) of a noun. As an example consider the following table for the noun "boy":

s . NPC Dir => مُندًا --munḍa: s . NPC Obl => مُندًے --munḍe: s . NPC Voc => مُندُيا <-munḍi:a: s . NPC Abl => مُندُيوں <-munḍeõ Other than storing the lexical cases of a noun as shown in the above table, we also construct the ergative case (i.e. NPErg in the code above). We do it at the noun phrase level for the following reason: In Urdu, the case markers that follow a noun in the form of post-positions cannot be handled at lexical level through morphological suffixes and thus need to be handled at syntax level [Butt et al., 2002]. It also applies to Punjabi. So, we construct the ergative case of a noun by attaching the ergative case marker 'ne' to the oblique case of a noun at NP level. For instance, the ergative form of our running example "boy" is:

s . NPErg => مُندْے نے munde ne\_Erg

It is used as subjects of perfective transitive verbs (see Section 3.3.5 for more details). The label 'a' represents the agreement feature (Agr) and stores information about gender, number and person that will be used for agreement with other constituents. It is defined as follows:

param Agr = Ag Gender Number Person ;

In Punjabi, the gender can be masculine or feminine; number can be singular and plural; and person can be first, second casual, second with respect and third person near & far. These are defined as shown below:

Finally, the label 'isPron' is a Boolean parameter, which shows whether a NP is constructed from a pronoun. This information is important when dealing with the exceptions in ergative behavior of verbs for the first and second person pronouns in Punjabi. For example consider the following constructions:

```
mẽ_I ro:ți:_bread k<sup>h</sup>a:di:_ate میں روٹی کھادی I ate bread.
```

```
tũ_You ro:ți:_bread k<sup>h</sup>a:di:_ate تُوں روٹی کھادی
You ate bread.
```

```
au: ne_He ro:ți:_bread k<sup>h</sup>a:di:_ate اونےروٹی کھادی He ate bread.
```

```
munde:_boy ne_ErgMarker ro:ti:_bread k<sup>h</sup>a:di:_ate مُندَّے نے روٹی کھادی
The boy ate bread.
```

From the above examples, we can see that, when we have the first or second person pronoun as subject, the ergative case marker is not used (first two examples). However, it is used in all other cases. So for our running example, i.e. the noun (boy, munda:), the label (isPron) is false.

**Construction:** First, the lexical category noun (N) is converted to an intermediate category, common noun (CN) through the (UseN) function.

fun UseN : N →CN ; -- مُندًا munda:

Then, the common noun is converted to the syntactic category, noun phrase (NP). Three main types of noun phrases are: (1) common nouns with determiners, (2) proper names, and (3) pronouns. We build these noun phrases through different noun phrase construction functions depending on the constituents of a NP. As an example consider (1). We define it with a function DetCN given below:

Every boy, har\_every munda:\_boy fun DetCN : Det →CN →NP ;

Here (Det) is a lexical category representing determiners. The above given function takes the determiner (Det) and the common noun (CN) as parameters and builds the NP, by combining appropriate forms of a determiner and a common noun agreeing with each other. For example if 'every' and 'boy' are the parameters for the above given function the result will be the NP: every boy, har munda:. Consider the linearization of DetCN:

```
lin DetCN det cn = {
    s = \\c => detcn2NP det cn c det.n;
    a = agrP3 cn.gdet.n ;
    isPron = False } ;
```

As we know from the structure of a NP (given in the beginning of \$3.3.1) 's' represents the inflection table used to store different forms of a NP built by the following line from the above code:

 $s = \langle c \rangle$  detcn2NP det cn c det.n;

Notice that the operator ('\\') is used as a shorthand to represent different rows of the inflection table 's'. An alternative but a verbose code segment for the above line will be:

```
s = table {
    NPC Dir => detcn2NP det cn Dir det.n;
    NPC Obl => detcn2NP det cn Obl det.n;
    NPC Voc => detcn2NP det cn Voc det.n;
```

NPC Abl => detcn2NP det cn Abl det.n
}

Where the helper function detcn2NP is defined as:

Also notice that the selection operator (the exclamation sign !) is used to select appropriate forms from the inflection tables (i.e. cn.s!n!c, which means the form of the common noun with number 'n' and case 'c' from the inflection table cn.s). Other main types of noun phrases (2) and (3) are constructed through the following functions.

fun UsePN : PN →NP ; Ali, eli: fun UsePron : Pron →NP ; he, oo

This covers only three main types of noun phrases, but there are other types of noun phrases as well, i.e. adverbial post-modified NP, adjectival modified common nouns etc. In order to cover them, we have one function for each such construction. Few of these are given below; for full details we refer to [Bringert et al., 2011].

```
Paris today, ajj_today pi:ras_Paris
fun AdvNP : NP →Adv →NP ;
```

Big house, vada:\_big  $g^{h}ar_{house}$ fun AdjCN : AP  $\rightarrow$ CN  $\rightarrow$ CN ;

#### 3.3.2 Verb Phrases

A verb phrase (VP), as a syntactic category, is the most complex structure in our constructions. It carries the main verb and auxiliaries (such as adverb, object of the verb, type of the verb, agreement information, etc.), which are then used in the construction of other categories and/or clauses.

Structure: In GF, we represent a verb phrase as a record, as shown below:

```
VPH : Type = {
s : VPHForm => {fin, inf : Str} ;
obj : {s : Str ; a : Agr} ;
vType : VType ;
```

```
comp : Agr =>Str;
ad : Str ;
embComp : Str};
```

The label 's' represents an inflection table, which keeps a record with two string values, i.e. fin, inf : Str for every value of the parameter VPH-Form, which is defined as shown below:

```
param VPHForm = VPTense VPPTense Agr | VPInf | VPStem ;
param VPPTense = PPres | VPPast | VPFutr | VPPerf;
```

The structure of VPHForm makes sure that we preserve all inflectional forms of the verb. In it we have three cases: (1) Inflectional forms inflecting for tense (VPPTense) and number, gender, person. (2) The second constructor (VPInf) carries the infinitive form. (3) VPStem carries the root form. The reason for separating these three cases is that they cannot occur at the same time. The label 'inf' stores the required form of the verb in that corresponding tense, whereas 'fin' stores the copula (auxiliary verb). The label 'obj' on the other hand, stores the object of a verb and also the agreement information of the object. The label 'vType' stores information about transitivity of a verb with VType, which include: intransitive, transitive or di-transitive:

```
param VType = VIntrans | VTrans | VDiTrans ;
```

The label 'comp' stores the complement of a verb. Notice that it also inflects in number, gender and person (Agr is defined previously), whereas the label 'ad' stores an adverb. Finally, 'embComp' stores the embedded complement. It is used to deal with exceptions in the word order of Punjabi, when making a clause. For instance, if a sentence or a question sentence is a complement of a verb then it takes a different position in a clause; i.e. it comes at very end of the clause as shown in the example with bold-face:

```
oo_she kehendi:_say ae_Aux ke_that mẽ_I ro:ți_bread k<sup>h</sup>anḍa:_eat wã_Aux
She says that I (masculine) eat bread.
```

However, if an adverb is used as a complement of a verb then it comes before the main verb, as shown in the following example:

**Construction:** The lexical category verb (V) is converted to the syntactic category verb phrase (VP) through different (VP) construction functions. The simplest is:

```
fun UseV : V →VP ; -- sleep, so:na:
lin UseV v = predV v ;
The function (predV) converts the lexical category (V) to the syntactic cat-
egory (VP).
predV : Verb \rightarrow VPH = \verb \rightarrow {
s = \vh \Rightarrow case vh of {
  VPTense VPPres (Ag g n p) => fin =copula CPresent n p g;
     inf =verb.s!VF Imperf p n g ;
  VPTense VPPast (Ag g n p) => {
    fin = [] ; inf =verb.s!VF Perf p n g
    };
  VPTense VPFutr (Ag g n p) => {
    fin = copula CFuture n p g ;
    inf = verb.s ! VF Subj p n g
    };
  VPTense VPPerf (Ag g n p) => {
    fin = [] ; inf = verb.s!Root ++ cka g n
    };
  VPStem => { fin = [] ; inf = verb.s ! Root };
   _ => {fin = [] ; inf = verb.s!Root}
 };
 obj = {s = [] ; a = defaultAgr} ;
 vType = VIntrans ;
 ad = [] ;
 embComp = [] ;
 comp = \backslash \rangle = > []
};
```

The lexical category (V) has three forms (corresponding to perfective/imperfective aspects and subjunctive mood). These forms are then used to make four forms (VPPres, VPPast, VPFutr, VPPerf in the above code) at the VP level, which are used to cover different combinations of tense, aspect and mood of Punjabi at the clause level. As an example, consider the explanation of the above code in bold-face. It builds a part of the inflection table represented by 's' for 'VPPres' and all possible combination of gender, number and person (Ag g n p). As shown above, the imperfective form of the lexical category (V) (i.e. VF Imperf p n g) is used to make the present tense at the (VP) level. The main verb is stored in the field labeled as 'inf' and the corresponding auxiliary verb (copula) is stored in the label 'fin'. All other parts of (VP) are initialized to default or empty values in the above code. These parts will be used to enrich the (VP) with other constituents, e.g. adverb, complement etc. This is done in other (VP) construction functions including but not limited to:

```
Want to run, do:rna:_run ca:na:_want
ComplVV : VV →VP →VP;
```

```
Say that she runs, kena:_say ke_that oo_she do:rdi:_run ae_coupla ComplVS : VS \rightarrowS \rightarrowVP; ,
```

```
Sleep here, ai:t<sup>h</sup>e_here so:na:_sleep
AdvVP : VP →Adv →VP;
```

#### 3.3.3 Adjectival Phrases

At morphological level, Punjabi adjectives inflect in number, gender and case [Humayoun and Ranta, 2010]. At syntax level, they agree with the noun they modify using the agreement information of a NP. An adjectival phrase (AP) can be constructed simply from the lexical category adjective (A) through the following function:

```
PositA : A →AP ; -- (Warm, garam)
```

Or from other categories such as:

```
Warmer than I, mi:re_I tõ_than garam_warm ComparA : A \rightarrowNP \rightarrowAP ;
```

Warmer, garam UseComparA : A →AP ;

As cool as Ali, ai:na:\_as t<sup>h</sup>anḍa:\_cool jina:\_as eli:\_ali CAdvAP : CAdv →AP →NP →AP ;

#### 3.3.4 Adverbs and Closed Classes

The construction of Punjabi adverbs is very simple because "they are normally unmarked and don't inflect" [Humayoun and Ranta, 2010]. We have different construction functions for adverbs and other closed classes at both lexical and syntactical level. For instance, consider the following constructions:

Warmly, garam jo:xi: fun PositAdvAdj : A →Adv ; Very quickly, bahut\_very ti:zi:\_quickly de na:l\_coupla
fun AdAdv : AdA →Adv →Adv ;

#### 3.3.5 Clauses

While a phrase is a single word or group of words, which are grammatically linked to each other, a clause is a single phrase or group of phrases. Different types of phrases (e.g. NP, VP, etc.) are grouped together to make clauses . Clauses are then used to make sentences. In the GF resource grammar API tense system the difference between a clause and a sentence is: a clause has a variable tense, while a sentence has a fixed tense. We first construct clauses and then just fix their tense in order to make sentences. The most important function for the construction of a clause is:

```
PredVP : NP →VP →Cl ; -- Ali walks
```

The clause (Cl) has the following linearization type:

```
Clause : Type = {s : VPHTense => Polarity => Order =>Str} ;
```

Where:

The tense system of GF resource library covers only eight combinations with four tenses (present, past, future and conditional) and two anteriorities (Anter and Simul). It does not cover the full tense system of Punjabi, which is structured around the aspect, tense, and mood. We make sentences in twelve different tenses (VPHTense in the above given code) at clause level to get a maximum coverage of the Punjabi tense system. Polarity is used to construct positive and negative, while 'Order' is used to construct direct and question clauses. We ensure the SOV agreement by saving all needed features in a (NP). These are made accessible in the PredVP function. A distinguishing feature of Punjabi SOV agreement is ergative behavior where transitive perfective verb may agree with the direct object instead of the subject. Ergativity is ensured by selecting the agreement features and noun-form accordingly. We demonstrate this in the following simplified code segment:

```
let subjagr : NPCase * Agr = case vt of {
    VPImpPast => case vp.subj of {
        VTrans => <NPErg, vp.obj.a>;
        VDiTrans => <NPErg, defaultAgr> ;
        - => <NPC Dir, np.a>
        }
      ;
        - => <NPC Dir, np.a>}
```

For perfective aspect VPImpPast, if a verb is transitive then it agrees with the object and therefore the ergative case of a NP is used ( achieved through the line VTrans => <NPErg, vp.obj.a> in the above code). For DiTransitive verbs the agreement is set to the default but the ergative case is still needed (i.e. VDiTrans =><NPErg, defaultAgr>).

In all other cases (specified with the wild card "\_" in the above code) the agreement is made with the subject (np.a), and we use the direct case (i.e. NPC Dir).

After selecting the appropriate forms of each constituent (according to the agreement features) they are grouped together to form a clause. For instance, consider the following simplified code segment combining different constituents of a Punjabi clause:

np.s!subj ++ vp.ad ++ vp.comp!np.a ++ vp.obj.s ++ nahim ++ vps. inf ++ vps.fin ++ vp.embComp;

Where: (1) np.s!subj is the subject; (2) vp.ad is the adverb (if any); (3) vp.comp!np.a is verb's complement; (4) vp.obj.s is the object (if any); (5) nahim is the negative clause constant; (6) vps.inf is the verb; (7) vps.fin is the auxiliary verb; (8) vp.embComp is the embedded complement.

# **3.4** Coverage and Limitations

The grammar we have developed consists of 44 categories and 190 syntax functions. It covers a fair enough part of the language but not the whole language. The reason for this limitation is the approach of a common abstract syntax defined for a set of languages in the GF resource library. Indeed it is not possible to have an abstract syntax, which is common to, and covers all features of the full set of languages. Consequently, the current grammar does not cover all aspects of Punjabi. However, this does not put any limitation on the extension of a language resource. It can be extended by implementing language specific features in an extra language-specific module. These features will not be accessible through the common API, but can be accessed in Punjabi application grammars.

# **3.5** Evaluation and Future Work

It is important to note that completeness is not the success criteria for this kind of grammar based resource, but the accuracy is [Ranta, 2009a]. Evaluating a resource grammar is just like evaluating a software library in general. This type of evaluation is different from evaluation of a natural language processing application in general, where testing is normally done against some corpus. To evaluate the accuracy, we use the Punjabi resource grammar to translate, and observe, a test suite of examples from English to Punjabi. We achieved an accuracy of 98.1%. The reason for not having 100% accuracy is that our current grammar does not cover all aspects of the language. One such aspect is compound verbs of Punjabi, formed by nouns and the auxiliary verb 'to be' (hona:). In this case, the gender of auxiliary verb must agree with the inherent gender of the noun. We have not yet covered this agreement for compound verbs, which will produce incorrect translations. An interesting (yet wrong) example would be:

barix ho:nda: pe:a: ae (It is raining)
Instead of "ho:nda: pi:a:", it should be "hondi: pai:"

Another, such feature is the repetitive use of verbs in Punjabi (e.g. munda:\_\_boy ru:nde\_\_weping ru:nde\_\_weping sũ\_\_slept gi:a:\_\_coupla, مُنْدًا روندے روندے سوں گیا, the boy slept weeping). Coverage of such language specific details is one direction for the future work.

# **3.6** Related Work and Conclusion

In general language resources for Punjabi are very limited; especially for the one spoken in Pakistan and written in Shahmukhi. Furthermore, most of the applications related to Punjabi are designed only for the Punjabi, written and spoken in India; hence, only support the Gurmukhi script. A review of such applications is given in [Lehal., 2009]. There are some attempts to interchange between these scripts with transliteration systems. However, the current systems only seem to provide partial solutions, mainly because of the vocabulary differences [Humayoun and Ranta, 2010]. A transfer-based machine translation system reported in [Lehal., 2009] translates between Punjabi and Hindi only. On the contrary, the Punjabi resource grammar is based

on an Inter-lingua approach, which makes it possible to translate between seventeen languages in parallel. With the best of our knowledge, this work is the first attempt to implement a computational Punjabi grammar as open source.

We have described implementation of the computational grammar for Punjabi. Punjabi is an under-resourced language. So, this work might be a useful resource, and may encourage other researchers to work in this direction. As the resource grammar does not cover full features of Punjabi, it is not possible to use it for parsing and translation of arbitrary text. However, it is best suited for building domain specific application grammars.

# Chapter 4

# An Open Source Persian Computational Grammar

This chapter is based on a conference paper and describes the development of the Persian resource grammar. Other than describing the development of different general-purpose grammatical constructions of Persian, it also describes how to deal with distinctive features, such as *ezafe* construction, in Persian.

The layout has been revised.

Abstract: In this paper, we describe a multilingual open-source computational grammar of Persian, developed in the Grammatical Framework (GF) – A type-theoretical grammar formalism. We discuss in detail the structure of different syntactic (i.e. noun phrase, verb phrase, adjectival phrase, etc.) categories of Persian. First, we show how to structure and construct these categories in GF. Then, we describe how they are glued together to make well-formed sentences in Persian, while maintaining the grammatical features such as agreement, word order, etc. We also show how some of the distinctive features of Persian, such as the *ezafe* construction, are implemented in GF. In order to evaluate the grammar's correctness, and to demonstrate its usefulness, we have added support for Persian in a multilingual application grammar (Phrasebook) using the reported resource grammar.

Keywords: Grammatical Framework, Abstract syntax, Concrete syntax.

# 4.1 Introduction

The idea of providing assistance to programmers in the form of software libraries is not new. It can be traced back to 1959, when JOVIAL<sup>1</sup> gave the concept of COMPOOL (Communication Pool). In this approach, the code and data that provide independent services are made available in the form of software libraries. Software libraries are now at the heart of modern software engineering, and many programming languages (e.g. C, C++, Java, Haskell, etc.) come with built-in libraries. However, the idea of providing natural language grammars as software libraries is new in GF (Grammatical Framework) [Ranta, 2004].

GF is a special purpose programming language designed for developing natural language processing applications. Historically, GF and its libraries have been used to write a number of application grammars including GF-Key – a tool for authoring and translation of software specifications, TALK – a multilingual and multimodal spoken dialogue system, and WebALT – an application grammar for multilingual generation of mathematical exercises. Moreover, GF has support for an increasing number of natural languages. Currently, it supports 23 languages (see the status<sup>2</sup> of GF resource library for more details). GF provides libraries in the form of **resource grammars** – one of the two types of programs that can be written in GF. A resource grammar is a general-purpose grammar [Ranta, 2009b] that encodes the syntactic constructions of a natural language. For example modification of a noun by

<sup>&</sup>lt;sup>1</sup>JOVIAL is a high-order programming language specialized for the development of embedded systems

<sup>&</sup>lt;sup>2</sup>http://www.grammaticalframework.org/lib/doc/status.html

an adjective is a syntactic construction, and it is developed as a part of a resource grammar development. A collection of such syntactic constructions is called a resource grammar. A resource grammar is supposed to be written by linguists, who have sufficient grammatical knowledge (i.e. knowledge about word order, agreement features, etc.) of the target natural language. The other type of grammar that one can write in GF is an **application grammar**. It is a domain specific grammar that encodes semantic constructions. It is supposed to be written by domain experts, who have a better understanding of the domain specific terms. However, an application grammar may use a resource grammar as a supporting library [Ranta, 2009a] through a common resource grammar API.

Furthermore, every grammar in GF has two levels: abstract syntax and concrete syntax, which are based on Haskell Curry's distinction of tectogrammatical and phenogrammatical structures [Curry, 1961]. The abstract syntax is independent of any language and contains a list of categories (cat), and a set of tree-defining functions (fun). The concrete syntax contains rules telling how the abstract syntax categories and trees are linearized in a particular language. Since the abstract syntax is common to a set of languages – languages that are part of the GF resource library – it becomes possible to have multiple parallel concrete syntaxes for one abstract syntax. This makes the GF resource library multilingual. Development of a resource grammar means writing linearization rules (i.e. linear and lin) of the abstract syntax categories and functions (i.e. cat and fun), for a given natural language. This is a challenging task, as it requires comprehensive knowledge of the target natural language as well as practical programming experience of GF. In this paper, we describe the development of the Persian resource grammar.

Persian is an Iranian language within the Indo-Iranian branch of the Indo-European family of languages. It is widely spoken in Iran, Afghanistan, Tajikistan, and Uzbekistan. In Iran it is also called Farsi, and the total number of Farsi speakers is about 60 million [Bahrani et al., 2011]. It has a suffix predominant morphology, though there are a small number of prefixes as well [Megerdoomian, 2000]. Persian tense system is structured around tense, aspect and mood. Verbs agree with their subject in number and person, and there is no grammatical gender [Mahootiyan, 1997]. Persian has a relatively free word order [Müller and Ghayoomi, 2010], but declarative sentences are mostly structured as "(S) (O) (PP) V". Optional subject (S) is followed by an optional object (O), which is followed by an optional propositional phrase (PP). All these optional components precede the head verb (V).

The paper is structured as follows: In Sections 4.2 and 4.3, we talk about morphology and syntax (two necessary components of a grammar) followed

by an example in Section 4.4. Coverage and evaluation is discussed in Section 4.5, while related and future work follows in Section 4.6.

# 4.2 Morphology

Every GF resource grammar has a test lexicon of almost 450 words. These words belong to different lexical categories (both open and closed), and have been randomly selected for test purposes. Different inflectional forms of these words are built through special functions called lexical paradigms. These lexical paradigms take the canonical form of a word and build finite inflection tables. However, the morphological details are beyond the scope of this paper and it concentrates on the syntactical details.

# 4.3 Syntax

While morphology is about principles and rules of making individual words, syntax is about how these words are grouped together to make well-formed sentences in a particular language. In this section, we describe the syntax of Persian. First, in the following subsections we discuss different syntactic categories (i.e. noun phrases, verb phrases, adjectival phrases, etc.) individually. Then, we show how they are glued together to make clauses and sentences in sections 4.3.5 and 4.3.6 respectively.

### 4.3.1 Noun Phrase

A noun phrase is a single word or a group of grammatically related words that function as a noun. It consists of a head noun, which is constructed at the morphological level, and one or more optional modifiers. In Persian, modifiers mostly follow the noun they modify, even though in limited cases they can precede it. Below, we show the structure of a noun phrase (NP) in our implementation, followed by its construction.

Structure: A noun phrase (NP) has the following structure:

```
param Ezafe = bEzafe | aEzafe | enClic;
param AgrPes = AgPes Number PPerson;
param Number = Sg | Pl;
param PPerson = PPers1 | PPers2| PPers3;
param Animacy = Animate | Inanimate ;
```

The curly braces show that a NP is a record of three fields. The purpose of different fields of a NP is explained below:

's' defined as s:NPForm=>Str is interpreted as: s is an object of the type NPForm=>Str, where the type NPForm=>Str is a table type structure. In GF, we use such table type structures to formulate inflection tables. In brief s stores different forms of a noun phrase corresponding to the parameters bEzafe (a form without the ezafe suffix), aEzafe (a form with the ezafe suffix) and enClic (a form with the enclitic particle). For example consider the following table for the noun house.

s . NPC bEzafe =>خانه -- xa:næh s . NPC aEzafe => خانه -- xa:næhi: s . NPC enClic => خانه ای -- xa:næha:i: a . AgPes Sg PPers3 animacy . Animate

These forms are then used in the construction of clauses and/or other categories. For example, in Persian the aEzafe form is used in modifications like, adjectival modification (e.g. خانه ی بزرگ xa:næhi: bazorg , big house), and in showing possession (e.g. خانه ی من , xa:næhi: man, my house). The enClic form is used in constructions where the noun is followed by a relative clause e.g. خانه ای که آنجا است , xa:næhi: keh a:nja: a:sat, the house which is there.

- 'a' is the agreement parameter and stores information about number and person of a noun phrase. This information is used for agreement with other categories.
- 'animacy' keeps the information about whether the head noun in the noun phrase is animate or inanimate. This information is useful in the subject-verb agreement at the clause level.

**Construction:** The head noun corresponds to the morphological category noun N. The morphological category N is first converted to an intermediate category called common noun CN, through the following function:

fun UseN : N -> CN ; -- خانه, house

Where a common noun has the following structure:

#### lincat CN = {s : Ezafe=>Number=>Str ; animacy : Animacy};

It deals with modification of a noun by different modifiers including but not limited to adjectives, quantifiers, determiners, etc. We have different functions for these modifications. Consider the following function that is used for adjectival modification:

fun AdjCN : AP -> CN -> CN ; -- خانہ ی بزرگ xa:næhi: bzorg , big house

And its linearization rule for Persian is given below:

```
lin AdjCN ap cn = {
s = table { bEzafe => table {
      Sg => cn.s ! aEzafe ! Sg ++ ap.s ! bEzafe;
      Pl => cn.s ! aEzafe ! Pl ++ ap.s ! bEzafe
                                       };
               aEzafe => table {
      Sg => cn.s ! aEzafe ! Sg ++ ap.s ! aEzafe;
      Pl => cn.s ! aEzafe ! Pl ++ ap.s ! aEzafe
                                     }:
                   enClic => table {
      Sg => cn.s ! aEzafe ! Sg ++ap.s ! enClic;
      Pl => cn.s ! aEzafe ! Pl ++ ap.s ! enClic
                                         };
             };
animacy = cn.animacy
                        };
```

The above linearization rule takes an adjectival phrase and a common noun and builds a modified common noun. Again, 's' in the above given code is an inflection table from Ezafe to Number to String, and stores different inflectional forms of a modified common noun. Since Persian adjectives do not inflect for number, we use the same form of an adjective, both for Sg and P1 parameters of the common noun. However, adjectives have three forms corresponding to bEzafe, aEzafe and enClic (see Section 4.3.3). As it is clear in the above code, whenever a common noun is modified by an adjective, the aEzafe form of the common noun is used (i.e. cn.s ! aEzafe ! Sg). Moreover, the modifier follows the common noun to ensure the proper word order. GF provides a syntactic sugar for writing the above table concisely. For example the above given code can be replaced by the following simplified version.

```
lin AdjCN ap cn = {
   s = \\ez,n => cn.s ! aEzafe ! n ++ ap.s ! ez;
   animacy = cn.animacy
   };
```

Note how the  $\backslash \rangle$  operator is used as a syntactic sugar with parameter variables ez and n to compress the branches of a table together. Also note that the symbol ! is used as a selection operator to select different values from the inflection table and ++ is used as a concatenation operator.

The resulting common noun is then converted to a noun phrase (NP) through different functions depending on the constituents of a NP. In the simplest case a common noun without any article can be used as a mass noun phrase. It is constructed through the following function:

fun MassNP : CN -> NP ; -- آب , arb, water

And its linearization rule is:

This function takes a common noun and converts it to a NP. Few others functions for the construction of a NP are:

```
fun DetCN : Det -> CN -> NP ;
    --- مرد --
fun AdvNP : NP -> Adv -> NP ;
    ---> unu paris amroiz, Paris today
fun DetNP : Det -> NP ;
    --- , an panj, these five
```

#### 4.3.2 Verb Phrase

A verb phrase normally consists of a verb and one or more optional complements. It is the most complicated category in our constructions. First, we explain the structure of the Persian verb phrase in detail, and then we continue with the description of its construction.

Structure: In our construction a verb phrase VP has the following structure:

```
cat VP ;
lincat VP : Type = {
  s : VPHForm => {inf : Str} ;
  obj : Str ;
```

```
comp : AgrPes => Str;
vComp : AgrPes => Str;
embComp : Str ;
inf : Str;
adv : Str;
} ;
```

#### Where

A brief explanation of different fields and their purpose is given below:

- Once again, 's' is an inflection table, and here, it stores the actual verb form. We make different forms of a verb at the verb phrase level. The parameter VPHForm in the above code stores these different forms. A brief overview of these forms and their usage is given below:
  - 'VPTense' is a constructor with context parameters Polarity,
     VPPTense and AgrPes. It stores different forms of a verb inflecting for polarity, tense and AgrPes (where AgrPes = AgPes Number PPerson). These forms are used to make nominal declarative sentences at the clause level.
  - 'VPImp' stores the imperative form of a verb inflecting for polarity and number.
  - 'VVForm' stores the form of a verb, which is used when a verb takes the role of a complement of another verb (i.e. in the construction "want to run", 'to run' is used as a complement of the auxiliary verb 'want'. In English the infinitive of the second verb ('to run') is used as the complement of the auxiliary verb ('want'), but in Persian in most cases the present subjunctive form of the second verb is used as the complement of the auxiliary verb. We name this form as the VVForm. It inflects for number and person.

- Finally 'VPStem1' and 'VPStem2' store the present and past roots of a verb, which have different forms in Persian.
- 'obj' is a string type field, which stores the direct object of a verb.
- 'comp' is an inflection table which stores the complements of a verb; those other than a direct object. The complement needs to be in agreement with the subject both in number and person. Therefore, we keep all the inflectional forms (inflecting for number and person) of a complement. This parameter is used to store indirect objects of di-transitive verbs.
- 'vComp' is another inflection table inflecting for number and person. When a verb is used as a complement of an auxiliary verb, we store it in this field. Unlike comp or obj, this type of complement follows the auxiliary verb. For example in the sentence او می خواهد بخوابد. , a:u: mi: xu:a:had bxu:a:bad, she wants to sleep, the verb بخوابيدن, xu:a:bi:dan , to sleep is the complement of the auxiliary verb.
- 'embComp' is a simple string and is used when a declarative or interrogative sentence is used as a complement of a verb. For example in the sentence می خوابم می خوابم می خوابم acu: mix goid keh man daram mix xu:a:ham, she says that I am sleeping, the sentence می خوابم می خوابم , man daram mix xu:a:ham, I am sleeping is a complement of the verb کفتن goftan, to say. This type of complement comes at the very end of a clause. The reason behind storing different types of complements in different fields is that in Persian these different complements take different positions within a clause (see section 4.3.5 for more details).
- 'inf' simply stores the infinitive form of a verb.
- 'adv' is a string field and stores an adverb.

**Construction:** The verb phrase VP is constructed from the morphological category verb V by providing its complements. In the simplest case, a single verb without any complements can be used as a verb phrase. We create this verb phrase through the following function:

fun UseV : V -> VP ; خوابيدن xuːaːbiːdan, sleep

And its linearization rule is:

```
lin UseV v = predV v ;
Where
oper predV : Verb -> VP = \verb -> {
 s = \vh =>
   case vh of {
     VPTense pol (VPPres Simul) (AgPes n p) => inf = verb.s !
        VF pol (PPresent PrImperf) p n ;
     VPTense pol (VPPres Anter) (AgPes n p) =>
{ inf = verb.s ! VF pol (PPresent PrPerf) p n } ;
     VPTense pol (VPPast Simul) (AgPes n p) =>
{ inf =verb.s ! VF pol (PPast PstAorist) p n } ;
        VPTense pol (VPPast Anter) (AgPes n p) =>
{ inf =verb.s ! VF pol (PPast PstPerf) p n } ;
     VPTense pol (VPFutr Simul) (AgPes n p) =>
{ inf =verb.s ! VF pol (PFut FtAorist) p n } ;
    VPTense pol (VPFutr Anter) (AgPes n p) =>
{ inf = verb.s ! VF pol (PPresent PrPerf) p n } ;
    VPTense pol (VPCond Simul) (AgPes n p) =>
{ inf = verb.s ! VF pol (PPast PstImperf) p n } ;
    VPTense pol (VPCond Anter) (AgPes n p) =>
{ inf = verb.s ! VF pol (PPast PstImperf) p n } ;
    VPImp pol n => { inf = verb.s ! Imp pol n} ;
    VVForm (AgPes n p) =>
{inf = verb.s ! Vvform (AgPes n p)};
    VPStem1 => { inf = verb.s ! Root1};
    VPStem2 => { inf = verb.s ! Root2}
               };
 obj = {s = [] ; a = defaultAgrPes} ;
 comp = \\_ => [];
 vComp = \backslash \langle = \rangle [] ;
 embComp = [];
 inf = verb.s ! Inf;
 adv = [];
};
```

This operation (indicated by keyword oper in the above code) converts a verb (a morphological category) to a verb phrase (a syntactic category). At the morphological level, Persian verbs inflect for tense present/past/future, aspect perfective/imperfective/aorist, polarity positive/negative, per-

son 1st/2nd/3rd, and number Sg/P1. All these morphological forms are stored in an inflection table at the morphological level, and are used in this operation to make different forms at the verb phrase level. For example, the boldfaced line in the above code builds a part of the inflection table s. This part stores the forms of the verb that correspond to the (Present, Simul) combination of tense and anteriority, and all possible combinations of polarity and agreement (represented by variables 'pol' for polarity and AgPes n p for agreement).

All the complement fields of this verb phrase are left blank or initialized to default values. These complements are provided through other verb phrase construction functions including but not limited to the followings:

```
fun ComplVV : VV -> VP -> VP ;
u on to run
fun ComplVS : VS -> S -> VP ;
fun ComplVS : VS -> S -> VP ;
u on to run
(a:u:) mi: gui:d a:u: mi: du:d, say that she runs
fun ComplVQ : VQ -> QS -> VP ;
u on to run
(a:u:) dr tjab a:st ceh kisi:
mi:dod , wonder who runs
```

These functions enrich the verb phrase by providing complements. The resulting verb phrase is then used in making clauses, which is discussed in section 4.3.5.

#### 4.3.3 Adjectival Phrase

In our construction an adjectival phrase has the following structure:

lincat AP = {s : Ezafe => Str ; adv : Str} ;

Again s stores different forms corresponding to the parameters: bEzafe (before Ezafe), aEzafe (after Ezafe), and enClic (enclitic). adv is a string field which stores the corresponding form, which is used when an adjective is used as an adverb. Adjectival phrases are constructed from the morphological category adjective (A) through different construction functions. The simplest one is:

fun PositA : A -> AP ; -- گرم , garam , warm

This function simply converts the morphological category adjective A to the syntactic category adjectival phrase AP. Its linearization rule for Persian is very simple because an adjective and an adjectival phrase have the same structure. This is as simple as given below:

lin PositA a = a ;

Further, it is possible to construct adjectival phrases from other categories. We have one function for each corresponding construction including the followings:

### 4.3.4 Adverbs and other Closed Categories

Adverbs are made at morphological level, but it is also possible to construct them at syntactic level form other categories, for example from adjectives. We have separate construction functions for adverbs and other closed categories e.g. pronouns, quantifiers, etc. A few of them are listed here:

```
fun PositAdvAdj : A -> Adv ;
س ابه گرمی beh garami: , warmly
fun PossPron : Pron -> Quant ;
ا خانه ی من , (χaːnæh iː) man, my (house)
fun AdvIP : IP -> Adv -> IP ;
س ceh kisi: dar paːriːs, who in Paris
```

#### 4.3.5 Clauses

While a phrase is a single word or a group of grammatically related words, a clause is a single phrase or a group of phrases. Another difference is that a clause may have both a subject and a predicate of its own, while a phrase cannot have both at the same time. Though, sometimes it is possible that a clause does not have any subject at all, and is only composed of a verb phrase.

Structure: In our construction a clause has the following structure:

```
lincat Clause : Type = {s : VPTense => Polarity =>
Order => Str} ;
```

Where

#### 

's' stores clauses with variable tense, polarity and order (declarative/ interrogative), which are fixed at the sentence level. The GF resource grammar API tense system covers only 8 possibilities through the combination of four tenses (present, past, future and conditional) and two anteriorities (anter and simul). The common API tense system is not adequate for Persian tense system - which is structured around tense, aspect, and mood. However, in our current implementation we stick to the common API tense system, and thus cover only eight possibilities. A better approach is to implement the full tense system. This approach has been applied in the implementation of Urdu [Shafqat et al., 2010] and Punjabi [Shafqat et al., 2011] tense systems.

**Construction:** A clause is constructed through different clause construction functions depending on the constituents of a clause. The most important construction is from a noun phrase NP and a verb phrase VP through the following function:

```
fun PredVP : NP -> VP -> Cl :
 jaın raıh miruid, John walks جان راه می رود
And its linearization rule for Persian is:
lin PredVP np vp = mkClause np vp ;
Where
oper mkClause : NP -> VP -> Clause = \np,vp -> {
 s = \\vt,pol,ord =>
 let
 subj = np.s ! NPC bEzafe;
 agr = np.a ;
 vps = case <pol,vt> of {
<Pos, VPres> =>
vp.s ! VPTense Pos (VPPres Simul) agr ;
<Neg, VPres> =>
vp.s ! VPTense Neg (VPPres Simul) agr ;
<Pos, VPerfPres>=>
vp.s ! VPTense Pos (VPPres Anter) agr;
<Neg, VPerfPres> =>
```

```
vp.s ! VPTense Neg (VPPres Anter) agr;
<Pos, VPast> =>
vp.s ! VPTense Pos (VPPast Simul) agr ;
<Neg, VPast> =>
vp.s ! VPTense Neg (VPPast Simul) agr ;
<Pos, VPerfPast>=>
vp.s ! VPTense Pos (VPPast Anter) agr;
<Neg,VPerfPast>=>
vp.s !VPTense Neg (VPPast Anter) agr;
<Pos,VFut> => case vp.wish of {
  True => vp.s ! VPTense Pos (VPPres Simul) agr ;
 False => vp.s ! VPTense Pos (VPFutr Simul) agr};
<Neg,VFut> => case vp.wish of {
True => vp.s ! VPTense Neg (VPPres Simul) agr;
False => vp.s ! VPTense Neg (VPFutrSimul) agr};
<Pos,VPerfFut> => case vp.wish of {
True => vp.s ! VPTense Pos (VPPres Anter) agr ;
False => vp.s ! VPTense Pos (VPFutr Anter) agr};
<Neg, VPerfFut> => case vp.wish of {
True => vp.s ! VPTense Neg (VPPres Anter) agr ;
False => vp.s ! VPTense Neg (VPFutr Anter) agr};
<Pos,VCondSimul> =>
vp.s ! VPTense Pos (VPCond Simul) agr;
<Neg,VCondSimul> =>
vp.s ! VPTense Neg (VPCond Simul) agr;
<Pos,VCondAnter> =>
vp.s ! VPTense Pos (VPCond Anter) agr;
<Neg,VCondAnter> =>
vp.s ! VPTense Neg (VPCond Anter) agr };
quest = case ord of
            { ODir => []; OQuest => "أيا" };
in
quest ++ subj ++ vp.adv ++ vp.comp ! np.a ++ vp.obj.s ++
   vps.inf ++ vp.vComp ! np.a ++ vp.embComp
};
```

This operation takes a noun phrase NP and a verb phrase VP and constructs a clause with variable tense, polarity and order. Note how agreement information of the noun phrase (i.e. np.a in the above code) is used to select the appropriate form of the verb phrase. This is done to ensure the subject-verb agreement. The let statement stores different constituents of a verb phrase in different variables. Once we have all these constituents, they can be combined with the subject noun phrase in order to make a clause (see boldfaced code segment). Also note that in the declarative clauses the **bEzafe** (before Ezafe) form of the subject noun phrase (i.e. **subj** in the above code) is used. As an example, if the noun phrase (John) and the verb phrase (walk) were inputs to the above function, the output would be the following clause (only a portion of the full clause is shown):

```
s . VPres => Pos => ODir => جان راہ میں رود <= s
  -- jam rath mit rund , John walks
s . VPres => Pos => OQuest => آيا جان راه مي رود <
  -- aiia: jain rath mit ruid, Does John walk?
s . VPres => Neg => ODir => جان راه نمی رود <= s
  -- jam rath namit ruid, John does not walk.
s . VPres => Neg => OQuest => آيا جان راه نمي رود <= s
   -- aiiai jain rath namii ruid, Does John not walk?
s . VPast => Pos => ODir => جان راه رفت <= s
  -- jam rath raft , John walked.
s . VPast => Pos => OQuest => آياجان راه رفت <= s
  -- aiiai jam, rath raft, Did John walk?
s . VPast => Neg => ODir => جان راه نرفت <=
  -- jain rath nraft, John did not walk.
s . VPast => Neg => OQuest => آيا جان راه نرفت <=
   -- aiiai jain rath nraft, Did John not walk?
s . VFut => Pos => ODir => جان راه خواهد رفت <= s
  -- jam rath xutathd raft , John will walk.
s . VFut => Pos => OQuest = آيا جان راه خواهد رفت
  -- aiia: jain raih xuiaihd raft , Will John walk?
s . VFut => Neg => ODir => جان راه نخواهد رفت <=
  -- jam rath nxu:athd raft , John will walk.
s . VFut => Neg => OQuest => آيا جان راه نخواهد رفت <= s
  -- aiiai jain raih nxuiaihd raft ,Will John not walk?
s . VPerfPres => Pos => ODir => جان راه رفت است <=
  -- jam rath raft ast , John has walked.
s . VPerfPres => Pos => OQuest => آيا جان راه رفت است <=
  -- aiiai jain raih raft aist , Has John walked?
s . VPerfPres => Neg => ODir => جان راه نرفت است <=
  -- jam rath nrft ast , John has not walked.
s . VPerfPres => Neg => OQuest => آيا جان راه نرفت است
  -- aiia: jain rath nraft aist , Has John walked?
s . VPerfPast => Pos => ODir => بوب جان راه رفت<
```

```
-- jain raih raft buid , John had walked.
s . VPerfPast => Pos => OQuest => بود جان راه رفت بود <> OQuest => بود جان راه نرفت (had John walked?
s . VPerfPast => Neg => ODir => بود جان راه نرفت <> OQuest => بود جان راه نرفت بود <> OQuest => بود جان راه نرفت بود <> OQuest => OQuest => بود جان راه نرفت بود <> OQuest => OQuest => بود جان راه نرفت بود <> OQuest => OQuest => بجان راه نرفت است 
s . VPerfPast => Neg => OQuest => OQuest => بجان راه نرفت است <> OQuest => (had John not walked?
s . VPerfFut => Pos => ODir => (had John not walked?
s . VPerfFut => Pos => ODir => (had John not walked.
s . VPerfFut => Pos => OQuest => (had John will had walked.
s . VPerfFut => Pos => OQuest => (had John walked.
s . VPerfFut => Pos => OQuest => (had John walked.
s . VPerfFut => Pos => (had John will had walked.
s . VPerfFut => Pos => (had John will had walked.
s . VPerfFut => Pos => (had John will had walked.
s . VPerfFut => Pos => (had John will had walked.
```

This covers only one way of making clauses, there exist others as well, for example:

```
fun PredSCVP : SC -> VP -> Cl ;
این که او می رود خوب است axim kh aor mir rurd xurb
arst, it is good that she goes.
```

### 4.3.6 Sentences

As mentioned and shown previously, a clause has variable tense, polarity, and order. Fixing these parameters results in declarative sentences. This is done through different functions, where the most important one is as follows:

fun UseCl : Temp -> Pol -> Cl -> S ;

The parameter **Temp** is a combination of two parameters: one for tense and the other for anteriority. Thus, the function **UseCl** takes tense, anteriority, polarity and a clause as its input and produces a sentence as output. Therefore, if we fix the variable features of the example clause given in the **Clause** section, we will get the following sentence - where tense is fixed to simple present, anteriority to simul, and polarity to positive.

s . جان راه می رود , jaın raıh mir ruid , John walks

This shows how we can make declarative sentences. Other types of sentences, i.e. interrogative sentences and relative sentences are built through the following functions respectively:

UseQCl : Temp -> Pol -> QCl -> QS ; UseRCl : Temp -> Pol -> RCl -> RS ;

## 4.4 An Example

We give an example to demonstrate how our Persian resource grammar works at morphology and syntax levels. Consider the translation of the following sentence from English to Persian.

"He lives in my house"

Figure 4.1 shows the automatically generated parse tree of the above sentence. At the lowest level we have the lexical entries. These lexical entries

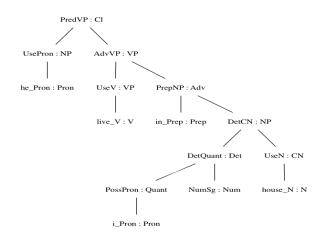


Figure 4.1: Parse Tree

are used to construct different syntactic categories. These constructions are made according to the grammatical rules, which are declared at the abstractlevel. For example the category noun phrase NP can be built from a Det (determiner) and a CN (common noun). In the abstract syntax we have the following rule for this construction:

#### fun DetCN : Det -> CN -> NP ;

Our goal, as a resource grammar developer, is to provide the correct linearization rule for this abstract tree-building function in Persian. This is achieved through implementation of the concrete syntax (described in the syntax section) for Persian. The morphological part ensures that the correct forms of words are created, while the syntactical part handles other grammatical features such as agreement, word order, etc. Figure 4.2 shows an automatically generated word alignments for the example sentence: "he lives in my house". The language pair is (English, Persian).

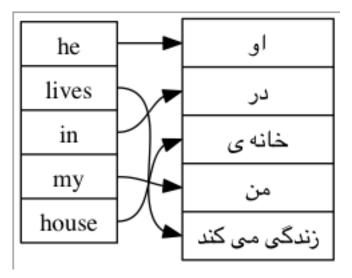


Figure 4.2: Word Alignments

## 4.5 Coverage and Evaluation

Our Persian resource grammar has 44 different categories and 190 syntax functions to cover different syntactic constructions. This covers a fair enough part of a language but not everything. The reason for not being able to cover the whole language is the chosen approach of a common abstract syntax for a set of languages in the resource grammar library. In principle, this approach makes it impossible to cover every aspect of every language. An example missing construction for Persian is the causative construction. Such missing constructions are supposed to be implemented in an extra language specific module, which is one direction for future work.

Testing a resource grammar is different from testing NLP applications in general, where testing is done against some text corpus. Testing resource grammars is much like testing software libraries [Ranta, 2009a]. In this type of testing, a library is tested by developing some application grammars on top of the resource grammars. Phrasebook [Ranta et al., 2012] is a multilingual application grammar that was developed as part of the MOLTO-Project. This application grammar has support for 15 languages. In order to evaluate our resource grammar we have added support for Persian to it. We achieved satisfactory results when a test case of 250 examples was generated. The application is open to test the accuracy and quality of translations, and is available on the MOLTO homepage<sup>3</sup>. Another possible way of testing is to

<sup>&</sup>lt;sup>3</sup>http://www.molto-project.eu/

generate a set of trees, linearize them, and observe their correctness. This approach has been applied to produce examples for the synopsis<sup>4</sup> document, which contains a set of translated examples. The grammar was released when we reached a satisfactory performance level, with some known issues reported in the library documentation.

## 4.6 Related and Future Work

A Persian computational grammar was reported in [Bahrani et al., 2011]. This grammar is based on Generalized Phrase Structure Grammar (GPSG) model. Considering nouns, verbs, adjectives, etc. as basic structures, X-bar theory is used to define noun phrases, verb phrases, adjectival phrases, etc. This grammar is monolingual and can be used in applications, which need a syntactic analysis of the language. On the contrary, the grammar we developed is multilingual and can be used to develop different kinds of application grammars, ranging from text-translators to language generation applications, dialogue systems, etc.

[Müller and Ghayoomi, 2010] reported a Persian grammar implemented in TRALE system [Meurers et al., 2002]. The grammar is based on the Headdriven Phrase Structure Grammar (HPSG) and is still under construction. Its coverage is limited due to the missing lexical items (i.e. verbs, numerals, clitic forms of a copula, etc.)

As mentioned previously, the reported grammar does not cover all aspects of Persian. One direction for future work is to explore missing constructions and implement them in a separate language specific module. Another possible direction for future work is the development of more application grammars on top of the reported resource grammar.

<sup>&</sup>lt;sup>4</sup>http://www.grammaticalframework.org/lib/doc/synopsis.html

# Chapter 5 Lexical Resources

This chapter describes the development of different types of lexicons in GF. We use data from existing lexical resources (e.g. Dictionaries and WordNets) to produce uni-sense and multi-sense morphological lexicons. The size of these lexicons ranges from 10 to 50 thousand lemmas.

## 5.1 Introduction

The quality and coverage of a natural language processing (NLP) application depend hugely on the quality and coverage of its lexical resources. Words<sup>1</sup>, as lexical units, play the role of basic building blocks. These building blocks should be in a proper shape and order if one is to achieve high quality in NLP applications. In the recent past, there have been many attempts to build reusable high quality lexical resources. Examples include the Princeton WordNet [Miller, 1995], the EuroWordNet [EuroWordNet, 1996], the Indo-WordNet [Bhattacharyya, 2010], and the VerbNet [Schuler, 2005] (see the Global Word-Net association<sup>2</sup> for a full list of such resources). Even though these resources provide many valuable semantic and lexical information about words and their relationships, what they do not provide is full-form morphological lexicons. They might have separate morphological processing functions to analyze the words, but these functions are normally not intended to be used for word-forms generation.

The GF resource grammar library API provides special functions called smart paradigms [Détrez and Ranta, 2012], which can be used to build fullform mono-lingual or multi-lingual GF lexicons. These paradigms take one or more forms of a word, try to analyze it, and build full-form inflection tables using different language-dependent word-form generation rules. In this chapter, we report two types of GF lexicons: *Mono-Lingual* and *Multi-Lingual*. In the next section, first we describe the structure and development of a GF lexicon in general, which is followed by the development of a monolingual and a number of multi-lingual lexicons.

## 5.2 GF Lexicons

As mentioned in the previous chapters, every GF grammar has two levels of representation: *abstract* and *concrete*. This applies to both the syntactical and the lexical modules. In the *abstract* representation of a lexical module, the words are declared as constants of a particular lexical category (i.e. noun, verb, adjective etc.). This representation is independent of any language, however for the purpose of convenience, the constant names are chosen to be in English. As an example, consider the following small segment from an abstract representation of a GF lexicon.

<sup>&</sup>lt;sup>1</sup>The notion of a 'word' in itself is fuzzy, here we take it as a smallest unit that we process at the lexical level.

 $<sup>^{2}</sup> http://www.globalwordnet.org/gwa/wordnet\_table.html$ 

Infinitive	Present 3Sg	Past	Past Participle	Present Participle
learn	learns	learned	learned	learning

Table 5.1: Inflectional forms of the verb 'learn'

```
abstract DictAbs = {
  fun boy_N : N ;
  fun lesson_N : N ;
  fun tall A : A ;
```

```
fun tall_A : A ;
fun learn_V2 : V2 ;
}
```

The concrete representation maps every lexical constant to a full-form inflection table, computed by applying a smart paradigm to one or more forms of a word. Now consider the following English concrete lexicon segment for the above given abstract lexicon segment:

```
concrete DictEng of DictAbs = {
    lin boy_N = mkN "boy" ;
    lin lesson_N = mkN "lesson" ;
    lin tall_A = mkA "tall" ;
    lin learn_V2 = mkV2 (mkV "learn") ;
}
```

Here, **mkN**, **mkA**, and **mkV** are smart paradigms. They take the canonical form of a word and produce full-form inflection tables. For example the paradigm **mkV** in the above code takes the infinitive form of the verb "learn" and produces its inflectional forms given in Table 5.1.

GF allows multiple concrete representations for a single abstract representation. In this setting, the abstract representation acts as an interlingua and together with the parallel concrete representations results into a multi-lingual translation lexicon. For example, we can have the following parallel Hindi representation of the above given abstract representation:

```
concrete DictHin of DictAbs = {
    lin boy_N = mkN "larka:";
    lin lesson_N = mkN "sabak";
    lin tall_A = mkA "lamba:";
    lin learn_V2 = mkV2 (mkV "si:khna:");
  }
```

The API uses the same paradigm names for all languages as far as possible, although the inflection tables very from language to language. (The actual Hindi lexicon uses the Devanagari script encoded in UTF-8.)

## 5.3 Monolingual Lexicons

The first comprehensive mono-lingual lexicon for English reported in GF was based on the Oxford Advanced Learner's dictionary<sup>3</sup>. This lexicon has around 43000 lemmas. The Princeton Word-Net [Miller, 1995], on the other hand, provides a much bigger repository of English lexical data. We have extended our previous English lexicon to around 64700 entries by adding extra nouns, adjectives and adverbs from the Princeton WordNet data.

## 5.4 Multi-lingual Lexicons

As described previously, considering the abstract representation as an interlingua, it becomes possible to have multiple parallel concrete representations, which results into multi-lingual lexicons. Because words can have multiple senses, and it is often very hard to find one-to-one word mappings between languages, we develop two different types of multi-lingual lexicons: Uni-Sense and Multi-Sense. These lexicons have different purposes and uses given in the following subsections.

## 5.4.1 Uni-Sense Lexicons

In a uni-sense lexicon each source word is restricted to represent one particular sense of the word, and hence it becomes easier to map it to one particular word in the target language. These type of lexicons are useful for building domain specific NLP applications.

The abstract representation of our uni-sense lexicon has around 64700 words, which are based on the Oxford Advanced Learner's Dictionary, and the Princeton WordNet. During the development of the concrete lexicons a guiding principle was to reuse the existing lexical resources of these languages as much as possible. So, the parallel data for building Hindi lexicon was taken from the Hindi WordNet [Jha et al., 2001], and for Urdu, the data was extracted from different resources including Waseem Siddiqi's English-Urdu dictionary<sup>4</sup>. Table 5.2 gives statistics about the coverage of both lexicons.

<sup>&</sup>lt;sup>3</sup>http://oald8.oxfordlearnersdictionaries.com/

 $<sup>^{4}</sup>$ freely available for downloading and editing at

Lang	Abstract	Hindi	Urdu
Size	64700	33600	30000

 Table 5.2:
 Lexicon Coverage Statistics

In situations, when there were one-to-many mappings from source-totarget language an obvious issue was the choice of a lexical entry. Currently for the English-Hindi lexicon we solved this issue by simply selecting the first Hindi word (essentially random) and later tailoring it to a particular domain. For the same reason, we have developed two different versions of the Hindi lexicon: One tailored to the Wall Street Journal (WSJ), and the other to the mathematics domain. However, it is important to mention that the tailoring was done during an experiment and the percentage of this tailoring is very low.

Another issue was that it can not always be guaranteed that the smart paradigm will predict the correct lexical paradigm for word-forms generation, and this can result in irregularities and/or bugs. In the case of Urdu, one such example is the noun (مدمى),'a:dmi:',man) versus (كرسى),'kursi:',chair). The Urdu smart paradigm (mkN) tries to guess the gender of a noun from its ending. Now, both these nouns end at '¿', but (أدمى),'a:dmi:',man) is masculine while (كرسى),'kursi:',chair) is feminine. The default behavior will predict (كرسى),'a:dmi:',man) to be feminine and will result into bugs at the syntax level. Either such entries need to be corrected manually (i.e. in this case by replacing one argument mkN (i.e. mkN "أدمى") with the two arguments version (i.e. mkN "أدمى" (أدمى"), or we need some other automatic solution. Currently, we put such issues in the 'known-issues' list and leave them for future.

#### 5.4.2 Multi-Sense Lexicons

A multi-sense lexicon is a more comprehensive lexicon and contains multiple senses of words and their translations to other languages. This type of lexicons can be used for open-domain tasks such as arbitrary text translation. These multi-sense lexicons have been developed using data from the Princeton WordNet and the Universal WordNet [de Melo and Weikum, 2009]. The original Princeton WordNet defines a set of word senses, and the Universal WordNet maps them to different languages. In this multilingual scenario, the Princeton WordNet senses can be seen as an abstract representation, while

http://www.scribd.com/doc/8509778/English-to-Urdu-Dictionary

the Universal WordNet mappings can be seen as concrete representation of those senses in different languages. This section briefly describes the experiment we did to build one abstract and multiple concrete GF lexicons for a number of languages including German, French, Finnish, Swedish, Hindi, and Bulgarian. The method is very general and can be used to build similar lexicon for other languages.

#### Abstract Lexicon

The Princeton WordNet data is distributed in the form of different database files. For each of the four lexical categories (i.e. noun, verb, adjective, and adverb), two files named 'index.pos' and 'data.pos' are provided, where 'pos' is either noun, verb, adj or adv. Each of the 'index.pos' files contains all words, including synonyms of the words, found in the corresponding part of speech category. Each of the 'data.pos' files contains data about unique senses belonging to the corresponding part of speech category. For our purposes, there were two possible choices to build an abstract representation of the lexicon:

- 1. To include all words of the four lexical categories, and also their synonyms (i.e. to build the lexicon from 'index.pos' files)
- 2. To include only unique senses of the four categories with one word per sense, but not the synonyms (i.e. to build the lexicon from the 'data.pos' files)

To better understand this difference, consider the words 'brother' and 'buddy'. The word 'brother' has five senses with sense offsets '08111676', '08112052', '08112961', '08112265' and '08111905' in the Princeton WordNet 1.7.1, while the word 'buddy' has only one sense with the sense offset '08112961'. Choosing option (1) means that we have to include the following entries in our abstract lexicon.

brother\_08111676\_N brother\_08112052\_N brother\_08112961\_N brother\_08112265\_N brother\_08111905\_N buddy\_08112961\_N

We can see that the sense with the offset '08112961' is duplicated in the lexicon: once with the lemma 'brother' and then with the lemma 'buddy'. However, if we choose option (2), we end up with the following entries.

brother\_08111676\_N brother\_08112052\_N brother\_08112265\_N brother\_08111905\_N buddy\_08112961\_N

Since the file 'data.noun' lists the unique senses rather than the words, their will be no duplication of the senses. However, the choice has an obvious effect on the lexicon coverage, and depending on whether we want to use it as a parsing or as a linearization lexicon, the choice becomes critical. Currently, we choose option (2) for the following reason:

The Universal WordNet provides mappings for synsets (i.e. unique senses) but not for the individual synonyms of the synsets. If we choose option (1), as mentioned previously, we have to list all synonyms in our abstract representation. But, as translations are available only for synsets, we have to put the same translation against each of the synonym of the synset in our concrete representations. This will not gain anything but will increase the size of the lexicon and hence may have a negative impact on the processing speed.

Our abstract GF lexicon covers 91516 synsets out of around 111,273 synsets in the WordNet 1.7.1. We exclude some of the synsets with multi-word lemmas. We consider them as of syntactic categories, and hence deal with them at the syntax level. Here, we give a small segment of our abstract GF lexicon.

```
abstract LinkedDictAbs = Cat ** {
```

The first line in the above given code states that the module 'LinkedDictAbs' is an abstract representation (note the keyword 'abstract'). This module extends (achieved by '\*\*' operator) another module labeled 'Cat<sup>5</sup>', which in this case, has definitions for the morphological categories 'A', 'Adv', 'N' and 'V'. These categories correspond to the 'adjective', 'adverb', 'noun', and 'verb' categories in the WordNet respectively. However, note that in GF resource grammars we have a much fine-grained morphological division for verbs. We sub-categorize them according to their valencies i.e 'V' is for intransitive, and 'V2' for transitive verbs (we refer to [Bringert et al., 2011] for more details on this division).

Each entry in this module is of the following general type:

```
fun lemma_senseOffset_t : t ;
```

Keyword 'fun' declares each entry as a function of the type 't'. The function name is composed of lemma, sense offset and a type 't', where lemma and sense offset are same as in the Princeton WordNet, while 't' is one of the morphological types in GF resource grammars. This abstract representation will serve as a pivot for all concrete representations, which are described next.

#### **Concrete Lexicons**

We build the concrete representations for different languages using the translations obtained from the Universal WordNet data and GF morphological paradigms [Détrez and Ranta, 2012, Bringert et al., 2011]. The Universal WordNet translations are tagged with a sense offset from WordNet 3.0<sup>6</sup> and also with a confidence score. As an example consider the following segment from the Universal WorNet data, showing German translations for the noun synset with offset '13810818' and lemma 'rest' (in the sense of 'remainder').

n13810818	Rest	1.052756
n13810818	Abbrand	0.95462
n13810818	Ruckstand	0.924376
n13810818	Restbetrag	0.662388
n13810818	Restauflage	0.446788
n13810818	Restglied	0.446788

<sup>5</sup>This module has definitions of different morphological and syntactic categories in the GF resource grammar library.

<sup>&</sup>lt;sup>6</sup>In our concrete lexicons we match them to WordNet 1.7.1 for the reason that in our recent experiments, we are using these lexicons to build an arbitrary text translator. This translation system is using an external Word-Sense disambiguation tool, which is based on WordNet 1.7.1. However, this can easily be mapped back and forth to the other WordNet versions.

n13810818 Restbestand 0.446788 n13810818 Residuum 0.409192

Each entry is of the following general type:

posSenseOffset translation confidence-score

In cases, where we have more than one candidate translations for the same sense (as in the case of 'rest'), we select the best one (i.e. with the maximum confidence score) and put it in the concrete grammar. Next, we give a small segment from the German concrete lexicon for the above given abstract lexicon segment.

```
concrete LinkedDictGer of LinkedDictAbs = CatGer ** open
ParadigmsGer, IrregGer,Prelude in {
```

```
lin consentaneous_00526696_A = mkA "einstimmig" ;
lin consecutive_01624944_A = mkA "aufeinanderfolgend" ;
lin consequently_00060956_Adv = mkAdv "infolgedessen" ;
lin abruptly_00060956_Adv = mkAdv "gech" ;
lin consequence_09378924_N = mkN "Auswirkung" ;
lin consolidation_00943406_N = mkN "Konsolidierung" ;
lin consent_05596596_N = mkN "Zustimmung" ;
lin conservation_06171333_N = mkN "Konservierung" ;
lin conspire_00562077_V = mkV "anzetteln" ;
lin sing_01362553_V2 = mkV2 (mkV "singen" ) ;
......
}
```

The first line declares 'LinkedDictGer' to be the concrete representation of the previously defined abstract representation (note the keyword 'concrete' at the start of the line). Each entry in this representation is of the following general type:

```
lin lemma_senseOffset_t = paradigmName "translation" ;
```

Keyword 'lin' declares each entry to be a linearization of the corresponding function in the abstract representation. 'paradigmName' is one of the morphological paradigms defined in the 'ParadigmsGer' module. So in the above code, 'mkA', 'mkAdv', 'mkN', 'mkV' and 'mkV2' are the German morphological paradigms<sup>7</sup> for different lexical categories (i.e. 'adjective', 'adverb',

<sup>&</sup>lt;sup>7</sup>See [Bringert et al., 2011] for more details on these paradigms

'noun', 'intransitive verb', and 'transitive verb' respectively). 'translation' in double quotes is the best possible translation obtained from the Universal WordNet. This translation is passed to a paradigm as a base word, which then builds a full-form inflection table.

Concrete lexicons for all other languages were developed using the same procedure. Table 5.3 gives statistics about the coverage of these lexicons. The Finnish lexicon was later revised and extended using the data from the Finnish WordNet [Lindén and Carlson, 2010].

Language	Number of entries
Abstract	91516
German	49439
French	38261
Finnish	27673
Swedish	23862
Hindi	16654
Bulgarian	12425

Table 5.3: Lexicon Coverage Statistics

# Part III Applications

## Chapter 6

# Computational evidence that Hindi and Urdu share a grammar but not the lexicon

This chapter describes the mechanical development of a Hindi resource grammar starting from an Urdu resource grammar. It also gives a detailed analysis of the difference between Hindi and Urdu resource grammars at different levels: morphology, syntax, and script. At the end, it describes the evaluation experiments that resulted in the conclusions that Hindi and Urdu lexicons differ in 18% of the basic words, in 31% of tourist phrases, and in 92% of school mathematics terms.

The layout has been revised.

Abstract: Hindi and Urdu share a grammar and a basic vocabulary, but are often mutually unintelligible because they use different words in higher registers and sometimes even in quite ordinary situations. We report computational translation evidence of this unusual relationship (it differs from the usual pattern, that related languages share the advanced vocabulary and differ in the basics). We took a GF resource grammar for Urdu and adapted it mechanically for Hindi, changing essentially only the script (Urdu is written in Perso-Arabic, and Hindi in Devanagari) and the lexicon where needed. In evaluation, the Urdu grammar and its Hindi twin either both correctly translated an English sentence, or failed in exactly the same grammatical way, thus confirming computationally that Hindi andUrdu share a grammar. But the evaluation also found that the Hindi and Urdu lexicons differed in 18% of the basic words, in 31% of tourist phrases, and in 92% of school mathematics terms.

**Keywords:** Grammatical Framework, Resource Grammars, Application Grammars

## 6.1 Background facts about Hindi and Urdu

Hindi is the national language of India and Urdu that of Pakistan, though neither is the native language of a majority in its country.

'Hindi' is a very loose term covering widely varying dialects. In this wide sense, Hindi has 422 million speakers according to [Census-India, 2001]. This census also gives the number of native speakers of 'Standard Hindi' as 258 million. Official Hindi now tends to be Sanskritised, but Hindi has borrowed from both Sanskrit and Perso-Arabic, giving it multiple forms, and making Standard Hindi hard to define. To complete the 'national language' picture, note that Hindi is not understood in several parts of India [Agnihotri, 2007], and that it competes with English as lingua franca.

It is easier, for several reasons, to talk of standard Urdu, given as the native language of 51 million in India by [Census-India, 2001], and as that of 10 million in Pakistan by [Census-Pakistan, 1998]. Urdu has always drawn its advanced vocabulary only from Perso-Arabic, and does not have the same form problem as Hindi. It is the official language and lingua franca of Pakistan, a nation now of 180 million, though we note that Urdu's domination too is contested, indeed resented in parts of the country [Sarwat, 2006].

Hindi and Urdu 'share the same grammar and most of the basic vocabulary of everyday speech' [Flagship, 2012]. This common base is recognized, and known variously as 'Hindustani' or 'Bazaar language' [Chand, 1944, Naim, 1999]. But, 'for attitudinal reasons, it has not been given any status in Indian or Pakistani society' [Kachru, 2006]. Hindi-Urdu is the fourth or fifth largest language in the world (after English, Mandarin, Spanish and perhaps Arabic), and is widely spoken by the South Asian diaspora in North America, Europe and South Africa.

## 6.1.1 History: Hindustani, Urdu, Hindi

From the 14th century on, a language known as Hindustani developed by assimilating into Khari Boli, a dialect of the Delhi region, some of the Perso-Arabic vocabulary of invaders. Urdu evolved from Hindustani by further copious borrowing from Persian and some Arabic, and is written using the Perso-Arabic alphabet. It dates from the late 18th century. Hindi, from the late 19th century, also evolved from Hindustani, but by borrowing from Sanskrit. It is written in a variant of the Devanagari script used for Sanskrit.

But the Hindi/Urdu has base retained its character: 'the common spoken variety of both Hindi and Urdu is close to Hindustani, i.e., devoid of heavy borrowings from either Sanskrit or Perso-Arabic' [Kachru, 2006].

## 6.1.2 One language or two?

Hindi and Urdu are 'one language, two scripts', according to a slogan over the newspaper article [Joshi, 2012]. The lexicons show that neither Hindi nor Urdu satisfies that slogan. Hindustani does, by definition, but is limited to the shared part of the divergent lexicons of Hindi and Urdu.

[Flagship, 2012] recognizes greater divergence: it says Hindi and Urdu 'have developed as two separate languages in terms of script, higher vocabulary, and cultural ambiance'. Gopi Chand Narang, in his preface to [Schmidt, 2004] stresses the lexical aspect: 'both Hindi and Urdu share the same Indic base ... but at the lexical level they have borrowed so extensively from different sources (Urdu from Arabic and Persian, and Hindi from Sanskrit) that in actual practice and usage each has developed into an individual language'.

But lexical differences are not quite the whole story. [Naim, 1999] lists several subtle morphological differences between Hindi and Urdu, and some quite marked phonological ones. Most Hindi speakers cannot pronounce the Urdu sounds that occur in Perso-Arabic loan words: q (unvoiced uvular plosive), x (unvoiced velar fricative), G (voiced velar fricative), and some final consonant clusters, while Urdu speakers replace the n (retroflex nasal) of Hindi by n, and have trouble with many Hindi consonant clusters.

Naim does not think it helps learners to begin with Hindi and Urdu together. Those who seek a command of the written language, he says, might as well learn the conventions exclusive to Urdu from the beginning.

Thus there are many learned and differing views on whether Hindi and Urdu are one or two languages, but nothing has been computationally proved, to the best of our knowledge. Our work demonstrates computationally that Hindi and Urdu share a grammar, but that the lexicons diverge hugely beyond the basic and general registers. Our as yet first experiments already give preliminary estimates to questions like 'How much do Hindi and Urdu differ in the lexicons?'.

**Overview** Section 6.2 describes Grammatical Framework, the tool used in this experiment, and Section 6.3 lists what we report. Section 6.4 describes the Hindi and Urdu resource grammars, some differences between them, and how we cope with these differences. Section 6.5 presents the general and domain-specific lexicons used in this experiment. Evaluation results are given at the ends of Sections 6.4 and 6.5. Section 6.6 provides context and wraps up.

This paper uses an IPA style alphabet, with the usual values and conventions. Retroflexed sounds are written with a dot under the letter; t, d, and r (a flap) are common to Hindi and Urdu, while n and s occur in Sanskritised Hindi (though many dialects pronounce them n and  $\check{s}$ ). The palatalised spirant  $\check{s}$  and aspirated stops, shown thus:  $k^{h}$ , are common to Hindi and Urdu. A macron over a vowel denotes a long vowel, and  $\tilde{}$ , nasalisation. In Hindi and Urdu, e and o are always long, so the macron is dropped. Finally, we use  $\tilde{n}$  to mean the nasal homorganic with the following consonant.

## 6.2 Background: Grammatical Framework

Grammatical Framework (GF) [Ranta, 2004] is a grammar formalisim tool based on Martin Löf's [Martin-Löf, 1982] type theory. It has been used to develop multilingual grammars that can be used for translation. These translations are not usually for arbitrary sentences, but for those restricted to a specific domain, such as tourist phrases or school mathematics.

### 6.2.1 Resource and Application Grammars in GF

The sublanguages of English or Hindi, say, that deal with these specific domains are described respectively by the (English or Hindi) *application grammars* Phrasebook (Caprotti et al 2010, [Ranta et al., 2012] and MGL

[Caprotti and Saludes, 2012]. But the English Phrasebook and English MGL share the underlying English (similarly for Hindi). The underlying English (or Hindi) syntax, morphology, predication, modification, quantification, etc., are captured in a common general-purpose module called a *resource grammar*.

Resource grammars are therefore provided as software libraries, and there are currently resource grammars for more than twenty five languages in the GF resource grammar library [Ranta, 2009b]. Developing a resource grammar requires both GF expertise and knowledge of the language. Application grammars require domain expertise, but are free of the general complexities of formulating things in English or Hindi. One might say that the resource grammar describes how to speak the language, while the application grammar describes what there is to say in the particular application domain.

#### 6.2.2 Abstract and Concrete Syntax

Every GF grammar has two levels: abstract syntax and concrete syntax. Here is an example from Phrasebook.

- 1. Abstract sentence: PQuestion (HowFarFrom (ThePlace Station)(ThePlace Airport))
- 2. Concrete English sentence: How far is the airport from the station?
- Concrete Hindustani sentence: sţešan se havāī addā kitnī dūr hæ?

( اسٹیشن سے ہوائی اڈا کتنی دور ہے؟ , ? (स्टेशन से हवाई अड्डा कितनी दूर है? )

4. Hindustani word order: station from air port how-much far is?

The abstract sentence is a tree built using functions applied to elements. These elements are built from categories such as questions, places, and distances. The concrete syntax for Hindi, say, defines a mapping from the abstract syntax to the textual representation in Hindi. That is, a concrete syntax gives rules to linearize the trees of the abstract syntax.

Examples from MGL would have different abstract functions and elements. In general, the abstract syntax specifies what categories and functions are available, thus giving language independent semantic constructions.

Separating the tree building rules (abstract syntax) from the linearization rules (concrete syntax) makes it possible to have multiple concrete syntaxes for one abstract. This makes it possible to parse text in one language and output it in any of the other languages.

Compare the above tree with the resource grammar abstract tree for "How far is the airport from the station?" to see the difference between resource and application grammars:

PhrUtt NoPConj (UttQS (UseQCl (TTAnt TPres ASimul) PPos (QuestIComp (CompIAdv (AdvIAdv how\_IAdv far\_Adv)) (DetCN (DetQuant DefArt NumSg) (AdvCN (UseN airport\_N) (PrepNP from\_Prep (DetCN (DetQuant DefArt NumSg) (UseN station\_N) )))))) NoVoc

## 6.3 What we did: build a Hindi GF grammar, compare Hindi/Urdu

We first developed a new grammar for Hindi in the Grammatical Framework (GF) [Ranta, 2011] using an already existing Urdu resource grammar [Shafqat et al., 2010]. This new Hindi resource grammar is thus the first thing we report, though it is not in itself the focus of this paper.

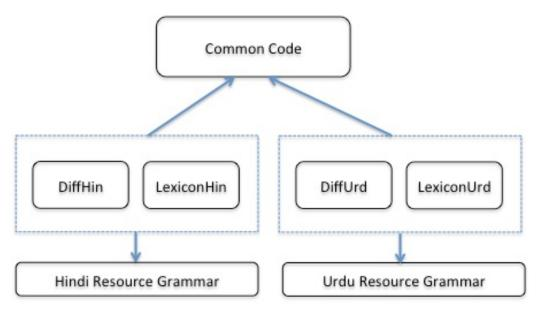


Figure 6.1: Hindi/Urdu Functor.

We used a functor style implementation to develop Hindi and Urdu resource grammars, which makes it possible to share commonalities between two grammars. Figure 6.1 gives a picture of this implementation style. Most of the syntactic code resides in the 'common code box', and the minor syntactical differences (discussed in Section 6.4) are placed in each of the 'DiffLang box'. Each resource grammar has its own lexicon. This mechanically proves that Hindi and Urdu share a grammar and differ almost only in the lexicons.

We evaluated our claim by (1) porting two application grammars to Hindi and Urdu: MGL, a mathematical grammar library for school mathematics [Caprotti and Saludes, 2012], and a Phrasebook of tourist sentences [Ranta et al., 2012], (2) randomly producing 80 abstract trees (40 from each of the Phrasebook, and MGL), (3) linearizing them to both Hindi and Urdu, and finally checking them either for correctness, or badness (see Section 6.6 for results).

## 6.4 Differences between Hindi and Urdu in the Resource Grammars

We started from the script based GF resource grammar for Urdu, and adapted it for Hindi almost entirely just by re-coding from Urdu to Hindi script. A basic test vocabulary accompanies the resource grammars, and this was changed as needed: it turned out that Hindi and Urdu differ up to 18% even in this basic vocabulary. Section 6.5 deals with the application lexicons.

We do not give any implementation details of these resource grammars in this paper, as the interesting bits can be found in [Shafqat et al., 2010]. But we describe below resource level differences between Hindi/Urdu, and strategies to deal with them.

## 6.4.1 Morphology

Every GF resource grammar provides a basic test lexicon of 450 words, for which the morphology is programmed by special functions called lexical paradigms. Our Hindi morphology simply takes the existing Urdu morphology and re-codes it for the Devanagari script. Lexical differences mean that the morphologies are not identical; e.g., Hindi sometimes uses a simple word where Urdu has a compound word, or vice-versa. But there are no patterns that occur in only one of the languages, so the test lexicon for Hindi works with few problems.

We could in principle implement the subtle morphological differences noted in [Naim, 1999], but we ignored them. That these differences are minor is shown by the fact that our informants find the resulting Hindi entirely normal.

## 6.4.2 Internal Representation: Sound or Script?

The translation of "How far is the airport from the station?" was written in IPA, representing the sound of the Hindi/Urdu. It sounds identical in the two languages, and thus we could label it 'Hindustani'. An obvious approach to writing grammars for Hindi/Urdu from scratch would be to represent the languages internally by sound, so that we would get just one grammar, one shared lexicon, and differentiated lexicons only for those words that sound different in Hindi and Urdu. For output, we would then map the IPA to the Hindi or Urdu script.

But we were starting from [Shafqat et al., 2010], which uses an internal representation based on written Urdu. It would be a fair sized task to redo this in terms of speech, though the result would then be immediately re-usable for Hindi and might also help capture similarities to other South Asian languages. We reserve this re-modelling for future work.

So, in the present work, we changed the Urdu grammar to a Hindi grammar merely by replacing written Urdu by written Hindi. This script change was also done for the basic lexicon, though here some words were indeed different even spoken. Our parallel grammars therefore give no indication that Hindi and Urdu often sound identical.

One compensating advantage is that script-based representations avoid spelling problems. Hindi-Urdu collapses several sound distinctions in Persian, Arabic and Sanskrit. A phonetic transcription would not show these collapsed distinctions, but the orthography does, because Urdu faithfully retains the spelling of the original Perso-Arabic words while representing Sanskrit words phonetically, while Hindi does the reverse. Each language is faithful to the sources that use the same script. We see that it will not be entirely trivial to mechanically go from a phonetic representation to a written one.

Obviously, the more the Hindi and Urdu lexicons overlap, the more the wasted effort in the parallel method. But as we shall see, the lexicons deviate from each other quite a bit. We have designed an augmented phonetic representation that keeps track of spelling, for use in a remodelled grammar.

#### 6.4.3 Idiomatic, Gender and Orthographic Differences

In addition to spelling, Hindi and Urdu also have orthographic differences, not often remarked. Indeed some apparently grammatical differences result from in fact idiomatic, gender or orthographic differences.

For example, the lexicon might translate the verb "to add" as "joṛnā" in Hindi, and as "jame karnā" in Urdu. The imperative sentence "add 2 to 3"

would then be rendered "do ko tīn se joro" in Hindi, and "do ko tīn mē jame karo" in Urdu. But the choice between the post-positions "se" and "mē" is determined not by different grammars for Hindi and Urdu, but by the post-positional idiom of the chosen verb, "jornā" or "jame karnā", as can be seen because either sentence works in either language.

A gender difference appears with "war", rendered in Urdu as "larāī" (fem.). This word works in Hindi as well, but has more a connotation of "battle", so we chose instead "sañg<sup>h</sup>arṣ" (masc.). The shift from feminine to masculine is driven by the choice of word, not language.

Orthographic differences next. "He will go" is "vo jāegā" in both languages; in writing, (वह जाएगा, (وہ جائے گا), the final "gā" (गा, ڭ) is written as a separate word in Urdu but not in Hindi. Similarly, "we drank tea" is "hamne cāy pī" in both languages, but in writing, (हमने चाय पी, پی), the particle "ne" (ने, نے ) is written as a separate word in Urdu but not in Hindi.

These differences were handled by a small variant in the code, shown below. To generate the future tense for Urdu, the predicate is broken into two parts: finite (fin) and infinite (inf). The inf part stores the actual verb phrase (here "jāe"), and the fin part stores the copula "gā" as shown below.

#### VPFut=>fin=(vp.s! VPTense VPFutr agr).fin; inf=(vp.s! VPTense VPFutr agr).inf

For Hindi, these two parts are glued to each other to make them one word. This word is then stored in the inf part of the predicate and the fin part is left blank as shown below.

VPFut=>fin=[]; inf=Prelude.glue ((vp.s! VPTense VPFutr agr).inf) ((vp.s! VPTense VPFutr agr).fin)

Similarly in the ergative "hamne cāy pī" ("we drank tea"), Urdu treats "ham" and "ne" as separate words, while Hindi makes them one. We used for Urdu, NPErg => ppf ! Obl ++ "ne" and for Hindi, NPErg => glue (ppf ! Obl) "ne".

## 6.4.4 Evaluation and Results

#### With external informants

As described earlier, we randomly generated 80 abstract trees (40 from each of the Phrasebook, and MGL), linearized them to both Hindi and Urdu. These linearizations were then given to three independent informants.

They evaluated the Hindi and Urdu translations generated by our grammars. The informants found 45 sentences to be correct in both Hindi and Urdu. The other sentences were found understandable but failed grammatically - in exactly the same way in both Hindi and Urdu: nothing the informants reported could be traced to a grammatical difference between Hindi and Urdu. For this paper, the point is that all 80 sentences, the badly translated as well as the correctly translated, offer mechanical confirmation that Hindi and Urdu share a grammar.

We note for the record that the 35 grammatical failures give a wrong impression that the grammar is only "45/80" correct. In fact the grammar is much better: there are only a handful of distinct known constructs that need to be fixed, such as placement of negation and question words, but these turn up repeatedly in the evaluation sentences.

A result that has not been the focus of this paper is that we greatly improved the Urdu grammar of [Shafqat et al., 2010] while developing the Hindi variant. Errors remain, as noted above.

#### With internal informants

The second author is a native Urdu speaker, while the first speaks Hindi, though not as a native. With ourselves as internal informants, we could rapidly conduct several more extensive informal evaluations. We looked at 300 Phrasebook sentences, 100 MGL sentences, and 100 sentences generated directly from the resource grammars. We can confirm that for all of these 500 English sentences, the corresponding Urdu and Hindi translations were understandable and in conformance with Urdu and Hindi grammar (barring the known errors noted by the external informants).

We note particularly that randomly generated MGL sentences can be extremely involuted, and that the Hindi and Urdu translations had the same structure in every case.

## 6.5 The Lexicons

As we noted in Section 6.1, Urdu has a standard form, but Hindi does not, though official Hindi increasingly tends to a Sanskritised form. Hindustani itself counts as 'Hindi', and is a neutral form, but has only basic vocabulary, a complaint already made in [Chand, 1944]. So to go beyond this, Hindi speakers have to choose between one of the higher forms. Elementary mathematics, for example, can be done in Hindustani or in Sanskritised Hindi, attested by the NCERT books [NCERT, 2012], or in English-ised Hindi, which can be

heard at any high school or university in the Hindi speaking regions.

We arbitrated the choice of Hindi words thus: when we had sources, such as the NCERT mathematics books or a government phrase book, we used those. Otherwise, we used [Snell and Weightman, 2003] and [Jha et al., 2001] to pick the most popular choices.

## 6.5.1 The general lexicon

Out of 350 entries, our Hindi and Urdu lexicons use the same word in 287 entries, a fraction of 6/7 which can easily be changed by accepting more Urdu words as Hindi' or by avoiding them. We note in passing that the general lexicon is any case often tricky to translate to Hindi-Urdu, as the cultural ambience is different from the European one where GF started, and which the test lexicon reflects. Many words ("cousin", "wine", etc.) have no satisfactory single equivalents, but these lexical items still help to check that the grammars work.

#### 6.5.2 The Phrasebook lexicon

This lexicon has 134 entries, split into 112 words and 22 greetings. For 92 of the words, the Hindi and Urdu entries are the same; these include 42 borrowings from English for names for currencies, (European) countries and nationalities, and words like "tram" and "bus". So Hindi and Urdu share 50 of 70 native words, but differ on 20, including days of the week (except Monday, "somvār" in both Hindi and Urdu). The greetings lexicon has 22 entries, most of which are hard to translate. "Good morning" etc. can be translated though they are often just "hello" and "bye". Greetings are clearly more culture dependent: Hindi and Urdu differ in 17 places.

An example not in the Phrasebook drives home the point about greetings: airport announcements beginning "Passengers are requested ..." are rendered in Hindi as "yātriyõ se nivedan hæ ..." (यात्रियों से निवेदान है) and in Urdu as "musāfirõ se guza:riš kī jātī hæ ..." (यात्रियों से निवेदान है) and in Urdu , which suggests that Hindi and Urdu have diverged even in situations almost tailored for 'Bazaar Hindustani'!

#### 6.5.3 The Mathematics lexicon

Our MGL lexicon, for use with high school mathematics, has 260 entries. Hindi and Urdu differ on 245 of these. The overlapping 15 include function words used in a technical mathematical sense, "such that", "where", and so on. As examples of the others, here are some English words with their Hindi and Urdu equivalents in parentheses: perpendicular (lañb लंब, amūd عمود), right-angled (samkoṇ समकोण, qāyam zāvī قائم زاوى), triangle (trib<sup>h</sup>uj तिभुज, mašallaš مثلث), hypotenuse (karṇ कर्ण, vitar وتر), vertex (šīrṣ शीर्ष, rās راس).

This total divergence comes about because Urdu borrows mathematical terms only from Perso-Arabic, and Hindi, only from Sanskrit. There would be more overlap in primary school, where Hindi uses more Hindustani words, but the divergence is already complete by Class 6. The parallel English, Hindi and Urdu texts [NCERT, 2012], from which we got the list above, show that the grammar of the Hindi and Urdu sentences continue to be identical modulo lexical changes, even when the lexicons themselves diverge totally.

Since it often happens in mathematics that every Hindi content word is different from its Urdu counterpart, the languages are mutually unintelligible. Even function words can differ. Either "yadi" or "agar" can mean "if" in Hindi, but the Sanskrit "yadi" is often chosen for reasons of stylistic unity with the Sanskrit vocabulary. Urdu never uses "yadi".

#### More on Hindi mathematical terms

Our Hindi words were taken mostly from the NCERT books, which particularly in the later classes use Sanskritised Hindi. They make good use of the regular word-building capacity of Sanskrit. For example, "to add" is "jornā" in the lower classes, but "addition" becomes "yog" in the higher classes. This allows constructs like (yogātmak, additive), which is like (guṇātmak, multiplicative), (bhāgātmak, divisive) and so on.

One might think the NCERT books overly Sanskritised, but it is hard to find other solutions, short of massive code switching between English and Hindi. NCERT books are widely used all over India. We have no sales figures for the NCERT mathematics books in Hindi, but there are not many widely available alternatives. If Hindi is to become a language for mathematics, these books might be a major lexical source.

## 6.5.4 Contrast: the converging lexicons of Telugu/Kannada

Hindi and Urdu make a very unusual pair, agreeing so completely at the base and diverging so much immediately after. Related languages usually go the other way. An example is the pair Telugu/Kannada, two South Indian languages.

Telugu/Kannada do not share a base lexicon, and so are mutually unintelligible for everyday use, unlike Hindi/Urdu.

But at higher registers, where Hindi/Urdu diverge, Telugu/Kannada converge. So where a Hindi speaker listening to technical Urdu would understand the grammar but not the content words, the Telugu speaker listening to technical Kannada would recognise all the content words but not the grammar.

For mathematics, Telugu/Kannada use a Sanskrit-based lexicon essentially identical to that of Hindi. We do not list the exact Telugu and Kannada versions, but do note that the convergence Hindi-Telugu-Kannada would be improved by deliberate coordination. For completeness, we mention that a smaller part of the higher vocabulary, mostly administrative terms, is shared with Urdu.

Further, Telugu/Kannada are in fact grammatically close, so a Telugu speaker who knows no Kannada would need only a brief reminder of grammar and a basic lexicon to read mathematics in Kannada—the mathematical terms would be familiar. A hypothetical "Scientific Kannada for Telugu Speakers" need only be a slim volume. It is the general reading in Kannada that would need a bigger lexicon. This parallels the situation of an English speaking scientist trying to read French—the scientific reading is easier!

But for a Hindi-speaking scientist trying to read Urdu, it is the everyday texts that are easier, not the scientific ones.

## 6.5.5 Summary of lexical study

Our figures suggest that everyday Hindi and Urdu share 82% of their vocabulary, but this number drops if we move to a specific domain: for tourist phrases, to 69%, and for very technical domains, such as mathematics, to a striking 8%.

An English speaker who knows no mathematics might hear mathematics in English as built of nonsense words that function recognizably as nouns, adjectives, verbs and so on. This is how mathematics in Urdu would sound to a Hindi speaking mathematician (and the other way around), even though Hindi and Urdu share a base lexicon and the grammar.

The mathematics lexicons of Hindi, Telugu and Kannada suggest that a Sanskrit based vocabulary makes a powerful link across India. That vocabulary also makes Urdu the odd language out amongst Indian languages, despite its close relation to Hindi.

## 6.6 Discussion

Our results confirm that Hindi and Urdu share a grammar, but differ so much in vocabulary (even for travel and primary school) that they are now different languages in any but the most basic situation. With the various linguistic, cultural and political factors obtaining in India and Pakistan, a good guess is that the languages will diverge further.

A regular Sanskrit base for Hindi technical terms would cement this divergence from Urdu, but would give Hindi a more usual convergent relationship with other Indian languages, differing at the everyday level but coming together at higher registers. Indeed this situation might argue for Sanskritised Hindi as a national language, because for non-native Indian speakers this may be easier to understand than Hindi with more Perso-Arabic words.

[Paauw, 2009] says "Indonesia, virtually alone among post-colonial nations, has been successful at promoting an indigenous language as its national language." Pakistan may have similarly solved its national language problem, with a parallel situation of Urdu being the native language of a minority. A difference is that Urdu already has rich lexical and word-building resources, whereas Bahasa Indonesia did not. So the *Istilah* committee has over the decades standardised hundreds of thousands of terms. India does not need that many new terms, since it too has a rich shared lexical resource in Sanskrit, one that moreover has tremendous word-building capacity. But a standardising committee may help, since often the same Sanskrit word is used in different ways in different Indian languages. A standard pan-Indian lexicon for technical terms would allow for ease of translation, and might spur the usability of all Indian languages for science and technology.

#### Future Work

We hope to develop our Phrasebook and MGL tools, aiming for practical use. We also need to fix the remaining errors in our grammars, to do with continuous tenses, word order for some questions and negations, and the translation of English articles. Fixing these might be non-trivial. We have stated two other goals, to rebuild our resource grammars on a phonetic basis, and to do a progressive mathematics lexicon. We have started work on this last, which we believe will show an increasing divergence between Hindi and Urdu as we go to higher classes. The NCERT books are available in both Hindi and Urdu, so we have a ready made source for the lexicons.

Currently, popular articles and TV programs that need advanced vocabulary (e.g., music competitions or political debates) in Hindi take the terms needed from English, Urdu and Sanskrit sources, though these elements sit uncomfortably together, at least as of now. More examples are worth studying.

#### Acknowledgements

We thank our informants Anurag Negi, Vinay Jethava, and Azam Sheikh Muhammad for their painstaking comments.

Our paper originally used French and English as an example of the usual relationship: shared technical vocabulary but differing everyday words. We thank one of our anonymous referees for pointing out that we should rather take a pair closer to home - they suggested Malay-Indonesian [Paauw, 2009], but we chose Telugu-Kannada both because the first author speaks these and because we can link them to Hindi via Sanskrit.

## Chapter 7

# **Application Grammars**

As described in previous chapters, there are two types of GF grammars: *Resource Grammars* and *Application Grammars*. The resource grammars can be used as libraries to build the application grammars. In this chapter, we describe how we have added support for different Indo-Iranian languages in three already existing GF application grammars: the MOLTO Phrasebook, the Mathematics Grammar Library (MGL), and the Attempto Controlled English (ACE) grammar.

## 7.1 The MOLTO Phrasebook

The MOLTO Phrasebook [Ranta et al., 2012] is a multilingual application grammar that can translate touristic phrases between 20 natural languages. This application grammar shows practically, how one can use the GF resource grammar library to quickly develop a multilingual application grammar for high quality translations. The grammar uses the GF's core concept of one abstract and multiple parallel concrete grammars for multilingualism, which in principle does not put any limit on the number of languages it can support. Initially the grammar supported 14 languages, but now this number has reached to 20. In this section, we show how one can add support for new languages using the respective language resource grammars.

The Phrasebook abstract grammar has a total of 42 categories and 290 functions. Out of these functions, 160 are lexical constants or canned phrases, while the remaining ones are syntactical constructions. To add support for a new language means to write the concrete representation of those categories and functions defined in the abstract grammar. Initially this looks like a hard task, but actually it is a lot simpler than it looks for the following reasons:

1. The linearizations of around 34 categories, and 88 functions are shared among different languages using *functors*. This means these linearizations need not to be rewritten for a new language. Few of these linearizations are:

```
lincat
    Phrase = Text ;
    Greeting = Text ;
    Sentence = S ;
lin
-- Where is a hospital
WherePlace place = mkQS (mkQCl where_IAdv place.name) ;
-- Where are you
WherePerson person = mkQS (mkQCl where_IAdv person.name) ;
```

However, this does not always work and there is a possibility that some of those implementations are language-dependent. In that case, there is a way to exclude such implementation from the shared code and override them with the language-dependent versions.

2. There are many constructions which might need only the lexical replacements. For example consider the following implementation: -- I know/I don't know/Does she know AKnow p = mkCl p.name (mkV "know") ;

For any new language, replacing the lexical constant "know" with the language-specific string might work. At least for Urdu the following lexical replacement worked:

AKnow p = mkCl p.name (mkV "جاننا") ;

3. The implementation of many of the other language-dependent syntactical constructions is possible using the resource grammar library (RGL) functions, which means these implementations need not to be written from scratch and RGL can assist.

Despite the above mentioned reasons, adding support for a new language might not be that straightforward. The reason is that there are many syntactical constructions (e.g. predication rules, question constructions etc.), which are language dependent and hence can not be shared, and for which simple lexical replacements are not enough. Sometimes, it might require a considerable effort to get them right. Consider the following construction:

QWhatAge : Person -> Question ; -- how old are you

This is a typical example of a language-dependent construction and different languages treat it differently. In Urdu this construction will be treated in the sense of ("how much age you have"," تَپ كى عمر كتنى ہے"), and is implemented as follows:

```
QWhatAge p = mkQS (mkQCl howMuch_IAdv (mkNP p (mkN "عمر"
feminine)));
```

The lexical paradigm 'mkN' takes the lemma and the gender of the noun (عمر), o:mar,age) as arguments and builds a noun. The resource grammar API's function mkNP takes the 'Person' and the noun (عمر), o:mar,age) and builds a noun phrase. This noun phrase is then passed to the API's function mkQC1 together with the integrative adverb 'how much', which builds the required clause. Even though the construction is very language dependent, the important point is that it is still possible to build it using the RGL functions and that the abstract syntax can be preserved.

We have added support for Hindi, Urdu and Persian in the Phrasebook using the corresponding language resource grammars and building the constructions from scratch where ever necessary. Figure 7.1 shows the touristic phrase 'where is a hospital' and its translations in Hindi, Persian, and Urdu.

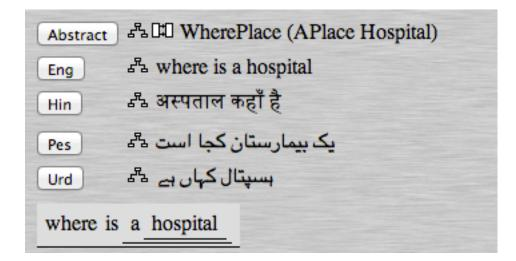


Figure 7.1: The Phrasebook Demo

# 7.2 MGL: The Mathematics Grammar Library

The mathematics grammar library (MGL) [Caprotti and Saludes, 2012] is an application grammar for translating mathematical expressions between different languages. The starting point of this library was the WebAlt<sup>1</sup> grammar, which has been extended and re-structured for better maintenance. There are many new constructions, and at the moment it has support for 13 natural languages including Bulgarian, Catalan, English, Finnish, French, German, Hindi, Italian, Polish, Romanian, Spanish, Swedish and Urdu. The grammar consists of approximately 36 categories, and around 275 functions covering a wide range of arithmetic constructions related to general arithmetic, algebra, geometry, logic, sets etc. The grammar also has a lexicon of around 250 arithmetic terms. We have added support for Urdu and Hindi in this library. Figure 7.2 shows the translation of the proposition 'the sum of X and Y is equal to Z' in 15 different languages including Hindi and Urdu. (visit http://www.grammaticalframework.org/demos/mathbar/ for a live demo)

# 7.3 The ACE Grammar

The Attempto<sup>2</sup> Controlled English (ACE) is a controlled natural language. It is a subset of natural English language and, by principle, is supposed to

 $<sup>^{1}</sup>$ http://www.webalt.net/index\_eng.html

<sup>&</sup>lt;sup>2</sup>http://attempto.ifi.uzh.ch/site/

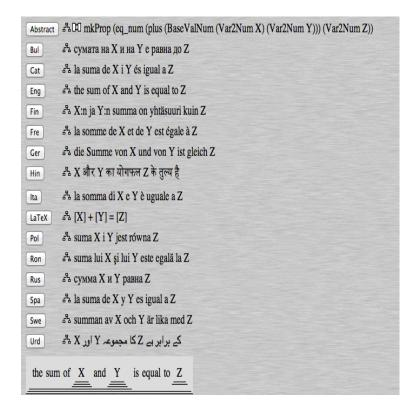


Figure 7.2: The MGL demo

be unambiguous. In an experiment [Angelov and Ranta, 2009], a GF application grammar was developed to show how GF can be used for controlled language implementations. The result of the experiment was a multilingual GF grammar, consisting of approximately 26 categories and 121 functions. This grammar can be used to translate the ACE documents between any of the five languages including English, French, Finnish, German, and Swedish. We have added support for Urdu, making it the sixth language in total. The grammar now has support for 15 languages, and have been used to implement a multilingual semantic wiki [Kaljurand and Kuhn, 2013].

# Chapter 8

# Towards an Arbitrary Text Translator

In this chapter, we describe our experiments to develop a wide-coverage arbitrary text translator. We propose different translation pipelines that use resource grammars and wide-coverage GF lexicons to translate arbitrary text. We also give baseline evaluation results of our system and compare it with Google translate. The main result is that with few limitations, our system can beat Google translate for under-resource languages like Urdu.

# 8.1 Introduction

Machine translation methods can be broadly classified into linguistic-based and non-linguistic-based translation paradigms [Dorr et al., 1998]. The linguistic based paradigms rely heavily on linguistic theories, and use wellgrounded principles of morphology, syntax and semantics. Even though they are old-fashioned, they are closest to classical theories and philosophical view of natural languages. The rule-based, lexical-based, knowledge-based, and constraint-based machine translation systems lie in this category.

The non-linguistics based translation paradigms, on the other hand, rely on the availability of a vast amount of machine readable linguistic data (i.e. dictionaries, monolingual and bilingual parallel text corpora etc.), the processing capabilities of modern-age computers, and advanced machine learning algorithms. In the recent years, they have been in-fashion and hot research topics in the area of machine translation. As a result, there exist state of the art machine translation systems, like Google translate, which uses parallel text and statistical methods to translate text from one language to other. Example-based and neural-network-based machine translation systems are the other examples of the non-linguistic paradigm.

Both of the these paradigms have their own advantages and disadvantages. If we put them on an accuracy versus coverage graph, the linguisticbased approaches reside high on the quality axes, while the non-linguisticbased approaches reside high on the coverage axes. In the past there have been a lot of debate, and people from either side have been arguing to prove the superiority of their techniques. The fact of the matter is that both of these paradigms offer some unique advantages, and have limitations at the same time (a comparison between SMT and RBMT is given in [Thurmair, 2004]). This has forced the people from two different schools of thought to come close to each other resulting into a third approach: hybrid translation paradigm. This approach is under active development, and a number of experiments [Ahsan et al., 2010, Grishman and Kosaka, 1992, Carbonell et al., 1992] have been reported previously.

In one way of hybridization, one of the two approaches (i.e. linguistic and non-linguistic) is used as a principle translation technique, while the other is used to overcome the shortcomings of the main approach. An example is the use of linguistic rules and full-form lexicons in the statistical machine translation (SMT) systems. In this example, SMT is the principle translation technique, while linguistics rules and full-from lexicons are used to solve the data sparse issue.

Grammatical Framework (GF) [Ranta, 2004] is a grammar formalism tool and is suitable to build rule-based natural language processing (NLP) ap-

plications. GF provides a library of a set of parallel resource grammars [Ranta, 2009b] to assist its developers. GF and its resource grammar library were not originally designed for open-domain machine translation, but in the recent past the coverage of its resource grammars and its processing speed has grown to a level, where one can think about open-domain machine translation. However, for that, there are a number of challenges in-front including syntactic and lexical disambiguation. GF uses Parallel Multiple Context Free Grammars (PMCFG) [Seki et al., 1991, Ljunglöf, 2004] for parsing and suffers with syntactic ambiguity – one of the known issues with Context Free Grammars (CFG). Since natural languages are ambiguous, it is not surprising that for a sentence of length, say 20 tokens, the parser can return hundreds and even thousands of possible parse trees. How to disambiguate these trees (i.e. how to find the best possible syntactic analysis of a given sentence under a given CFG?). The usual way is to use statistics. This means, for open-domain machine translation in GF, one needs to think in terms of a hybrid approach, where the grammars can be used for parsing, and statistics can be used for disambiguation. Recently, the GF parser was extended to do syntactic disambiguation using a statistical model built from the Penn Treebank data [Angelov, 2011]. In this chapter, we describe our recent experiments for arbitrary text translation in GF, and also give directions for future work.

# 8.2 Our Recent Experiments

In GF, the translation works in a way analogous to compilers. The source language parser returns an abstract syntax tree which is then linearized to a target language. This means that there are two major translation phases: *parsing* and *linearization*. We did two rounds of experiments to discover issues related to each of the two phases, and to evaluate the systems. However, we also report a third round to deal with a more general issue of word-sense disambiguation (WSD). Let's start with round 1.

## 8.2.1 Round 1

In this round, we did not consider issues related to parsing, but concentrated only on the linearization phase. We took a set of around 2000 GF trees, which were produced by converting the Penn Treebank trees to GF format [Angelov, 2011]. The advantage of using the pre-parsed set was that these trees were guaranteed to be correct, and we did not need to take care of the parsing issues. We linearized this set of trees to German, Hindi and Urdu

Translation System	BLEU	WER	PER	TER
Google	0.31	0.56	0.43	0.53
GF	0.34	0.61	0.51	0.59

Table 8.1: The English-Hindi evaluation results for in-grammar sentences.

using their resource grammars and wide coverage lexicons. The evaluation results are given in the following subsections.

#### Evaluation

For the purpose of evaluation, a random set of 100 sentences was selected, and then two candidate translations were produced: one by using the GF translation system, and the second by Google. To avoid any biasing a random mixture of 100 translations (50 from GF, and the other 50 from Google) was given to informants, who were native speakers of the underlying language, for corrections. The corrected translations returned by the informants were used as a gold-standard. The two candidate translations were evaluated against the gold-standard using an automatic on-line evaluation tool: Asiya [Giménez and Màrquez, 2010]. The evaluation results are given in the following subsections for each of the language pairs:

#### **English-Hindi**

Table 8.1 shows different evaluation scores for the English-Hindi pair. We can see that our baseline translation system got better<sup>1</sup> BLEU scores than Google.

#### English-German

Table 8.2 shows evaluation scores for English-German pair. Google translations are better than GF, probably due to the rich amount of training data. Note that, also in GF system, the BLEU scores for German are better than the other languages. This has probably to do with the higher quality of the German grammar due to its long history of use in GF applications.

#### English-Urdu

For a different set of 30 random sentences – long sentences compared to the sentences used for English-Hindi, and English-German evaluations, the

<sup>&</sup>lt;sup>1</sup>Of course, the comparison with Google translate is not fair, because we are evaluating the systems on in-grammar sentences using pre-parsed sentences.

Translation System	BLEU	WER	PER	TER
Google	0.63	0.25	0.19	0.23
GF	0.50	0.31	0.30	0.31

Table 8.2: The English-German evaluation results for in-grammar sentences.

Translation System	BLEU	WER	PER	TER
Google	0.22	0.71	0.49	0.65
GF	0.34	0.57	0.37	0.51

Table 8.3: The English-Urdu evaluation results for in-grammar sentences.

evaluation results for the English-Urdu pair are given in Table 8.3. The GF system is better than the Google system. The Goolge translations for Urdu are not very impressive, probability because of the unavailability of huge amounts of machine readable parallel data for English-Urdu pair.

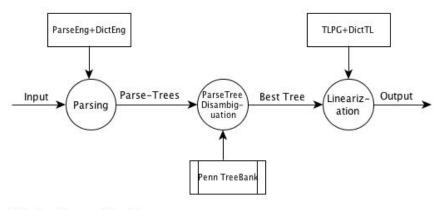
#### Summary of Round 1

The BLEU scores in this round were very encouraging, not only competitive but better than Google translate for English-Hindi, and English-Urdu pairs. This suggests that we have an arbitrary text translator 'almost for free' from already existing resource grammars. But, let's first consider the second round of experiments before making such claims.

## 8.2.2 Round 2

Figure 8.1. shows the translation pipeline for this round. The architecture is hybrid, and it uses the Resource Grammar Library (RGL) of GF as the syntax and semantics component, a statistical model built from the Penn Treebank data for parse-tree disambiguation, and wide-coverage GF dictionaries as lexical components. Internal GF resources (e.g. resource grammars and dictionaries) are shown in rectangles while the external component (i.e. PennTreebank) is shown in double-stroked rectangle.

The input is parsed using an extended version of the English resource grammar (i.e. ParseEng in Figure 8.1) and a comprehensive English dictionary (i.e. DictEng in Figure 8.1). In cases where the input is syntactically ambiguous the parser returns more than one parse-trees. These trees are disambiguated using the statistical model. Finally, the best tree is linearized to a target language using an extended version of the target language resource grammar (i.e. TLPG in Figure 8.1) and its lexicon.



TLPG : Target Language Parse Grammar

Figure 8.1: The translation pipeline.

There were a couple of issues in this phase including parsing speed and robustness. Let's first see how we deal with them for our current experiments, which is followed by the evaluation results.

- **Parsing Speed:** The parser sometimes takes very long time for long sentences, so we restricted our experiments to the sentences with length <=15 tokens.
- Robustness: The parser supports limited robustness and returns meta variables (i.e. '?') for the unknown tokens. In a parse tree these meta variables can appear both at the leaf nodes (i.e. lexical entries) or at the higher positions (i.e. function names). The GF linearizer, however, does not fully support partial parse-trees. The linearizer returns a linearization only if a tree has meta variables at the leaf node positions, but not if a tree has meta variables at a function name position. For these experiments, we considered only successfully linearized trees.

#### Evaluation

We took a set of 100 sentences (each with a length  $\leq =15$  tokens), parsed it and linearized it to Urdu. 60 sentences out of these 100 sentences were successfully linearized (as explained in the previous section, the trees with meta variables at the position of function names are not supported). Table 8.4 gives our first results (here we give only the BLEU scores). If we compare the base-line BLEU scores (i.e. r1 in the Table 8.4) with the BLEU scores

Rounds	GF	Google
r1:Base Line	0.0232	0.1675
r2:After Lexical Filling	0.0339	0.1665
r3:After Construct Filling	0.0344	0.1665
r4:After Removing Meta Variables	0.0342	0.1665
r5:After Symbols Scripts Changed	0.0424	0.1665
r6:After Better Lexical Choices	0.0574	0.1665

Table 8.4: The English-Urdu evaluation results

of round 1, we can see a considerable difference. Round 1 suggests that GF system is better than Google for some languages, but the base-line scores in round 2 suggest it the other way around. Few initial observations and their effect on the BLEU scores are described below:

• Missing Lexical Entries: Consider the following sentence and its translation produced by the GF system.

```
Source: the savagery of the attack has shocked the
government and observers
Translation: چهاپا کا savagery عمل داری اور مبصر صد چکا ہے
```

The words that do not exist in the target language lexicon are preserved in the output e.g. 'savagery' in the above sentence. This have an effect on BLEU scores. Our scores improved from 0.023 to 0.033 (see r2 in the above table) after enriching the target language lexicon with the missing words.

- Missing Functions: If the target language grammar is missing some constructions can effect on the BLEU scores. r3 in the above table shows that the scores improved from 0.033 to 0.034 after enriching the target language grammar with the missing functions.
- Meta Variables: The GF system output might have meta variables e.g consider the following example:

Source: pakistani squad left for West Indies via Dubai and London on Saturday

Translation:

5? دستہ ویسٹ انڈیز کیلیے دوبئی اور لندن کے ذریعے ہفتے پر رخا

In this example the word 'pakistani' was not parsed and the linearizer returned a meta variable '?5'. We observed a decline in the BLEU scores

(see r4 in the above table) after removing such meta variables from the output (probably because the number of word-count difference).

- Symbols Script: In the GF system, the proper names are parsed as special symbols and are not translated. However, for Urdu at least their script should be changed. After changing the script we observed an improvement from 0.034 to 0.042 (r5 in the above table)
- Lexical Choices: Our GF Urdu lexicon was compiled from different sources and was known to have low quality and sometimes wrong one-to-one word mappings. For example in the sentence:

Translation:

5? دستہ ویسٹ انڈیز کیلیے دوبئی اور لندن کے ذریعے ہفتے پر رخا

The word 'leave' has been wrongly mapped to رخصت instead of رخصت instead of بونا in the Urdu dictionary. A manual correction of such entries improved the scores from 0.042 to 0.057.

From the above given detailed analysis and corrections, we observed an overall improvement from 0.023 to 0.057. But, we can see that there is still a considerable difference between round 1 BLEU scores and the improved round 2 BLEU scores. We did some further analysis which lead us to the following further observations.

#### **Further Observations**

• Word Sense Disambiguation: Manual inspection of the results revealed that another reason for these low BLEU scores is word sense ambiguity. For example in the sentence:

you are familiar with triangles and many of their properties from your earlier classes

The noun 'property' was translated to جائيداد, jai:da:d – in the sense of 'belongings' rather than 'characteristics'. Currently, GF system does not support any Word Sense Disambiguation (WSD). However, in our in-progress work , we have added some support for WSD. Details are given in the next round.

Source: pakistani squad left for West Indies via Dubai and London on Saturday

• Syntactic Transformations: Another issue is syntactic transformations. In an inter-lingual translation approach, when the source and target languages do not express the common meaning in the same syntactic way, structural changes are needed. As an example, consider the sentence "I have few books". The GF abstract representation for this sentence is given in Figure 8.2. If we linearise this tree to Urdu, it will

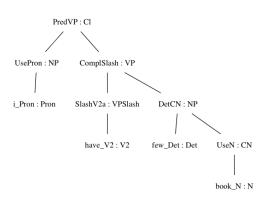


Figure 8.2: Abstract representation

produce the following translation:

میں چند کتابیں رکھتا ہوں mẽ cand kita:bẽ rak<sup>h</sup>ta: hõ

However, this is not the preferred translation. The preferred one is

میرے پاس چند کتابیں ہیں mere: pa:s cand kita:bẽ hẽ

"in my possession are few books", which needs a structural change before linearisation. For high quality translations these structural changes are important. In the current experiment, we do not perform these changes, but this is an important direction for future work.

• Choice of Prepositions: Another major issue is the choice of a proposition. For example consider the following two sentence segments:

```
Use of mobile phone by students
Taken to the hospital by ambulance
```

If we translate them to Urdu, the preferred translation for the preposition 'by' in the first sentence segment is سبے, while for the second sentence segment, the preferred translation is كے ذريعے. Our current translation system does not handle such issues.

- Word-Order Preferences: Another issue, perhaps more specific to Urdu/Hindi, is the word-order preferences in adverbial phrases. Urdu/Hindi tends to show different word-order preferences for different types of adverbs (e.g. time, place, manner etc.) in the final adverbial phrase. The followings are few observations:
  - Adverbs of time tend to come before adverbs of place. (e.g. here at 4-o-clock, "ca:r baje: yahã")
  - Adverbs of manner tend to come after the adverbs of time and place. (e.g. here at 4-o-clock happily, "ca:r baje: yahã khuxi: se:")
  - Several adverbs of the same kind are ordered bigger to smaller.
     (e.g. every evening at 4-o-clock, "ro:z xa:m ca:r baje:".

Our current implementation does not distinguish between different types of adverbs, and hence does not reflect such preferences.

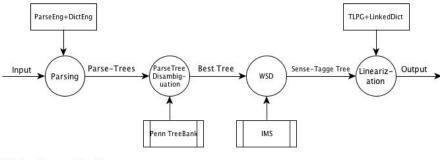
 Stylistic and Idiomatic Issues: There are many stylistic and idiomatic issues that need to be handled to produce a realistic translation in many cases. For example consider the phrase "an evening of music". The syntactic translation of this phrase to Urdu will produce "موسيقى", which is perhaps acceptable but not realistic. The realistic translation will require a syntactic transformation from "an evening of music" to "music-gathering" before translation. Similarly, the translation of idiomatic expressions is another issue.

## 8.2.3 Round 3

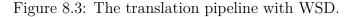
In this round, we experimented to overcome the issue of word-sense ambiguity by integrating an external word-sense disambiguation tool into our translation pipeline. Let's first see the translation pipeline for this round.

## System architecture

The translation pipeline for this round is similar to the translation pipeline of round 2 (see Figure 8.1) except that we have an extra component to deal with word sense disambiguation, and a different version of a target language lexicon is used. In Figure 8.3, IMS(It Makes Sense)[Zhong and Ng, 2010] is a word sense disambiguation tool and LinkdedDict refers to the full-sense lexicon, described in Chapter 5, of a target language.



TLPG : Target Language Parse Grammar



#### Experimental Setup and Evaluation

Our experimental setup is as follows: We took English text, as source, and translated it to a target language (Hindi in these experiments) by passing it through the translation pipeline shown in Figure 8.3. To show the effects of word-sense disambiguation and for comparison purposes, we translated the same source twice: with and without word sense disambiguation using the translation pipelines given in Figure 8.3 and 8.1 respectively.

We compared both candidate translations to find if we have gained anything or not.

Next, we give a number of example sentence with comments to show that how the full-sense lexicons improved the quality of translations, and also give some examples where it worked the other way around.

#### Hindi

1. Source Mr Baris is a lawyer in New York .

Without WSD Mr Baris New York mẽ kānūn kā pañḍit hæ

With WSD Mr Baris New York mẽ vakīl hæ

Word order Mr Baris New York in lawyer is

**Comments** kānūn kā pañḍit is "expert/teacher in law", while vakīl means "lawyer".

2. Source we don't depend on pharmaceutical companies for our support

Without WSD ham auṣad<sup>h</sup>īya sahyōgī par hamāre b<sup>h</sup>araņ pōṣaŋ ke liye nahĩ nirte hã.

- With WSD ham auṣad<sup>h</sup>īya kañpanī par hamāre nirvāh vyay ke liye nahĩ ūte hữ.
- Word order We pharmaceutical companies on our subsistence expenditure for not ??? do
- **Comments** sahyōgī means "company" in the sense of "colleagues", nirvāh vyay means "subsistence expenditure", while b<sup>h</sup>araņ pōṣaņ means "weight bearing". The penultimate word in both versions is nonsense, and the lexicons need to be debugged.
- 3. Source you may recall that a triangle is also a polygon
  - $\begin{array}{c} {\bf Without \ WSD \ tum \ "recall \ may" \ ho \ ki \ trayengl \ "also" \ bahub^huj} \\ {\bf ha} \end{array}$
  - With WSD tum smaran kar sakte ho ki trikon b<sup>h</sup>ī bahub<sup>h</sup>uj hæ

Word order You recall do can that triangle also polygon is

**Comments** The version without WSD has several missing words. The WSD version of "recall" is not idiomatic, but understandable.

#### 4. Single words

- (a) (human) right. Without WSD: dakṣiṇ right (not left), WSD: ad<sup>h</sup>ikār.
- (b) security (of person). Without WSD: rnpatr (as in commercial paper), WSD: surakṣā
- (c) property (in law) Without WSD: d<sup>h</sup>an (means "wealth"), WSD: sampatti.
- (d) nationality (as citizenship). Without WSD: rāṣṭrīytā (could mean 'nationalism"), WSD: rāṣṭriktā.
- (e) comment. Without WSD: mat prakaț (announce opinion), WSD: țīkā țippaņī (commentary)
- (f) pair (of socks). Without WSD: pati-patni (married couple), WSD: yugm

## 8.3 Future Directions

• One can try to improve the quality of lexicons, our observation is that the major bottleneck in getting high quality translations is the quality of lexicons.

- Better ways to do word-sense disambiguation need to be explored and one should try to integrate it within GF translation system, rather than doing it as a post-processing step.
- The current syntactic disambiguation in GF is based on context-free probabilities. For better syntactic disambiguation, one can try to use context-dependent probabilities and the structural preferences given in Collins Generative Models of Parsing [Collins, 1997]. As an experiment, we implemented and used the Collins first model, with some adjustments, as a post-processor to re-rank the trees returned by our current disambiguation model. We witnessed some improvements, but the results are not mature enough to be reported here.
- One can try to use statistics to deal with the issue of preposition choices. The probabilities of using a particular proposition with a particular word can be calculated from training data, and then can be used in the translation system.
- One needs to find a way to deal with the stylistic issues and the translation of idiomatic expressions to produce more realistic translations.

#### Specific to Hindi/Urdu

• One can try to categorize the adverbs into time, place, manner etc. and deal with the word-order preferences issue. One way to do it is to have an extra field in the linearization of the adverb category to store information about its type. Later, this information can be used to adjust different word-order preferences in the construction of the final adverbial phrase.

# Appendix A

# Hindi and Urdu Resource Grammars Implementation

# A.1 Modular view of a Resource Grammar

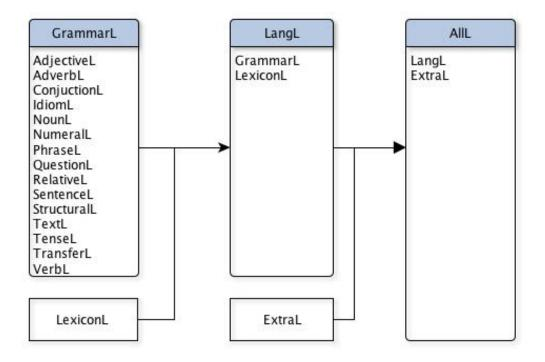


Figure A.1: Modular view of a Resource Grammar

GF provides a module system to support the division of labour. Figure A.1 shows different modules of a resource grammar. The three main modules are GrammarL, LangL, and AllL, where L stands for a three character ISO language code (e.g. 'Hin' for Hindi, 'Urd' for Urdu). A small description of each of these modules follows:

- The module GrammarL is further composed of 15 modules. Each of these 15 modules, except StructuralL, TransferL and TenseL, belongs to one of the GF resource grammar's syntactical categories, and contains construction rules specific to that particular category. The StructuralL module contains structural words (i.e. closed categories e.g. prepositions, determiners, quantifiers), TransferL defines experimental transfer rules (e.g 'active2passive'), and TenseL defines GF resource grammar library's tense system.
- The GrammarL module is combined with the lexical module LexiconL to build the LangL module. The LexiconL module has lexical entries

which are provided as a test lexicon with each resource grammar.

• LangL and ExtraL are then combined to produce a final module AllL. The ExtraL module contains language specific constructions, which are not accessible through the common resource grammar API, but can be accessed directly from this module.

# A.2 Functor Style Implementation of Hindi and Urdu Resource Grammars

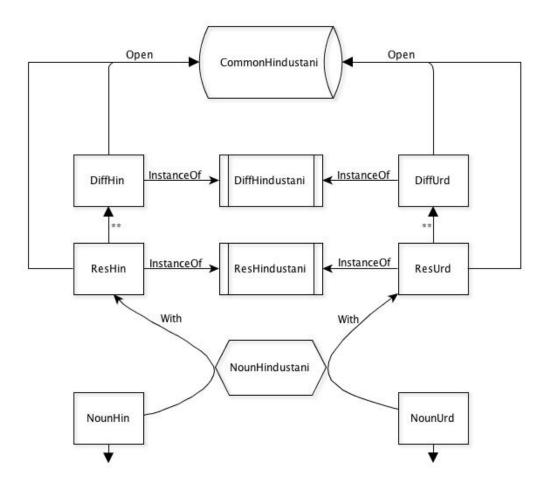


Figure A.2: Implementation of Hindi/Urdu Noun-Phrases through a Functor

Hindi and Urdu resource grammars have been implemented through a *func*tor, which makes it possible to share the common code. The advantage of using *functors* is that they reduce the efforts required to implement a new language, and can also ease the task of bug fixing and maintenance. In the case of Hindi-Urdu, about 94% of the code was shared, and the implementation time reduced from months to days.

All syntactic modules were implemented through *functors* using the same principle, but here we briefly describe the development of Hindi/Urdu noun phrases only. Figure A.2 shows relationship between different modules diagrammatically, while their brief description follows.

## NounHindustani–Functor

```
incomplete concrete NounHindustani of Noun =
  CatHindustani ** open CommonHindustani, ResHindustani, Prelude in {
    lin
    DetCN det cn = {
        s = \\c => detcn2NP det cn c det.n ;
        a = agrP3 cn.g det.n
        };
.......
}
```

The keyword incomplete (in the above code) declares NounHindustani<sup>1</sup> module to be a *functor*.

## NounUrd–Concrete Module

```
concrete NounUrd of Noun = CatUrd ** NounHindustani with
  (ResHindustani = ResUrd) ;
```

This module defines the concrete grammar NounUrd of the abstract grammar Noun using the ResUrd instance of the ResHindustani interface.

## NounHin–Concrete Module

```
concrete NounHin of Noun = CatHin ** NounHindustani with
  (ResHindustani = ResHin);
```

<sup>&</sup>lt;sup>1</sup>We are using the term *Hindustani* to refer to the Hindi/Urdu base grammar

This module defines the concrete grammar NounHin of the abstract grammar Noun using the ResHin instance of the ResHindustani interface.

### **ResHindustani**–Interface

```
interface ResHindustani =
   DiffHindustani ** open CommonHindustani, Prelude, Predef in {
```

param

The ResHindustani interface extends the DiffHindustnai interface (note the extension operator \*\*). This module contains definitions of all *parameters* and *operations* that are used to implement different syntactic rules of a resource grammar. For example, in the above code keyword param declares two parameters (i.e. RAgr and RCase) for the agreement and case features of a relative clause, while the keyword oper defines an operation (i.e. np2pronCase) for the construction of different noun-phrase cases. Note that the ergative case of a noun phrase is build using the function 'addErgative' which takes the ergative case marker, represented by the constant nE, and the direct or oblique case as arguments. These arguments are concatenated in the case of Urdu, but are glued together in the case of Hindi (see the DiffHin, and DiffUrd instances for more details). This shows how the differences between these two languages are implemented.

### **ResHin–Instance**

```
instance ResHin of ResHindustani =
   DiffHin ** open CommonHindustani, Prelude, Predef in {};
```

The ResHin is an instance of the ResHindustani interface. It is an extension of the DiffHin, which is an instance of the DiffHindustani interface.

### **ResUrd**–Instance

```
instance ResUrd of ResHindustani =
    DiffUrd ** open CommonHindustani, Prelude, Predef in {};
```

The **ResUrd** is an instance of the **ResHindustani** interface. It is an extension of the **DiffUrd**, which is an instance of the **DifHindustani** interface.

## **DiffHindustani–Interface**

```
interface DiffHindustani = open Prelude in {
 oper
  addErgative : Str -> Str -> Str ;
  copula : CTense -> Number -> UPerson -> Gender -> Str ;
  raha : Gender -> Number -> Str ;
  cka : Gender -> Number -> Str ;
 hw : UPerson -> Number -> Str ;
 hwa : Agr -> Str ;
  conjThat : Str ;
 kwd : Str ;
 ky : Str ;
 ka : Str ;
  agr : Str ;
  awr : Str ;
  jn : Str ;
  js : Str ;
  jw : Str ;
 kw : Str ;
 mt : Str ;
 nE : Str ;
```

```
nh : Str ;
sE : Str ;
nE : Str ;
hE : Str ;
mein : Str ;
na : Str ;
nahen : Str ;
xayad : Str ;
kya : Str ;
}
```

The DiffHindustani interface contains the declarations of those operations whose implementation is different for Hindi and Urdu. These include some lexical items (e.g. ka, ky, awr etc.) that are used in the syntax part, and also the following syntax functions:

- addErgative : Str -> Str -> Str: The ergative-case constructor.
- copula : CTense -> Number -> UPerson -> Gender -> Str: The copula constructor.
- raha : Gender -> Number -> Str: The auxiliary verb 'raha:'.
- cka : Gender -> Number -> Str: The auxiliary verb 'cuka:'.
- hw : UPerson -> Number -> Str: The auxiliary verb 'ho'.
- hwa : Agr -> Str: The auxiliary verb 'hua:'.

## **DiffHin–Instance**

The DiffHin instance defines the Hindi version of those *operations* defined in the DiffHindustani interface. The implementation of some of these operations follows.

```
<Masc,Pl> => "रहे"; -- rahe
          <Fem, > => "रही" -- rahi:
          };
cka : Gender -> Number -> Str = g,n ->
         case <g,n> of {
          <Masc,Sg> => "चुका"; -- cuka:
          <Masc,Pl> => "चुके"; -- cuke
          <Fem, > => "चुकी" -- cuki:
          };
agr = "गर" ; -- agar
awr = "और" ; -- aur
ky = "की" ; -- ki:
ka = "का" ; -- ka:
jn = "जिन" ; -- jin
js = "जिस" ; -- jis
jw = "जो" ; -- jo
kw = "को" ; -- ko
mt = "मत" ; -- mat
nE = "ने" ; -- ne
nh = "न" ; -- na:
sE = "से" ; -- se
hE = "हे" ; -- hæ
kwd = "ख़्द" ; -- xud
nahen = "नहीं" ; -- nahĩ
xayad = "शायद" ;-- ša:yad
kya = "क्या" ; -- kya:
mein = "में" ; -- mẽ
```

}

Note in the operation addErgative, the two string arguments are glued using the predefined 'glue' operator. This is different in Urdu where the *ergative* case marker is used as a separate word.

### **DiffUrd**–Instance

Here we can see that the *addErgative* operation concatenates its two string arguments using the concatenation operator '++' as opposed to the 'glue' operator in DiffHin.

```
instance DiffUrd of DiffHindustani =
    open CommonHindustani, Prelude in {
oper
addErgative s1 s2 = s1 ++ s2 ;
raha : Gender -> Number -> Str = g,n \rightarrow
          case <g,n> of {
            <Masc,Sg> => "ربا"; -- raha:
            <Masc,Pl> => "رہے"; -- rahe
           <Fem,_> => "ربى" -- rahi:
           };
  cka : Gender -> Number -> Str = g,n ->
           case <g,n> of {
            <Masc,Sg> => "چکا"; -- cuka:
            <Masc,Pl> => "چکے"; -- cuke
            -- uki: "چکی" <= </pre>
           };
  agr = "اگر" ; -- agar
  awr = "اور"; -- aur
 ky = "کی" ; -- ki:
 ka = "'≤" ; -- ka:
  jn = "جن" ; -- jin
  js = "جس" ; -- jis
 jw = "جو" ; -- jo
 kw = "≥e" ; -- ko
 mt = "مت" ; -- mat
 nE = "نے" ; -- ne
 nh = "יט" ; -- na:
 sE = "سبے" ; -- se
 hE = ", -- hæ
```

```
kwd = "خود" ; -- xud
nahen = "نہیں" ; -- nahĩ
xayad = "شاید" ; -- ša:yad
kya = "کیا" ; -- kya:
mein = "میں" ; -- mẽ
```

## CommonHindustani–Resource Module

The CommonHindustani module contains the definitions which are common to both Hindi and Urdu. The code given below defines the structure of a verb phrase (i.e. VPH) and a noun phrase (i.e. NP), and their presence in this module means that they are shared among Hindi and Urdu resource grammars.

```
resource CommonHindustani =
    ParamX ** open Prelude, Predef in {
 oper
  VPH = {
            : VPHForm => {fin, inf : Str} ;
      s
      obj : {s : Str ; a : Agr} ;
      subj : VType ;
      comp : Agr => Str;
      inf : Str;
      ad : Str;
      embComp : Str ;
      prog : Bool ;
      cvp : Str ;
      };
   NP : Type = {s : NPCase => Str ; a : Agr} ;
. . . . . . . . . .
. . . . . . . . . .
}
```

# Appendix B

# Resource Grammar Library API

# Introduction

This appendix lists important Resource Grammar Library API's lexical and syntactical constructions with examples in seven languages: English, Hindi, Nepali, Persian, Punjabi, Sindhi, and Urdu. These examples have been automatically generated using the corresponding resource grammars. We have used the same scripts that were used to produce the GF Resource Grammar Library Synopsis<sup>1</sup> document with suitable changes for a paper-based version.

## Explanations

Category	Explanation	Example	
А	one-place adjective	warm	
A2	two-place adjective	divisible	
AP	adjectival phrase	very warm	
AdA	adjective-modifying adverb	very	
AdN	numeral-modifying adverb	more than	
AdV	adverb directly attached to verb	always	
Adv	verb-phrase-modifying adverb	in the house	
Ant	anteriority	simultaneous, anterior	
CAdv	comparative adverb	more	
CN	common noun (without determiner)	red house	
Card	cardinal number	seven	
Cl	declarative clause, with all tenses	she looks at this	
Comp	complement of copula, such as AP	very warm	
Conj	conjunction	and	
Det	determiner phrase	those seven	
Digits	cardinal or ordinal in digits	1,000/1,000th	
IAdv	interrogative adverb	why	
IComp	interrogative complement of copula	where	
IDet	interrogative determiner	how many	
IP	interrogative pronoun	who	
Imp	imperative	look at this	
Interj	interjection	alas	
Ν	common noun	house	
N2	relational noun	son	
N3	three-place relational noun	connection	
NP	noun phrase (subject or object)	the red house	
Num	number determining element	seven	
Numeral	cardinal or ordinal in words	five/fifth	
Ord	ordinal number (used in Det)	seventh	
PConj	phrase-beginning conjunction	therefore	
PN	proper name	Paris	
Phr	phrase in a text	but be quiet please	
Pol	polarity	positive, negative	
Predet	predeterminer (prefixed Quant)	all	
Prep	preposition, or just case	in	
Pron	personal pronoun	she	
QCl	question clause, with all tenses	why does she walk	
QS	question	where did she live	
Quant	quantifier ('nucleus' of Det)	this/these	
RCl	relative clause, with all tenses	in which she lives	
RP	relative pronoun	in which	

RS	relative	in which she lived
S	declarative sentence	she lived here
~		
SC	embedded sentence or question	that it rains
Subj	subjunction	if
Temp	temporal and aspectual features	past anterior
Tense	tense	present, past, future
Text	text consisting of several phrases	He is here. Why?
Utt	sentence, question, word	be quiet
V	one-place verb	sleep
V2	two-place verb	love
V2A	verb with NP and AP complement	paint
V2Q	verb with NP and Q complement	ask
V2S	verb with NP and S complement	tell
V2V	verb with NP and V complement	cause
V3	three-place verb	show
VA	adjective-complement verb	look
VP	verb phrase	is very warm
VPSlash	verb phrase missing complement	give to John
VQ	question-complement verb	wonder
VS	sentence-complement verb	claim
VV	verb-phrase-complement verb	want
Voc	vocative or "please"	my darling

# Lexical Categories

 $A, A2, N, N3, N3, V, VA, VS, VQ, VV, V2, V2A, V2S, V2Q, V2V, V3 \ are \ lexical \ categories \ and \ their \ constructors \ are \ given \ in \ the \ lexical \ paradigms \ at \ the \ end \ of \ the \ appendix.$ 

# Syntax Rules and Structural Words

Source 1: ../src/api/Constructors.gf Source 2: ../src/abstract/Structural.gf

# AP - adjectival phrase

Function	Туре	Example
mkAP	$A \rightarrow AP$	Eng: warm
		Hin: गरम
		Nep: तातो
		Pes: گرم
		Pnb: III
		Snd: گرم
		Urd: گرم
mkAP	A -> NP -> AP	Eng: warmer than Paris
		Hin: पैरिस से गरम
		Nep: पेरिस भन्दा तातो
		گرم تر از پاریس :Pes
		Pnb: پیرس توں تتا
		Snd:
		پیرس سے گرم :Urd

mkAP	AP -> VP -> AP	Eng: she is ready to sleep
		Hin: वह सोने को तैयारू है
		Nep: उनी सुत्न तयार छिन्
		آو آماده خوابیدن است :Pes
		Pnb:
		Snd:
		وہ سونے کو تیار ہے :Urd
mkAP	$AdA \rightarrow A \rightarrow AP$	Eng: very old
		Hin: बहुत बूढ़ा
		Nep: धेरै बुढो
		Pes: خیلی پیر
		بہت ہوڈا Pnb:
		تمام پورڈھی :Snd
		Urd: بہت ہوڑھا
mkAP	AdA -> AP -> AP	Eng: very very old
IIIKAI		Hin: बहुत बहुत ब्हु
		Nep: धेरै धेरै बुढो
		Pes: خیلی خیلی پیر
		بہت بوڈا Pnb: بہت بوڈا
		تمام تمام پوڙھي :Snd
		بہت بہت بوڑھا :Urd
mkAP	$Conj \rightarrow AP \rightarrow AP \rightarrow AP$	Eng: old or young
		Hin: बूढ़ा या जवान
		Nep: बुढो अथवा जवान
		Pes: پیر یا جوان
		بوڈا یا جوان Pnb:
		پوژهی یا جوان Snd:
		بوژها یا جوان :Urd
mkAP	Conj -> ListAP -> AP	Eng: old , big and warm
		Hin: बूढ़ा , बड़ा और गरम
		Nep: बुढो , ठुलो र तातो
		پیر بزرگ و گرم :Pes
		بوڈا وڈا تے نتا :Pnb
		پوڙهي وڏو ۽ گرم :Snd
		بوژها بژا اور گرم :Urd
mkAP	Ord -> AP	Eng: oldest
		Hin: सब से बूढ़ा
		Nep: सबभन्दा बुढो
		Pes: پیر ترین
		Pnb: بوڈا
		Snd: پوڙهي
		سب سے بوڑھا :Urd
mkAP	$CAdv \rightarrow AP \rightarrow NP \rightarrow AP$	Eng: as old as she
		Hin: इतना बूढा जितना वह
		Nep: उनी जत्तीकै बुढो
		به آندازه ی او پیر Pes: به آندازه ی او پیر
		ایناں بوڈا جناں او Pnb: ایناں بوڈا جناں او
		جيعن پُوڙهي جهڙو هوع :Snd
		Urd: اتنا بوڑھا جتنا وہ
	•	

# AdA - adjective-modifying adverb

Function         Type         Example           almost_AdA         AdA         Eng: almost red           Hin: तक्ररीवन लाल         Nep: झण्डै रातो           Pes: نمویا کرزاهه         Pes: نمویا کرزاهه           guite_Adv         AdA         Eng: quite           quite_Adv         AdA         Eng: quite           Hin: काफ़ी         Nep: एकदम           Pes: نمویا کرزهو:         Phb: حلوی کی گره           Quite_Adv         AdA         Eng: quite           Hin: काफ़ी         Nep: एकदम           Pes: نمویا کرزهو:         Phb: حلوی کی گره           Jone         Yemath           Pes: نمویا کرزه         Phb: حلوی کی گره           Yemath         Pes: که محلوی           Yemath         Pes: کم محلوی           Yemath         Pes: کی کی کره           Yemath         Pes: محلوی کره           Yemath         Pes: کی کره           Yemath	Ever et i en	The second	E
Hin: तकरीबन लाल         Nep: झण्डै रातो         Pes: تقريباً لال         Phb: القريباً لال         Phb: القريباً لال         Phb: التقريباً لال         Phb: التقريباً لال         quite_Adv         AdA         Eng: quite         Hin: काफ़ी         Nep: एकदम         Pes: المالي         Phb: المالي         Phb: प्रेकदम         Pes: المالي         Phb: المالي         AdA         Eng: cowarm         Hin: बहुत गरम         Nep: पनि तातो         Pes: المالي         Nep: पनि तातो         Pes: المحمد         الله: बहुत गरम         Nep: थेरे तातो         Nep: धेरे तातो		* -	-
Nep: झण्डै रातो         تقریباً قرمز         Pnb: تقریباً لال         Pnb: کمٹو کری گاڑھو         Snd: تقریباً لال         quite_Adv       AdA         Eng: quite         Hin: काफ़ी         Nep: एकदम         Pes: کہام السہ         کاملی         Pnb: کاملی         Nep: एकदम         Pes: کہام السہ         Yery_AdA         AdA         Eng: very warm         Hin: बहुत गरम         Nep: एकप्र क्रातो         Nep: एकदम         Pes: کہام السہ         Yery_AdA	almost_AdA	AdA	
Pes: تقريباً قرمز         inflict تقريباً لال         Phb: التقريباً لال         Snd: كمثو كرى كارتمو         guite_Adv       AdA         Eng: quite         Hin: काफ़ी         Nep: एकदम         Pes: كيام السح         كاملاً         Pnb: كاملاً         فاملاً         Pho: تقريباً لال         Yery_AdA         AdA         Eng: very warm         Hin: बहुत गरम         Nep: प्रेत रातो			
Pnb: التقريبا لال       تقريبا لال         Snd: تقريبا لال       Snd: تقريبا لال         quite_Adv       AdA       Eng: quite         Hin: काफ़ी       Nep: एकदम         Nep: एकदम       Pes: كامل         Pnb: حامث       Snd: تحامث         Urd: עול       Yapata         Very_AdA       AdA         Eng: very warm       Hin: बहुत गरम         Nep: प्रेन तातो       Pes: 'प्रभा'         Nep: धेरै तातो       Nep: धेरै तातो			
Snd: تقریبا لال       کمٹو کری گاڑھو         quite_Adv       AdA       Eng: quite         Hin: काफ़ी       Nep: एकदम         Pes: گاملاً       کامل السہ         کام السہ       Snd: کامل کے         Snd: مالسہ       کامل السہ         Very_AdA       AdA         Eng: very warm       Hin: बहुत गरम         Nep: प्रक्रा       אות         Very_AdA       AdA         Eng: very warm         Hin: बहुत गरम         Nep: धेरै तातो			
urd: التقريبا لال       تقريبا لال         quite_Adv       AdA       Eng: quite         Hin: काफ़ी       Nep: एकदम         Nep: एकदम       Pes: أحاض الله         Phb: حام السح       Snd: أحاض الله         Jurd: تحام الله       Phb: حام الله         Jurd: تحام الله       British         too_AdA       AdA         Hin: बहुत गरम         Nep: पमि तातो         Pes: جهت خلی گرم         Phb: الله         بهت : الماله         Yery_AdA         AdA         Eng: very warm         Hin: बहुत गरम         Nep: धेरै तातो			
quite_Adv       AdA       Eng: quite         Hin: काफ़ी       Nep: एकदम         Nep: एकदम       Pes: كامل <sup>2</sup> Snd: كهام <sup>2</sup> لسد       Snd: تفاصرة         يدن       Urd: يدن         Urd: نامور       Urd: تفاصرة         too_AdA       AdA         Hin: aदुत गरम         Nep: पनि तातो         Pes: نامور         Yery_AdA         AdA         Eng: very warm         Hin: aदुत गरम         Nep: धेरै तातो			گھٹو کری ڳاڙھو :Snd
Image: Too_AdA       Hin: काफ़ी         Nep: एकदम         Pes: كهام السح         Snd: كهام السح         Edux         Urd: خاموش         Urd: خاموش         Urd: خاموش         too_AdA         AdA         Eng: too warm         Hin: aद्दत गरम         Nep: पनि तातो         Pes: من         دیمی تا         Urd: من         بیمت گرد         Very_AdA         AdA         Eng: very warm         Hin: बद्दत गरम         Nep: धेरै तातो			Urd: تقريبا لال
الحادية العادة Nep: एकदम Pes: كاملا Snd: كاملا Urd: تحاموش Urd: تحاموش Urd: تحاموش Urd: تحاموش Hin: aदुत गरम Nep: पनि तातो Pes: بہت تتا Pnb: تجامی گرم Snd: بیحد گرم Pnb: بیت گرم Very_AdA AdA Eng: very warm Hin: aदुत गरम Nep: धेरै तातो	quite_Adv	AdA	Eng: quite
العاملاتين Pres: كيام السي Snd: كيام السي Urd: خاموش Urd: خاموش Hin: बहुत गरम Nep: पनि तातो Pes: محمد تقا Pnb: حيلى گرم Snd: محمد Pnb: بيحد گرم Snd: محمد Pnb: بيحد گرم Snd: محمد Pnb: بيحد مو Snd: محمد Nep: urd Hin: बहुत गरम Nep: धेरै तातो			Hin: काफ़ी
ل العني كيام السيم كيام Snd: خاموش Urd: خاموش Urd: خاموش Hin: बहुत गरम Nep: पनि तातो Pes: محت تنا Pnb: خيلى گرم Snd: محت تنا Urd: محت بوت Very_AdA AdA Eng: very warm Hin: बहुत गरम Nep: धेरै तातो			Nep: एकदम
لان الان			Pes: كاملاً
لان الان			Pnb: کہام آسہ
خاموش Urd: خاموش too_AdA AdA Eng: too warm Hin: बहुत गरम Nep: पनि तातो Pes: مہت تنا Pnb: خیلی گرم Snd: مہت تیا Urd: مہت گرم very_AdA AdA Eng: very warm Hin: बहुत गरम Nep: धेरै तातो			
Hin: बहुत गरम         Nep: पनि तातो         Pes: حيلى گرم         Pnb: جهت تنا         Snd: بيحد گرم         Urd: بيحد گرم         بهت گرم         Very_AdA         AdA         Eng: very warm         Hin: बहुत गरम         Nep: धेरै तातो			
الا الحيث المالي المحتقد المالي المحتقد المالي المحتقد المالي المحتقد المالي المحتقد المحتف المحتقد المحتف المحتفي المحتفي المحتف المحتفي المحتفي المحتفي المحتف المحتفي المحتفي المحتفي المحتف المحتفي المحت	too_AdA	AdA	Eng: too warm
الا الحيث المالي المحتقد المالي المحتقد المالي المحتقد المالي المحتقد المالي المحتقد المحتف المحتقد المحتف المحتفي المحتفي المحتف المحتفي المحتفي المحتفي المحتف المحتفي المحتفي المحتفي المحتف المحتفي المحت			Hin: बहुत गरम
ہمت تتا بیحد گرم :Snd Urd: ہیحد گرم very_AdA AdA Eng: very warm Hin: बहुत गरम Nep: धेरै तातो			Nep: पॅनि तातो
ہمت تتا بیحد گرم :Snd Urd: ہیحد گرم very_AdA AdA Eng: very warm Hin: बहुत गरम Nep: धेरै तातो			
بہت گرم: very_AdA AdA Eng: very warm Hin: बहुत गरम Nep: धेरै तातो			
بہت گرم: very_AdA AdA Eng: very warm Hin: बहुत गरम Nep: धेरै तातो			بیحد گرم :Snd
very_AdA AdA Eng: very warm Hin: बहुत गरम Nep: धेरै तातो			
Hin: बहुत गरम Nep: धेरै तातो	very_AdA	AdA	
Nep: धेरै तातो			Hin: बहत गरम
حيبى درم ١٠٥٠ ا			خیلی گرم :Pes
بہت تتا Pnb:			
تمام گرم :Snd			
بہت گرم 'Urd:			

# AdN - numeral-modifying adverb

Function	Trees	Example
	Type	Example
almost_AdN	AdN	Eng: almost eight
		Hin: तक़रीबन आठ
		Nep: झण्डै आठ
		تقريباً هشت :Pes
		تقريبا ائھ Pnb: تقريبا ا
		گھٹو کری اٺ Snd:
		تقريبا آئھ Urd: تقريبا آ
at_least_AdN	AdN	Eng: at least eight
		Hin: कम से कम आठ
		Nep: कमसेकम आठ
		حداقل هشت :Pes
		کم توں کم اٹھ :Pnb
		گھٽ مي گھٽ اٺ .Snd
		کم از کم آٹھ :Urd
at_most_AdN	AdN	Eng: at most eight
		Hin: ज़्यादा से ज़्यादा आठ
		Nep: बढीमा आठ
		حداکثر هشت :Pes
		زیادہ توں زیادہ اٹھ Pnb: زیادہ توں زیادہ ا
		گھٹی کان گھٹو اٺ Snd:
		زیادہ سے زیادہ آٹھ :Urd

mkAdN	CAdv -> AdN	Eng: more than eight
		Hin: आठ से ज़्यादा
		Nep: भन्दा बढी आठ
		بیشتر از هشت :Pes
		نالوں ہور اٹھ :Pnb
		سان گڏ وڌيک اٺ :Snd
		ائٹھ سے زیادہ :Urd

# ${\rm AdV}$ - adverb directly attached to verb

Function	Type	Example
always_AdV	AdV	Eng: always
		Hin: हमेशा
		Nep: सधैँ
		Pes: همیشه
		Pnb: ہمیشہ
		Snd: همیشه
		urd: ہمیشہ

# Adv - verb-phrase-modifying adverb

Function	Туре	Example
everywhere_Adv	Adv	Eng: everywhere
		Hin: हर जगह
		Nep: जाता ततै
		اهر جا :Pes
		Pnb: بر تھاں
		Snd: هر هنڌ
		Urd: ہر جگہ
here7from_Adv	Adv	Eng: from here
		Hin: यहाँ से
		Nep: यहाँ बाट
		Pes: اينجا
		Pnb: ايتھوں
		Snd: هيڏانهن
		Urd: یہاں سبے
here_Adv	Adv	Eng: here
		Hin: यहाँ
		Nep: यहाँ
		Pes: اينجا
		Pnb: ايتھے
		Snd: هتى
		Urd: يہاں
mkAdv	$A \rightarrow Adv$	Eng: warmly
		Hin: गरम
		Nep: तातो गरी
		Pes: گرم
		Pnb: تتے
		Snd: گرم
		گرم :Urd
mkAdv	Prep -> NP -> Adv	Eng: in the house
		Hin: घर में
		Nep: घर मा
		Pes: در خانه
		Pnb: گھر وچ
		Snd: گهر ۹
		گھر میں :Urd

mkAdv	Subj $->$ S $->$ Adv	Eng: when she sleeps
		Hin: कब वह सोती है
		Nep: कहिले उनी सुत्छिन्
		وقتی که او می خوابد Pes:
		کدوں او سوندی آے :Pnb
		جڏهن هو ۶ سمهي ٿي Snd:
mkAdv	$CAdv \rightarrow A \rightarrow NP \rightarrow Adv$	Urd: جب وہ سوتی ہے Eng: more warmly than he
IIIKAUV	$CAUV \rightarrow A \rightarrow NF \rightarrow AUV$	
		Hin: उस से ज़्यादा गरम
		Nep: उ भन्दा बढी तातो
		گرم بیشتر او Pes: گرم
		اونوں ہور تتے Pnb:
		هو گهڻا وڌيک گرم :Snd
		اس سنے زیادہ گرم 'Urd:
mkAdv	AdA -> Adv -> Adv	Eng: very warmly
		Hin: बहुत गरम
		Nep: धेरै तातो गरी
		خیلی گرم Pes: خیلی گرم
		بہت تتے Pnb: بہت ت
		Snd: تمام گرم
		بہت گرم :Urd
mkAdv	$Conj \rightarrow Adv \rightarrow Adv \rightarrow Adv$	Eng: here and now
		Hin: यहाँ और अब
		Nep: यहाँ र अहीले
		اینجا و حالا :Pes
		Pnb: ايتھے تے ہون
		ایسے سے ہوں :Snd: ہتی ۽ هاڻی
		یہاں اور اب :Urd
mkAdv	$Conj \rightarrow ListAdv \rightarrow Adv$	Eng: with her, here and now
		Hin: उस के साथ , यहाँ और अब
		Nep: उनी सँग , यहाँ र अहीले
		با او اینجا و حالا :Pes
		اونوں دے نال ایتھے تے ہون Pnb:
		هو سان هتی ۽ هاڻي :Snd
		اس کے ساتھ یہاں اور اب :Urd
comorrhoro Adv		
	Adv	Eng: somewhere
somewhere_Adv	Adv	Eng: somewhere
Somewhere_Adv	Adv	Eng: somewhere Hin: कहीं
Somewhere_Adv	Adv	Eng: somewhere Hin: कहीं Nep: कहीं
Somewhere_way	Adv	Eng: somewhere Hin: कहीं Nep: कहीं Pes: جايى
Somewhere Adv	Adv	Eng: somewhere Hin: कहीं Nep: कहीं Pes: جایی Pnb: کتلے
20memile16 <sup>-</sup> vdA	Adv	Eng: somewhere Hin: कहीं Nep: कहीं Pes: جایی Pnb: حتلے Snd: کتل
SOMEWIELE_ACT	Adv	Eng: somewhere Hin: कहीं Nep: कहीं Pes: جایی Pnb: کتلے
there7from_Adv	Adv Adv	Eng: somewhere Hin: कहीं Nep: कहीं Pes: جایی Pnb: حتلے Snd: کتل
		Eng: somewhere Hin: कहीं Nep: कहीं Pes: جایی Pnb: حلتی Snd: کلی Urd: کہیں پر
		Eng: somewhere Hin: कहीं Nep: कहीं Pes: جایی Snd: کتی Urd: کیر Eng: from there Hin: बहाँ से
		Eng: somewhere Hin: कहीं Nep: कहीं Pes: جایی Snd: کتی Urd: کمتی پر Eng: from there Hin: बहाँ से Nep: त्यहाँ बाट
		Eng: somewhere Hin: कहीं Nep: कहीं Pes: جایی Pnb: حلتی Snd: کلی Urd: کمیں بر Eng: from there Hin: बहाँ से Nep: त्यहाँ बाट Pes: انجا
		Eng: somewhere Hin: कहीं Nep: कहीं Pes: جایی Pnb: حلی Snd: کلی Urd: کلی Urd: کلی Eng: from there Hin: बहाँ से Nep: त्यहाँ बाट Pes: أنجا Pnb: اوتھوں
		Eng: somewhere Hin: कहीं Nep: कहीं Pes: جایی Pnb: حلک Snd: کلی Urd: کلی Urd: کلی Urd: کلی Hin: बहाँ से Nep: तरहाँ बाट Pes: أنجا Snd: اوتعوی
there7from_Adv	Adv	Eng: somewhere Hin: कहीं Nep: कहीं Pes: جایی Snd: کلے Urd: کہیں پر Urd: کہیں پر Eng: from there Hin: बहाँ से Nep: त्यहाँ बाट Pes: أنجا Snd: التعون Urd: متاز
		Eng: somewhere Hin: कहीं Nep: कहीं Pes: حلي Snd: حلي Urd: حلي النجا Eng: from there Hin: बहाँ से Nep: त्यहाँ बाट Pes: انجا Inb: انجا Eng: there
there7from_Adv	Adv	Eng: somewhere Hin: कहीं Nep: कहीं Pes: جایی Pnb: حلت کتی Snd: حتی Urd: کہیں پر Urd: کہیں پر Eng: from there Hin: वहाँ से Nep: त्यहाँ बाट Pes: اوتھوں Snd: اوتھوں Eng: there Hin: बहाँ पर
there7from_Adv	Adv	Eng: somewhere Hin: कहीं Nep: कहीं Pes: حلي Snd: حلي Urd: حلي النجا Eng: from there Hin: बहाँ से Nep: त्यहाँ बाट Pes: انجا Inb: انجا Eng: there
there7from_Adv	Adv	Eng: somewhere Hin: कहीं Nep: कहीं Pes: جایی Pnb: حلت کتی Snd: حتی Urd: کہیں پر Urd: کہیں پر Eng: from there Hin: वहाँ से Nep: त्यहाँ बाट Pes: اوتھوں Snd: اوتھوں Eng: there Hin: बहाँ पर
there7from_Adv	Adv	Eng: somewhere Hin: कहीं Nep: कहीं Pes: جایی Pnb: حلت کتلی Urd: کتی Urd: کتی Urd: کتی التب Eng: from there Hin: वहाँ से Nep: त्यहाँ बाट Pes: اوتفون Eng: there Hin: वहाँ पर Nep: त्यहाँ सम्म Pes: زنجا i
there7from_Adv	Adv	Eng: somewhere Hin: कहीं Nep: कहीं Pes: جایی Pnb: حکتے Snd: حکتی Urd: کہیں پر Urd: کہیں پر Urd: کہیں پر Eng: from there Hin: वहाँ मे Pes: اوتھوں Urd: وہاں سے Eng: there Hin: वहाँ पर Nep: त्यहाँ सम्म Pes: انجا Pnb: وہان سے Urd: انجا
there7from_Adv	Adv	Eng: somewhere Hin: कहीं Nep: कहीं Pes: جایی Pnb: حلت کتلی Urd: کتی Urd: کتی Urd: کتی التب Eng: from there Hin: वहाँ से Nep: त्यहाँ बाट Pes: اوتفوں Eng: there Hin: वहाँ पर Nep: त्यहाँ सम्म Pes: زنجا i

there_Adv	Adv	Eng: there
		Eng: there Hin: वहाँ
		Nep: त्यहाँ
		Pes: آنجا
		Pnb: اوتھے
		Snd: اتى
		Urd: وہاں

# Ant - anteriority

Function	Type	Example
anteriorAnt	Ant	Eng: she has slept
		Hin: वह सो चुकी है
		Nep: उनी सुतेकिछिन्
		او خوابیده است :Pes
		او سو گیی اے Pnb:
		هو۶ سمهیل اهی :Snd
		وہ سو چکی ہے :Urd
simultaneousAnt	Ant	Eng: she sleeps
		Hin: वह सोती है
		Nep: उनी सुत्छिन्
		او می خوابد :Pes
		او سوندی اے Pnb:
		ھو۶ سمھی ٿی :Snd
		وہ سوتی ہے :Urd

# CAdv - comparative adverb

Down at i wa	The second	El.
Function	Type	Example
as_CAdv	CAdv	Eng: as
		Hin: इतना
		Nep: जत्तीकै
		به اندازه ی :Pes
		Pnb: اينان
		جى <sup>و</sup> ن Snd:
		Urd: اتنا
less_CAdv	CAdv	Eng: less
		Hin: कम
		Nep: कम
		Pes: کمتر
		Pnb: کٹ
		Snd: گھٽ
		Urd: کم
more_CAdv	CAdv	Eng: more
		Hin: ज़्यादा
		Nep: बढी
		Pes: بیشتر
		Pnb: ہور
		Snd: وڌيک
		زیادہ :Urd

Function	Туре	Example
mkCN	$N \rightarrow CN$	Eng: house
		Hin: घर
		Nep: घर
		Pes: خانه
		گھر Pnb: گھر
		گھر Snd:
		گھر :Urd
mkCN	$N2 \rightarrow NP \rightarrow CN$	Eng: mother of the king
		Hin:
		Nep: राजा को आमा Deep - कि
		Pes: مادر پادشاه ایشار می اور
		Pnb: بادشاہ دی ماں Snd:
		بادشاہ کی ماں : Urd
mkCN	N3 -> NP -> NP -> CN	Eng: distance from this city to Paris
mkon		Hin: पैरिस का इस शहर से फ़ासला
		Nep: पेरिस देखि यो शहर सम्म को दुरी
		فاصله از این شهر تا پاریس Pes:
		Pnb:
		Snd:
		پیرس کا اس شہر سے فاصلہ :Urd
mkCN	N3 -> CN	Eng: distance
		Hin: फ़ासला
		Nep: दुरी
		Pes: فاصله
		Pnb:
		Snd:
		Urd: فاصلہ
mkCN	$A \rightarrow N \rightarrow CN$	Eng: big house
		Hin: बड़ा घर
		Nep: ठुलो घर
		خانه ی بزرگ Pes: خانه ی بزرگ
		وڈا گھر :Pnb ت گو دام
		وڏو گھر :Snd بڑا گھر :Urd
mkCN	A -> CN -> CN	Eng: big blue house
MKCN	A -> CN -> CN	Hin: बड़ा नीला घर
		Nep: ठुलो निलो घर
		Pes: خانه ی آبی بزرگ
		وڈا نیلا گھر :Pnb
		وق نيرو گھر :Snd
		لات المراجعة المراجعة المراجعة المراجعة المراجعة المراجعة (Urd: المراجعة المراجعة المراجعة المراجعة المراجعة ال
mkCN	$AP \rightarrow CN \rightarrow CN$	Eng: very big blue house
		Hin: बहुत बड़ा नीला घर
		Nep: धेरै ठुलो निलो घर
		خانه ی آبی خیلی بزرگ :Pes
		بہت وڈا نیلا گھر Pnb: بہت وڈا نیلا
		تمام وڏو نيرو گھر :Snd
		بہت بڑا نیلا گھر :Urd
mkCN	$N \rightarrow RS \rightarrow CN$	Eng: man whom she loves
		Hin: आदमी जिस को वहू प्यार करती है
		Nep: मान्छे जो लाई उनी माया गर्छिन्
		مردی که او دوست دارد Pes:
		بندہ جن نوں او پیار کردی اے Pnb: اٹری نیر میں میں جب کے جب اس
		ماڻھو جنھن سان ھو۶ عشق کري ٿي : ا
		ادمی جس کو وہ پیار کرتی ہے :Urd

## CN - common noun (without determiner)

mkCN	$CN \rightarrow RS \rightarrow CN$	Eng: old man whom she loves
		Hin: बूढ़ा आदमी जिस को वहू प्यार करती है
		Nep: बुढो मान्छे जो लाई उनी माया गछिन्
		مرد پیری که او دوست دارد :Pes
		بوڈا بندہ جن نوں او پیار کردی اے Pnb:
		پوڙهي ماڻهو جنهن سان هو۶ عشق کري ٿي Snd:
		بوڑھا آدمی جس کو وہ پیار کرتی ہے Urd:
mkCN	N -> Adv -> CN	Eng: house on the hill
		Hin: पहाड़ पर घर
		Nep: घर पहाड मा
		جانه ی روی تیه Pes: خانه ی روی تیه
		گھر پاڑی اتے Pnb: گھر پاڑی اتے
		گھر ٹکری مٿان : گھر ٹکری مٿان
		پہاڑی پر گھر
mkCN	$CN \rightarrow Adv \rightarrow CN$	Eng: big house on the hill
IIIKON	$ON \rightarrow Auv \rightarrow ON$	
		Hin: पहाड़ पर बड़ा घर None, उन्हों घर प्रचार पर
		Nep: ठुलो घर पहाड मा
		خانه ی بزرگ روی تپه Pes: مانا می بزرگ روی ت
		وڈا گھر پاڑی اتے Pnb:
		وڏو گھر ٽکري مٿان . Snd: وڏو گھر
		پہاڑی پر بڑا گھر :Urd
mkCN	$CN \rightarrow VP \rightarrow CN$	Eng: reason to sleep
		Hin: सोने की वजह
		Nep: सुत्न लाइ कारण
		دليل خوابيدن :Pes
		Pnb:
		Snd: سبب سمهڻ
		سونے کی وجہ Urd: سونے کی وجہ
mkCN	$CN \rightarrow SC \rightarrow CN$	Eng: reason to sleep
		Hin: सोने की वजह
		Nep: सुत्न लाइ कारण
		دليل خوابيدن Pes: دليل خوابيدن
		Pnb:
		سبب سمھڻ :Snd
		سونے کی وجہ Urd: سونے کی وجہ
mkCN	N -> NP -> CN	Eng: king John
		Hin: राजा जान
		Nep: राजा जोन
		یادشاہ جان Pes: یادشاہ جان
		بادشاہ جان Pnb: بادشاہ جان
		بادشاھ جان Snd: بادشاھ جان
		بادشام جان Urd: بادشام جان
mkCN	CN -> NP -> CN	Eng: old king John
mixon		Hin: बूढ़ा राजा जान
		Nep: बुढो राजा जोन
1		الاور الاور الاور المراجع
1		
		بوڈا بادشاہ جان Pnb: « مادشاہ جان Dra
		پوڑھی بادشاھ جان Snd: شما ایشا ہے اور بادیا
		بوڑھا بادشاہ جان :Urd

#### Card - cardinal number

Function	Type	Example
mkCard	Numeral $->$ Card	Eng: seven
		Hin: सात
		Nep: सात
		Aei: هفت
		Pnb: سىت
		Snd: سىت
		Urd: سىات

#### Cl - declarative clause, with all tenses

Function	Туре	Example
genericCl	VP -> Cl	Eng: one sleeps
-		Hin: कोई सोता है
		Nep: कोही सुत्छ
		آدم می خوابد Pes:
		کوی سوندا اے Pnb: کوی سوندا ا
		کوعی سمھی ٿو :Snd
		کوی سوتا ہے :Urd
mkCl	$NP \rightarrow V \rightarrow Cl$	Eng: she sleeps
		Hin: वह सोती है
		Nep: उनी सुत्छिन्
		او می خوابد Pes:
		او سیوندی اے Pnb:
		هو۶ سمهی ٿی :Snd
		وہ سوتی ہے Urd: وہ سوتی ا
mkCl	$NP \rightarrow V2 \rightarrow NP \rightarrow Cl$	Eng: she loves him
		Hin: वहू उस को प्यार करती है
		Nep: उनी उ लाई माया गर्छिन्
		او او را دوست دارد Pes: او او را دوست دارد
		او اونوں پیار کردی اے Pnb:
		هو۶ هو سان عشق کری ٿي Snd:
		وہ اس کو پیار کرتی ہے :Urd
mkCl	$NP \rightarrow VV \rightarrow VP \rightarrow Cl$	Eng: she wants to sleep
		Hin: वह सोना चाहती है
		Nep: उनी सुत्न चाहन्छिन्
		او می خواهد بخوابد :Pes
		او سونا چاندی اے Pnb: او سونا چاندی ا
		هو۶ سمهڻ چاهي ٿي :Snd
1.67		وہ سونا چاہتی ہے :Urd
mkCl	$NP \rightarrow VS \rightarrow S \rightarrow Cl$	Eng: she says that I sleep
		Hin: वह कहती है कि मैं सोता हूँ
		Nep: उनी भन्छिन्की म सुत्छु
		او می گوید که من می خوابم :Pes
		او کہدی آے کہ میں سوندا واں Pnb:
		هو مجوی ٿي ت مان سمھان ٿو :Snd
		وہ کہتی ہے کہ میں سوتا ہوں :Urd
mkCl	$NP \rightarrow VQ \rightarrow QS \rightarrow Cl$	Eng: she wonders who sleeps
		Hin: वह हैरान होती है कि कौन सोता है
		Nep: उनी अचम्म हुन्छिन्की को सुत्छन्
		Pes:
		او حیران ہوندی اے کہ کون سوندا اے : محمد ماہ "
		هوع هيران ٿيي ٿي ت کير سمھي ٿو :Snd اير تي کي کي ديتار
		وہ حیران ہوتی ہے کہ کون سوتا ہے Urd:

mkCl	$NP \rightarrow V2A \rightarrow NP \rightarrow A \rightarrow Cl$	Eng: she paints it red
		Hin: वह इस को लाल रंग करती है
		Nep: उनी यो लाई रातो रँग लागाउँछिन्
		او آن را قرمز رنگ می کند :Pes
		او اینوں لال رنگ کردی اے Pnb:
		هو۶ هن کی ڳاڙهو رنگ کري ٿي :Snd
		وہ اس کو لال رنگ کرتی ہے :Urd
mkCl	NP -> V2A -> NP -> AP -> Cl	Eng: she paints it red
		Hin: वह इस को लाल रंग करती है
		Nep: उनी यो लाई रातो रँग लागाउँछिन्
		او آن را قرمز رنگ می کند :Pes
		او این را لربر را محد این این ا
		هو۶ هن کی گِاڙهو رنگ کری ٿي. Snd: هو۶ هن کی گِاڙهو رنگ کری ٿي
	ND > V2C > ND > C > C	وہ اس کو لال رنگ کرتی ہے ۔ تعملہ میں ملم ملہ مترسی میں محمد ا
mkCl	$NP \rightarrow V2S \rightarrow NP \rightarrow S \rightarrow Cl$	Eng: she answers to him that we sleep
		Hin: वह उस को जवाब देती है कि हम सोते हैं
		Nep: उनी उ लाई उत्तर दिन्छिन्की हामीहरु सुत्छौँ
		او به او جواب می دهد که ما می خوابیم :Pes
		او اونوں جواب دیندی اے کہ اسی سوندے واں Pnb:
		هو۶ هو کی جواب ڏيي ٿي ت اسان سمھون ٿا Snd:
		وہ اس کو جواب دیتی ہے کہ ہم سوتے ہیں :Urd
mkCl	$NP \rightarrow V2Q \rightarrow NP \rightarrow QS \rightarrow Cl$	Eng: she asks him who sleeps
		Hin: वह उस से पूछती है कि कौन सोता है
		Nep: उनी उ सँग सोध्छिन्की को सुत्छन्
		او از او می پرسد چه کسی می خوابد :Pes
		او اونوں پچھدی اے کہ کون سوندا اے Pnb:
		هو ۶ هو کان پچی ٿي ت کير سمهي ٿو :Snd
		وہ اس سے پوچھتی ہے کہ کون سوتا ہے Urd:
mkCl	NP -> V2V -> NP -> VP -> Cl	Eng: she begs him to sleep
		Hin: वह उस से सोने की भीख मांगती है
		Nep: उनी उ लाई सुत्न आग्रह गर्छिन्
		او از او خواهش می کند بخوابد :Pes
		او اونوں سونا دی مانگدی اے Pnb:
		Snd:
		وہ اس سے سونے کی التجا کرتی ہے
mkCl	NP -> A -> Cl	Eng: she is old
IIIKCI	$M \rightarrow A \rightarrow O$	
		Hin: वह बूढ़ी हैं Nep: उनी बुढी छिन्
		او پیر است Pes: او پیر است
		او ہوڈی اے Pnb:
		هو۶ پوژهی اهی Snd:
		وہ بوڑھی ہے :Urd
mkCl	$NP \rightarrow A \rightarrow NP \rightarrow Cl$	Eng: she is older than he
		Hin: वह उस से बूढ़ी है
		Nep: उनी उ भन्दा बुढी छिन्
		Nep: उनी उ भन्दा बुढी छिन् Pes: او پیر تر از او است
		Nep: उनी उ भन्दा बुढी छिन् Pes: او پیر تر از او است Pnb: او اورے توں ہوڈی اے
		Nep: उनी उ भन्दा बुढी छिन् Pes: او پیر تر از او است Pnb: او اورے توں ہوڈی اے Snd: هو۶ هو کان پوڙهي اهي
		Nep: उनी उ भन्दा बुढी छिन् Pes: او پیر تر از او است Pnb: او اورے توں ہوڈی اے Snd: هو۶ هو کان پوڙهي اهي
mkCl	NP -> A2 -> NP -> Cl	Nep: उनी उ भन्दा बुढी छिन् Pes: او پیر تر از او است Pnb: او اورے توں ہوڈی اے
mkCl		Nep: उनी उ भन्दा बुढी छिन् او پیر تر از او است Pnb: او پیر تر از او است Snd: هو۶ هو کان پوژهی اهی Urd: وہ اس سے بوژهی ہے Eng: she is married to him
mkCl		Nep: उनी उ भन्दा बुढी छिन् او پیر تر از او است Pnb: او پیر تر از او است Snd: هو ۶ هو کان پوڙهی اهی Urd: وہ اس سے بوڑهی ہے Eng: she is married to him Hin: वह उस से शादी शुदा है
mkCl		Nep: उनी उ भन्दा बुढी छिन् او پیر تر از او است Pnb: او پیر تر از او است Snd: او اورے توں ہوڈی امی Urd: وہ اس سے بوڑھی ہے Eng: she is married to him Hin: वह उस से शादी शुदा है Nep: उनी उ सँग विवाहित छिन्
mkCl		Nep: उनी उ भन्दा बुढी छिन् او پیر تر از او است Pnb: او اورے توں بوڈی اے Snd: او اورے توں بوڈی ای وہ اس سے بوڑھی ہے Eng: she is married to him Hin: वह उस से शादी शुदा है Nep: उनी उ सँग विवाहित छिन् Pes: او او متأهل است
mkCl		Nep: उनी उ भन्दा बुढी छिन्         او پیر تر از او است Pnb: او اورے توں ہوڈی اے         Snd: او اورے توں ہوڈی اچے         ex       هو ۶ هو کان پوڙهی اهی         Urd: ور اس سے بوڑهی ہے         Eng: she is married to him         Hin: वह उस से शादी शुदा है         Nep: उनी उ सँग विवाहित छिन्         او اور متأهل است         Pnb: 000000000
mkCl		Nep: उनी उ भन्दा बुढी छिन् او پیر تر از او است Pnb: او اورے توں بوڈی اے Snd: او اورے توں بوڈی ای وہ اس سے بوڑھی ہے Eng: she is married to him Hin: वह उस से शादी शुदा है Nep: उनी उ सँग विवाहित छिन् Pes: او او متأهل است

mkCl	$NP \rightarrow AP \rightarrow Cl$	Eng: she is very old
		Hin: वह बहुत बूढ़ी है
		Nep: उनी धेरै बुढी छिन्
		او خیلی پیر است Pes: او خیلی پیر است
		او بہت بوڈی اے Pnb:
		هو۶ تمام پوژهی اهی :Snd
		Urd: وہ بہت بوڑھی ہے
mkCl	NP -> NP -> Cl	Eng: she is the woman
IIIKOI		
		Hin: वह औरत है
		Nep: उनी आईमाई हुन्
		او زن است :Pes
		او زنانی اے Pnb:
		هو۶ استری اهی :Snd
		وہ عورت ہے Urd:
mkCl	NP -> CN -> Cl	Eng: she is a
MKCI	NF -> CN -> CI	
		Hin: वह बूढ़ी औरतू है
		Nep: उनी बुढी आईमाई हुन्
		او زن پیر است Pes: او زن پیر است
		او بوڈی زنانی اے Pnb:
		هو۶ پوڙهي استري آهي :Snd
		وہ بوڑھی عورت ہے :Urd
mkCl	$NP \rightarrow Adv \rightarrow Cl$	Eng: she is here
IIIKCI	NF -> Auv -> CI	
		Hin: वह यहाँ है
		Nep: उनी यहाँ छिन्
		او اینجا است :Pes
		او ایتھے اے Pnb:
		هو ۶ هتی اهی :Snd
		وہ یہاں ہے Urd:
mkCl	NP -> VP -> Cl	Eng: she always sleeps
IIIKCI	NF -> VF -> CI	
		Hin: वह हमेशा सोती है
		Nep: उनी सधैँ सुत्छिन्
		او همیشه می خوابد Pes: او
		او ہمیشہ سوندی اے Pnb:
		هو ۶ همیشد سمهی تی :Snd
		وہ ہمیشہ سوتی ہے Urd:
mkCl	NP -> Cl	Eng: there are many houses
IIIKCI	NF -> CI	
		Hin: बहुत घर है
		Nep: त्यहाँ थुप्रै घरहरु छन्
		تعداد زیادی خانه هستند :Pes
		اوتھے بہت زیادہ گھر نے Pnb:
		هتی گھٹا گھر اهن :Snd
1.07		متی گمٹا گمر امن :Snd بہت زیادہ گھر ہیں :Urd
mkCl	NP -> RS -> Cl	Snd: متی گمٹا گمر امن Urd: بہت زیادہ گھر ہیں Eng: <i>it is she who sleeps</i>
mkCl	NP -> RS -> Cl	Snd: متی گمٹا گھر اھن بہت زیادہ گھر ہیں Eng: <i>it is she who sleeps</i> Hin: वह है जो सोती है
mkCl	NP -> RS -> Cl	Snd: متی گمٹا گمر امن بہت زیادہ گھر ہیں Eng: <i>it is she who sleeps</i> Hin: वह है जो सोती है Nep: उनी हुन् जो सुत्छिन्
mkCl	NP -> RS -> Cl	Snd: متی گمٹا گھر اھن بہت زیادہ گھر ہیں Eng: <i>it is she who sleeps</i> Hin: वह है जो सोती है
mkCl	NP -> RS -> Cl	Snd: متی گھٹا گھر اھن بہت زیادہ گھر ہیں Eng: <i>it is she who sleeps</i> Hin: वह है जो सोती है Nep: उनी हुन् जो सुत्छिन् Pes: او است که می خوابد
mkCl	NP -> RS -> Cl	Snd: متی گھٹا گھر اھن بہت زیادہ گھر ہیں Urd: بہت زیادہ گھر ہیں Eng: <i>it is she who sleeps</i> Hin: वह है जो सोती है Nep: उनी हुन् जो सुत्छिन् او است که می خواہد Pnb: او اے جیڑی سوندی اے
mkCl	NP -> RS -> Cl	Snd: متی گھٹا گھر اھن         Urd: بہت زیادہ گھر ہیں         Eng: it is she who sleeps         Hin: वह है जो सोती है         Nep: उनी हुन् जो सुत्छिन्         او است که می خوابد         Pes: او اے جیڑی سوندی اے         Snd: موع اھی جھڑی سمھی ٿی
		Snd: ہمتی گھٹا گھر اھن         Urd: بہت زیادہ گھر ہیں         بہت زیادہ گھر ہیں         Eng: it is she who sleeps         Hin: वह है जो सोती है         Nep: उनी हुन् जो सुत्छिन्         او است که می خوابد         Pes: بیڑی سوندی اے         او اے جیڑی سوندی اے         Snd: وہ ہے جو سوتی ہے :         وہ ہے جو سوتی ہے
mkCl	NP -> RS -> Cl Adv -> S -> Cl	Snd: متی گھٹا گھر اھن         Urd: بہت زیادہ گھر ہیں         بہت زیادہ گھر ہیں         Eng: it is she who sleeps         Hin: वह है जो सोती है         Nep: उनी हुन् जो सुत्छिन्         او است که می خوابد         Pes: بڑی سوندی اے         او اے جیڑی سوندی اے         Snd: وہ ہے جو سوندی اے         وہ ہے جو سونتی ہے         Eng: it is here that she sleeps
		Snd: متی گھٹا گھر اھن         Urd: ببهت زیادہ گھر ہیں         Eng: it is she who sleeps         Hin: वह है जो सोती है         Nep: उनी हुन् जो सुल्छिन्         او است که می خوابد         Pes: بایت که می خوابد         Snd: نی میڈی سوندی اے         Nep: उनी हुन् जो सुल्छिन्         او است که می خوابد         او اے چیڑی سوندی اے         Snd: نی معرفی می خوابد         وہ ہے چو سوتی ہے         Eng: it is here that she sleeps         Hin: यहाँ वह सोती है
		Snd: متی گھٹا گھر اھن         Urd: ببهت زیادہ گھر ہیں         Eng: it is she who sleeps         Hin: वह है जो सोती है         Nep: उनी हुन् जो सुल्छिन्         او است که می خوابد         Pes: بایت که می خوابد         Snd: نی معرفی آی         لو است که می خوابد         Eng: it is here that she sleeps         Hin: यहाँ वह सोती है
		Snd: متى گمٹا گھر اهن         Urd: ببهت زیادہ گھر ہیں         Eng: it is she who sleeps         Hin: वह है जो सोती है         Nep: उनी हुन् जो सुत्छिन्         او است که می خوابد         Pes: می خوابد یا ہے         It اے چیڑی سوندی اے         Snd: می خوتی سیدی اے         Let چو سوتی ہے         Urd: موہ اهی جمڑی سوندی اے         Eng: it is here that she sleeps         Hin: यहाँ वह सोती है         Nep: यहाँ उनी सुत्छिन्
		Snd: متى گمٹا گھر اهن         Urd: ببهت زیادہ گھر ہیں         Eng: it is she who sleeps         Hin: वह है जो सोती है         Nep: उनी हुन् जो सुत्छिन्         او است که می خوابد         Pes: به جو سوندی اے         Snd: نی معمی قدار         وہ ہے جو سوندی اے         Eng: it is here that she sleeps         Hin: यहाँ वह सोती है         Nep: यहाँ उनी सुत्छिन्         اینجا او می خوابد         In: यहाँ वन सुतिविहन्         In: यहाँ उनी सुत्छिन्         ای می خوابد         ای می خوابد         In: यहाँ उनी सुत्छिन्         اینجا او می خوابد
		Snd: متی گھٹا گھر اھن         Urd: بہت زیادہ گھر ہیں         Eng: it is she who sleeps         Hin: वह है जो सोती है         Nep: उनी हुन् जो सुत्छिन्         او است که می خوابد عالی (است که می خوابد)         Pres: بات که می خوابد یہ او است که می خوابد         Snd: او اے جیڑی سوندی اے         Snd: دی می خوابد ای می خوابد         Eng: it is here that she sleeps         Hin: यहाँ वह सोती है         Nep: यहाँ उनी सुत्छिन्         Pes: اینجا او می خوابد یا ہے         Ph: ای می خوابد او می خوابد یا ہے         Eng: نا ہ here that she sleeps         Hin: यहाँ वह सोती है         Nep: यहाँ उनी सुत्छिन्         اینجا او می خوابد یا ہے         Pres: ای می خوابد او می خوابد ہے         ای می خوابد (ای می خوابد)         Pres: اینجا او می خوابد ای می خوابد ای می خوابد ای می خوابد (ای می خوابد)         Pnb: اینجا او می خوابد ای می خوابد (ای می خوابد ای می خوابد (ای می خوابد)
		Snd: متى گمٹا گھر اهن         Urd: ببهت زیادہ گھر ہیں         Eng: it is she who sleeps         Hin: वह है जो सोती है         Nep: उनी हुन् जो सुत्छिन्         او است که می خوابد         Pes: به جو سوندی اے         Snd: نی معمی قدار         وہ ہے جو سوندی اے         Eng: it is here that she sleeps         Hin: यहाँ वह सोती है         Nep: यहाँ उनी सुत्छिन्         اینجا او می خوابد         In: यहाँ वन सुतिविहन्         In: यहाँ उनी सुत्छिन्         ای می خوابد         ای می خوابد         In: यहाँ उनी सुत्छिन्         اینجا او می خوابد

	** 69	
mkCl	$V \rightarrow Cl$	Eng: <i>it rains</i>
		Hin: बारिश होता है
		Nep: बर्षा हुन्छ
		باران می آید Pes:
		بارش ہوندا آے Pnb:
		Snd:
		بارش ہوتا ہے :Urd
mkCl	VP -> Cl	Eng: it is raining
		Hin: बारिश हो रहा है
		Nep: बर्षा भदै छ
		دارد باران می آید Pes:
		بارش ہوندا پیا اے Pnb:
		Snd:
		بارش ہو رہا ہے Urd:
mkCl	$SC \rightarrow VP \rightarrow Cl$	Eng: that she sleeps is good
		Hin: कि वह सोती है अच्छा है
		Nep: की उनी सुत्छिन् राम्रो छ
		این که او می خوابد خوب است :Pes
		کہ او سوندی آے اچھا آے :Pnb
		ت هو ۶ سمهی تی سنو اهی :Snd
		کہ وہ سوتی ہے اچھا ہے :Urd

#### ClSlash

Function	Туре	Example
mkClSlash	$NP \rightarrow V2 \rightarrow ClSlash$	Eng: whom does she see
		Hin: किस को वह देखती है
		Nep: कासलाई उनी हेर्छिन्
		جه کسی را او می بیند :Pes
		کون او ویکھدی آئے Pnb:
		کبر هو۶ ڏسٽي ٿي :Snd
		Urd: کس کو وہ دیکھتی ہے
mkClSlash	NP -> VV -> V2 -> ClSlash	Eng: whom does she want to see
		Hin: किस को वह देखना चाहती है
		Nep: कासलाई उनी हेर्न चाहन्छिन्
		چه کسی را او می خواهد ببیند :Pes
		کون او ویکھنا چاندی اے Pnb:
		کیر ہو۶ ڏسڻ چاهي ٿي :Snd
		کس کو وہ دیکھنا چاہتی ہے :Urd
mkClSlash	$ClSlash \rightarrow Adv \rightarrow ClSlash$	Eng: whom does she see today
		Hin: किस को आज वह देखती है
		Nep: कासलाई आज उनी हेर्छिन्
		چه کسی را امروز او می بیند :Pes
		کون اج او ویکھدی اے :Pnb
		کیر اج هو۶ ڏسـی ٿی :Snd
		کس کو آج وہ دیکھتی ہے :Urd
mkClSlash	NP -> VS -> SSlash -> ClSlash	Eng: whom does she know that we hadn't seen
		Hin: किस को वह जानती है कि हम नहीं देख चुके थे
		Nep: कासलाई उनी थाहा पाउँछिन्की हामीहरु हेरेकाथिएनैँ
		چه کسی را او می داند که ما ندیده بودیم :Pes کردا بانسا کرا در با می داند
		کون او جاندی اے کہ اسی نیں ویکھ گیے ساں :Pnb
		کیر ہو۶ جائی ٿی ت اسان ڏسون ن ھ۶اسین :Snd کے کب مانتہ ہے کہ بین بیکھ چک تھ
		کس کو وہ جانتی ہے کہ ہم نہیں دیکھ چکے تھے Urd:

	Comp -	complement	of copula,	such as	$\mathbf{AP}$
--	--------	------------	------------	---------	---------------

Function	Туре	Example
mkComp	AP -> Comp	Eng: to be old
		Hin: बूढ़ा
		Nep: बुढो
		Pes: پير بودن
		بوڈا :Pnb
		Snd: پوڙهي
		urd: بوژها
mkComp	NP -> Comp	Eng: to be this man
		Hin: यह आदमी
		Nep: यो मान्छे
		این مرد بودن :Pes
		Pnb: اے بندہ
		Snd: های مانهو
		یہ آدمی :Urd
mkComp	Adv -> Comp	Eng: to be here
		Hin: यहाँ
		Nep: यहाँ
		Pes: اينجا بودن
		Pnb: ايتھے
		Snd: هتى
		Urd: يہاں

# Conj - conjunction

Function	Type	Example
and_Conj	Conj	Eng: here and now
-	-	Hin: यहाँ और अब
		Nep: यहाँ र अहीले
		اینجا و حالا :Pes
		Pnb: ایتھے تے ہون
		ھتى ۽ ھاڻى :Snd
		یہاں اور اب :Urd
both7and_DConj	Conj	Eng: both here and there
		Hin: दोनों यहाँ और वहाँ
		Nep: दुबै यहाँ र त्यहाँ
		هم اینجا و هم آنجا Pes: هم اینجا و هم آنجا
		دوویں ایتھے تے اوتھے :Pnb: دوویں ایتھے تے اوتھ
		ب۶ی هتی ۴ اتی Snd: ب
		دونوں یہاں اور وہاں :Urd
if_then_Conj	Conj	Eng: if here then there
		Hin: 00_0000
		Nep: यदि यहाँ भने त्यहाँ
		اگر اینجا آنگاه آنجا Pes: اگر اینجا
		اگر ایتھے تے اوتھے :Pnb
		جيكڏهن هتي ت اتي :Snd
		اگر یہاں تو وہاں :Urd
or_Conj	Conj	Eng: here or there
		Hin: यहाँ या वहाँ
		Nep: यहाँ अथवा त्यहाँ
		اینجا یا آنجا :Pes
		ایتھے یا اوتھے :Pnb
		متی یا اتی :Snd
		یہاں یا وہاں :Urd

Function	Туре	Example
a_Det	Det	Eng: a
		Hin: घर
		Nep: घर
		Pes: يک خانه
		گەر :Pnb
		Snd: گھر
		لگەر :Drd
every_Det	Det	Eng: every woman
		Hin: हर औरत N करी वर्षा
		Nep: सबै आईमाई
		اهر زن Pes: هر زن بنار
		بر زنانی :Pnb هر هک استری :Snd
		مر عدر السري Urd: ہر عورت
few_Det	Det	Eng: few women
10	Det	Hin: चंद औरतें
		Nep: अलिकती आईमाईहरु
		تعداد کمی زن :Pes
		کچھ زنانیاں :Pnb
		Snd: كجه استريون
		چند عورتیں :Urd
many_Det	Det	Eng: many houses
		Hin: बहुत घर
		Nep: थुप्रै घरहरु
		تعداد زیادی خانه :Pes
		بہت زیادہ گھر  :Pnb
		Snd: گھٹا گھر
		بہت زیادہ گھر  :Urd
mkDet	Quant $->$ Det	Eng: this
		Hin: यह
		Nep: यो
		Pes: این
		Pnb: _l
		اهی Snd: Lund:
mkDet	Quant -> Card -> Det	Urd: يم Eng: these fine
likDet	Quant -> Card -> Det	Eng: these five Hin: यह पांच
		Nep: यी पाँच
		Pes: این پنج
		ایے پنج Pnb: اے پنج
		می پنج :Snd
		لى پې Urd: يە پانچ
mkDet	Quant $->$ Ord $->$ Det	Eng: the fifth
		Hin: पांचवाँ
		Nep: पाँचौँ
		Pes: پنجمین □ پنجم
		پنج وار، :Pnb
		Snd: پنجون
		پانچواں Urd: پانچواں
mkDet	Quant $\rightarrow$ Num $\rightarrow$ Det	Eng: these
		Hin: यह
		Nep: यी
		Pes: این Pub: ۱
		اء: Pnb: Snd: هي
		می Urd: يہ

## Det - determiner phrase

mkDet	Card $->$ Det	Eng: five
		Hin: पांच
		Nep: पाँच
		Pes: يک پنج
		Pnb: ينتي
		snd: ينج
		Urd: پانچ Urd:
mkDet	Pron -> Num -> Det	Eng: my five
		Hin: मेरा पांच
		Nep: मेरो पाँच
		من ينج :Pes
		میرا پنج Pnb: میرا پنج
		Snd: پنج بنج
		میرا پانچ :Urd
somePl_Det	Det	Eng: some women
		Hin: कुछ औरतें
		Nep: केही आईमाईहरु
		Pes: چند زن
		کچھ زنانیاں Pnb: کیما تر میلی
		Snd: كجه استريون
		کچھ عورتی <i>ں</i> Urd:
someSg_Det	Det	Eng: some wine
		Hin: कुछ शराब
		Nep: कोही वाईन
		مقداری شراب :Pes
		کچھ شراب Pnb: کچھ
		کجھ شراب Snd: کجھ شراب
		کچھ شراب :Urd
that_Det	Det	Eng: that woman
		Hin: वह औरत
		Nep: त्ये आईमाई
		ان زن Pes: ان زن
		Pnb: و~ زنانی
		جیکو استری : Snd: جیکو استری
		وم عورت :Urd
thePl_Det	Det	Eng: the houses
		Hin: घर
		Nep: घरहरु
		Pes: خانه
		Pnb: گھر
		Snd: گهر
		لعمر :Urd
+1-0-D-1	Det	
theSg_Det	Det	Eng: the house
		Hin: घर
		Nep: घर
		Pes: خانه
		Pnb: گهر
		Snd: گھر
		للسر Urd: گفر
the Dit	Det	
the_Det	Det	Eng: the house
		Hin: घर
		Nep: घर
		Pes: خانه
		Pnb: گھر
		گھر Snd:
		لعمر :Urd گمر
	1	

	D	
these_Det	Det	Eng: these women
		Hin: ये औरतें
		Nep: यी आईमाईहरु
		Pes: این زن
		اے زنانیاں Pnb:
		هى استريون :Snd
		یہ عورتیں :Urd
this_Det	Det	Eng: this woman
		Hin: यह औरत
		Nep: यो आईमाई
		این زن :Pes
		Pnb: اے زنانی
		هی استری :Snd
		یہ عورت :Urd
those_Det	Det	Eng: those women
		Hin: वे औरतें
		Nep: यिनीहरु आईमाईहरु
		آن زن Pes: آن
		وہ زنانیاں :Pnb
		جيكو استريون :Snd
		وہ عورتیں :Urd

#### Digits - cardinal or ordinal in digits

Function	Туре	Example
mkDigits	Dig -> Digits	Eng: 4
		Hin: ¥
		Nep: ¥
		Pes: D
		Pnb: ۴
		Snd: ۴
		Urd: ۶
mkDigits	Dig -> Digits -> Digits	Eng: 1, 2 3 3, 4 8 6
		Hin: ६८४३३२१
		Nep: १२३३४८६
		Pnb: SAFTTY1
		Snd: SAFTTY
		Urd: ۶۸۴۳۳۲۱

## $\mathbf{IAdv}$ - interrogative adverb

Function	Туре	Example
how8much_IAdv	IAdv	Eng: how much
		Hin: कितना
		Nep: कती
		Pes: چقدر
		Pnb: کینا
		Snd: کیترا
		Urd: کتنا
how_IAdv	IAdv	Eng: how
		Hin: कैसे
		Nep: कसरी
		Pes: چطور
		Pnb: کسران
		Snd: کەعمىن
		Urd: کیسے

mkIAdv	Prep -> IP -> IAdv	Eng: in which city
		Hin: कौन से शहर में
		Nep: कुन शहर मा
		در کدام شهر :Pes
		Pnb:
		Snd:
		کون سبے شہر میں :Urd
mkIAdv	IAdv -> Adv -> IAdv	Urd: کون سے شہر میں Eng: where in Paris
		Hin: कहाँ पैरिस में
		Nep: कहाँ पेरिस मा
		در پاریس کجا :Pes
		Pnb: کتھے پیرس وچ
		Snd:
		Urd: کہاں پیرس میں
when_IAdv	IAdv	Eng: when
""""	inta i	Hin: कब
		Nep: कहिले
		کی :Pes
		کدوں :Pnb
		کڏهن : کڏهن :
		Urd: کب
where_IAdv	IAdv	Eng: where
where_indv	in la v	Hin: कहाँ
		Nep: कहाँ
		Pes: کجا
		کتھے :Pnb:
		Snd: کتی
		Urd: کہاں
why_IAdv	IAdv	Eng: why
wity_THUV	Inuv	Hin: and
		Nep: किन
		Pes: چرا
		Pnb: کیوں ادر
		Snd: چو ا
		Urd: کیوں

## IDet - interrogative determiner

Function	Туре	Example
how8many_IDet	IDet	Eng: how many houses
		Hin: कितने घर
		Nep: कती वटा घरहरु
		Pes: چند خانه
		کینے گھر :Pnb
		Snd: کیترا گھر
		Urd: کتنے گھر
mkIDet	IQuant $\rightarrow$ Num $\rightarrow$ IDet	Eng: which houses
		Hin: कौन से घर
		Nep: कुन घरहरु
		Pes: كدام خانه
		Pnb: کیڑے گھر
		Snd: جيکا گھر
		کون سبے گھر  :Urd

mkIDet	IQuant -> IDet	Eng: which house
		Hin: कौन सा घर
		Nep: कुन घर
		Pes: كدام خانه
		Pnb: کیڑا گھر
		Snd: جيکو گھر
		کون سا گھر :Urd
which_IDet	IDet	Eng: which house
		Hin: कौन सा घर
		Nep: कुन घर
		Pes: كدام خانه
		Pnb: کیڑا گھر
		Snd: جيکو گھر
		کون سا گھر :Urd

## IP - interrogative pronoun

Function	Туре	Example
mkIP	IDet -> CN -> IP	Eng: which five big cities
		Hin: कौन से पांच बड़े शहर
		Nep: कुन पाँच ठुला शहरहरु
		کدام پنج شهر بزرگ :Pes
		Pnb: کیڑے پنج وڈے شہر
		Snd:
		کون سے پانچ بڑے شہر Urd: کون سے پانچ بڑے
mkIP	IDet -> N -> IP	Eng: which five cities
		Hin: कौन से पांच शहर
		Nep: कुन पाँच शहरहरु
		کدام پنج شهر Pes: کدام پنج
		کیڑے پنج شہر Pnb:
		Snd:
		کون سے پانچ شہر Urd: کون سے پانچ
mkIP	IDet -> IP	Eng: which five
		Hin: कौन से पांच
		Nep: कुन पाँच
		Pes: كدام پنج
		کیڑے پنج :Pnb
		Snd: جيکا پنج
		کون سے پانچ :Urd
mkIP	IQuant $\rightarrow$ CN $\rightarrow$ IP	Eng: which big city
		Hin: कौन सा बड़ा शहर
		Nep: कुन ठुलो शहर
		کدام شهر بزرگ :Pes
		کیڑا وڈا شہر :Pnb
		Snd:
		کون سا بڑا شہر :Urd
mkIP	IQuant $\rightarrow$ Num $\rightarrow$ CN $\rightarrow$ IP	Eng: which five big cities
		Hin: कौन से पांच बड़े शहर
		Nep: कुन पाँच ठुला शहरहरु
		کدام پنج شهر بزرگ Pes: کدام پنج شهر بزرگ
		کیڑے پنج وڈے شہر :Pnb
		Snd:
		کون سے پانچ بڑے شہر Urd: کون سے پانچ بڑے شہر

mkIP	$IP \rightarrow Adv \rightarrow IP$	Eng: who in Paris
		Hin: पैरिस में कौन
		Nep: पेरिस मा को
		Pes: چە كسى در پارىس
		Pnb: پيرس وچ کون
		Snd:
		Urd: پیرس میں کون
whatPl_IP	IP	Eng: what
		Hin: क्या
		Nep: के
		چه چیزهایی :Pes
		Pnb:
		Snd: 4
		Urd:
whether TD	IP	
what_IP	IP	Eng: what
		Hin: क्या
		Nep: के
		ې چې چيزې :Pes
		Pnb: کیا
		Snd: ڀا
		Urd: کیا
whoSg_IP	IP	Eng: who
		Hin: कौन
		Nep: को
		Pes: چه کسی
		Pnb: کون
		Snd: کير
		لكون (Urd: كون
who_IP	IP	Eng: who
-		Hin: कौन
		Nep: को
		ې کې Pes: چه کسی
		کون :Pnb
		کیر :Snd
		Urd: كون

# IQuant

Function	Type	Example
which_IQuant	IQuant	Eng: which house
		Hin: कौन सा घर
		Nep: कुन घर
		Pes: كدام خانه
		Pnb: کیڑا گھر
		جيکو گھر :Snd
		کون سا گھر Urd: کون سا

# Imp - imperative

Function	Туре	Example
mkImp	V -> Imp	Eng: come
		Hin: आना
		Nep: आउ होउ
		Pes: بيا
		Pnb: لنا
		Snd:
		Urd: انا

mkImp	V2 -> NP -> Imp	Eng: buy it
mermb		
		Hin: इस को ख़रीदना
		Nep: यो किन् होउ
		آن را بخر Pes:
		Pnb: اينوں خريدنا
		Snd: ئرىد كر
		اس کو خریدنا :Urd

# ImpForm

Function	Type	Example
pluralImpForm	ImpForm	Eng: be men
prurarimprorm	mprorm	Hin: आदमी
		Nep: मान्छेहरु हऔ
		مردان :Pes
		Pnb: بندے
		Snd: ماڻھو
		آدمی :Urd
politeImpForm	ImpForm	Eng: be a
		Hin: आदमी
		Nep: मान्छे होउ
		Pes: مرد
		Pnb: بندہ
		Snd: ماڻھو
		Urd: آدمى
singularImpForm	ImpForm	Eng: be a
		Hin: आदमी
		Nep: मान्छे होउ
		Pes: مرد
		Pnb: بندہ
		Snd: مائھو
		آدمی :Urd

# NP - noun phrase (subject or object)

Function	Туре	Example
everybody_NP	NP	Eng: everybody
		Hin: हर कोई
		Nep: संवौ जाना
		Pes:
		Pnb: ہر کوی
		Snd:
		urd: ہر کوی
everything_NP	NP	Eng: everything
		Hin: हर् चीज़
		Nep: हारेक कुरा
		Pes:
		Pnb: ہر شیے
		Snd:
		ہر چیز :Urd
it_NP	NP	Eng: <i>it</i>
		Hin: यह
		Nep: यो
		Pes: أن
		Pnb: اے
		Snd: اها
		Urd: یہ

mkNPQuart -> N -> NPEng: this man Hin: rg area Nep: at uring Pes: $\omega_{1}\omega_{2}$ I Sci. $\omega_{2}\omega_{2}\omega_{1}$ Pub: $\omega_{2}\omega_{1}$ Pub: $\omega_{2}\omega_{2}\omega_{1}$ Pub: $\omega_{2}\omega_{2}\omega_{1}$ Pub: $\omega_{2}\omega_{2}\omega_{1}$ Pub: $\omega_{2}\omega_{2}\omega_{1}$ Pub: $\omega_{2}\omega_{2}\omega_{1}$ Pub: $\omega_{2}\omega_{2}\omega_{2}\omega_{1}$ mkNPQuant -> Num -> CN -> NPHin: $\tau_{1}\tau_{2}\tau_{1}\omega_{2}\omega_{1}$ Stati $\omega_{2}\omega_{2}\omega_{2}\omega_{1}$ Uriti $\omega_{1}\omega_{2}\omega_{2}\omega_{2}\omega_{1}$ Uriti $\omega_{1}\omega_{2}\omega_{2}\omega_{2}\omega_{1}$ Uriti $\omega_{1}\omega_{2}\omega_{2}\omega_{2}\omega_{1}$ Uriti $\omega_{1}\omega_{2}\omega_{2}\omega_{2}\omega_{1}$ mkNPDet -> CN -> NPEng: the five old men Hin: $\tau_{1}\tau_{2}\tau_{2}\omega_{2}\omega_{2}\omega_{1}$ Uriti $\omega_{2}\omega_{2}\omega_{2}\omega_{2}\omega_{1}$ Uriti $\omega_{2}\omega_{2}\omega_{2}\omega_{2}\omega_{1}$ Uriti $\omega_{2}\omega_{2}\omega_{2}\omega_{2}\omega_{1}$ Pub: $\omega_{1}\omega_{2}\omega_{2}\omega_{2}\omega_{2}\omega_{1}$ Pub: $\omega_{1}\omega_{2}\omega_{2}\omega_{2}\omega_{2}\omega_{1}$ Uriti $\omega_{2}\omega_{2}\omega_{2}\omega_{1}$ Pub: $\omega_{2}\omega_{2}\omega_{2}\omega_{2}\omega_{1}$ Pub: $\omega_{2}\omega_{2}\omega_{2}\omega_{2}\omega_{1}$ Pub: $\omega_{2}\omega_{2}\omega_{2}\omega_{2}\omega_{1}$ Pub: $\omega_{2}\omega_{2}\omega_{2}\omega_{2}\omega_{1}$ Pub: $\omega_{2}\omega_{2}\omega_{2}\omega_{2}\omega_{2}\omega_{1}$ Pub: $\omega_{2}\omega_{2}\omega_{2}\omega_{2}\omega_{1}$ Pub: $\omega_{2}\omega_{2}\omega_{2}\omega_{2}\omega_{2}\omega_{1}$ Pub: $\omega_{2}\omega_{2}\omega_{2}\omega_{2}\omega_{1}$ Pub: $\omega_{2}\omega_{2}\omega_{2}\omega_{2}\omega_{1}$ Pub: $\omega_{2}\omega_{2}\omega_{2}\omega_{2}\omega_{1}$ Pub: $\omega_{2}\omega_{2}\omega_{2}\omega_{2}\omega_{1}$ Pub: $\omega_{2}\omega_{2}\omega_{2}\omega_{1}$ Pub: $\omega_{2}\omega_{2}\omega_{2}\omega_{2}\omega_{1}$ Pub: $\omega_{2}\omega_{2}\omega_{2}\omega_{2}\omega_{1}$ Pub: $\omega_{2}\omega_{2}\omega_{2}\omega_{2}\omega_{1}$ Pub: $\omega_{2}\omega_{2}\omega_{2}\omega_{2}\omega_{1}$ Pub: $\omega_{2}\omega_{2}\omega_{2}\omega_{2}\omega_{2}$ Pub: $\omega_{2}\omega_{2}\omega_{2}\omega_{2}\omega_{2}\omega_{2}\omega_{2}\omega_{2}$			
Nep. यो गावेद्ध         Nep. यो गावेद्ध           Pess : अन्य Pub:	mkNP	Quant $-> N -> NP$	Eng: this man
Pos: نه وا Pub: نه وا sub e Pub: in $[e]$ Pos: in $[e]$ 			Hin: यह आदमी
Pos: نه وا Pub: نه وا sub e Pub: in $[e]$ Pos: in $[e]$ Pub: in $[e]$ Sub e pub: $[e]$ Sub e pub: $[e]$ Sub e pub: $[e]$ Sub e pub: $[e]$ Pub: $[e]$ 			Nep: यो मान्छे
Phb: $\lim_{x \to a} e^{1}$ mkNPQuant -> CN -> NPEng: this old man Eng: this old man Him: $\overline{q} \overline{q} \overline{q}$ surfit Nep: $\overline{q} \overline{q} \overline{q} \overline{q}$ Nep: $\overline{q} \overline{q} \overline{q}$ surfit Nep: $\overline{q} \overline{q} \overline{q} \overline{q} \overline{q}$ mkNPQuant -> Num -> CN -> NPNep: $\overline{q} \overline{q} \overline{q} \overline{q} \overline{q} \overline{q} \overline{q} \overline{q} $			
Suc: المعلى ولي المعنى الحرب المعنى الحرب المعنى الحرب المعنى الحرب المعنى الحرب المعنى الحرب ا			
underUrd: total ormkNPQuant -> CN -> NPEng. this off man Hin: Trig qri parafi Nep: di qri parafi Nep: di qri parafi Pris. Logi du triz Logi du triz <br< td=""><td></td><td></td><td></td></br<>			
mkNP     Quant -> CN -> NP     Eng: this old man       Him: पत्र वृत्य वायनी Nep: यो द्वयो मान्दे Pes: मुंध द्वयं Prb: मुंध द्वयं Snd: क्रयं, कृष्ण Snd: क्रयं, कृष्ण Prb: मुंध द्वयं Snd: कृष्ण Prb: मुंध द्वयं Snd: कृष्ण Prb: मुंध द्वयं Snd: कृष्ण Prb: मुंध द्वयं Snd: कृष्ण Prb: मुंध द्वयं Prb: मुंध द्वयं Snd: कृष्ण Prb: मुंध Snd: कुष्ण Prb: मुंध S			
Image age age areful         Norp: पी कुवी मानके         Nep: पी कुवी मानके         Pes: प्रमु प्रमु al         Structure         BMP         Quant -> Num -> CN -> NP         Eng: those five old men         Him: ये एवं क्व का मानके हरा         Nep: पी पाँच कुव मानके हरा         Nep: पाँच कुव हा मानके हरा         Nep: पाँच कुव हा मानके हरा         Nep: पाँच कुव मानके हरा         Nep: पाँच कुव मानके हरा         Nep: पाँच कुव हा         Nep: पाँच कुव हा         Nep: पाँच कुव हा         Nep: पाँच कुव हा         Nep: पाँच करता         Nep: पाँच करता			
Mep. यो बुवो मानदेव           Pers: الجي نون الجني من التي مع التي الحي الجني الجني الجني الحي الحي الحي الحي الحي الحي الحي الح	mkNP	Quant $->$ CN $->$ NP	Eng: this old man
Mep. यो बुवो मानदेव           Pers: الجي نون الجني من التي مع التي الحي الجني الجني الجني الحي الحي الحي الحي الحي الحي الحي الح			Hin: यह बुढा आदमी
Pes: $\mu_{2}$ of $\mu_{1}$ $\mu_{2}$ $\mu_{1}$ mkNPQuant -> Num -> CN -> NPReg:the set five old men Hin: पंष बुद्ध बायगी Nep:mkNPQuant -> Num -> CN -> NPReg:the set five old men Hin: पंष बुद्ध बायगी Nep:mkNPDet -> CN -> NPEng:the set five old men Hin: पंष बुद्ध बायगी Nep:mkNPDet -> CN -> NPEng:the set five old men Hin:mkNPDet -> CN -> NPEng:the five old men Hin:mkNPDet -> N -> NPEng:the five old men Hin:mkNPDigits -> CN -> NPEng:filemkNPDigits -> CN -> NPEng:filemkNPDigits -> CN -> NPEng:filemkNPDigits -> N -> NPEng:filemkNPDigi			
سل ال         Pub: ي. بوزها ادمي بوزها ادمي ال           mkNP         Quant -> Num -> CN -> NP         Eng: these five old men           Him: ये पांच वृद्ध मादयी         Nep: ती पांच वृद्ध मादयी           Perize: بنا توزيج الحالي         Perize: بنا توزيج الحالي           MKNP         Det -> CN -> NP         Eng: the five old men           MKNP         Det -> CN -> NP         Eng: the five old men           MKNP         Det -> CN -> NP         Eng: the five old men           MKNP         Det -> CN -> NP         Eng: the five old men           MKNP         Det -> CN -> NP         Eng: the five old men           MKNP         Det -> CN -> NP         Eng: the five old men           MKNP         Det -> N -> NP         Eng: the five old men           MKNP         Det -> N -> NP         Eng: the five men           Him: पांच वादमी         Nep: tit atraft           Nep: tit atraft			
mkNP       Quant -> Num -> CN -> NP       Eng: these five old men         Hin: ये पांच वुई वादमी       Num -> CN -> NP       Eng: these five old men         Hin: ये पांच वुई वादमी       Num -> CN -> NP       Eng: the five old men         Hin: ये पांच वुई वादमी       Num -> CN -> NP       Eng: the five old men         Nep: यो पांच वुई वादमी       Num -> CN -> NP       Eng: the five old men         MkNP       Det -> CN -> NP       Eng: the five old men         Hin: पांच वुई वादमी       Num -> CN -> NP       Eng: the five old men         Hin: पांच वुई वादमी       Num -> CN -> NP       Eng: the five old men         Hin: पांच वुई वादमी       Num -> CN -> NP       Eng: the five old men         MkNP       Det -> N -> NP       Eng: the five old men         MkNP       Det -> N -> NP       Eng: the five men         MkNP       Det -> N -> NP       Eng: the five men         MkNP       Digits -> CN -> NP       Eng: for gaitafi         MkNP       Digits -> CN -> NP       Eng: for gaitafi         MkNP       Digits -> N -> NP       Eng: for gaitafi         MkNP       Digits -> N -> NP       Eng: for gaitafi         MkNP       Digits -> N -> NP       Eng: for gaitafi         MkNP       Digits -> N -> NP       Eng: for gaitafi			
mkNPQuant -> Num -> CN -> NPEng. these five old men Him: à पांच बुंदा मान्देहरु Pes: प्रा, पुंच पूर्व बुंदा यहीं Pes: प्रा, पुंच पूर्व बाद प्रा, Pes: प्र, पुंच द्वा पांच बुंदा मान्देहरु Pes: पुंच द Pes: पुंच 4 Pes: प			
mkNP       Quant -> Num -> CN -> NP       Eng: these five old men         Hin: ये पांच बूढ़े आदमी       Nep: वी पांच बूढ़े आदमी         Nep: वी पांच बूढ़ा मान्देहरु       Pes: गु पंच गु पांच बूढ़ा मान्देहरु         Pub: गु पंच बूढ़ा मान्देहरु       Pes: गु पंच बुढ़ा मान्देहरु         mkNP       Det -> CN -> NP       Eng: the five old men         Hin: पांच बूढ़ा मान्देहरु       Pes: गु पंच बुढ़ा मान्देहरू         Pes: गु गु गु ख होग मान्देहरू       Pes: गु			
MRP       Det -> CN -> NP       Eng: the five old men         MkNP       Det -> CN -> NP       Eng: the five old men         MkNP       Det -> CN -> NP       Eng: the five old men         MkNP       Det -> CN -> NP       Eng: the five old men         MkNP       Det -> N -> NP       Eng: the five old men         MkNP       Det -> N -> NP       Eng: the five old men         MkNP       Det -> N -> NP       Eng: the five old men         MkNP       Det -> N -> NP       Eng: the five men         MkNP       Det -> N -> NP       Eng: the five men         MkNP       Det -> N -> NP       Eng: the five men         MkNP       Digits -> CN -> NP       Eng: the five men         MkNP       Digits -> CN -> NP       Eng: 5 1 old men         MkNP       Digits -> CN -> NP       Eng: 5 1 old men         MkNP       Digits -> N -> NP       Eng: 5 1 old men         MkNP       Digits -> N -> NP       Eng: 5 1 men         MkNP       Digits -> N -> NP       Eng: 5 1 men         MkNP       Digits -> N -> NP       Eng: 5 1 men         Min: १५ युद्ध वार्य दुर्ध       Nep: ५१ यार्य दुर्ध         MkNP       Digits -> N -> NP       Eng: 5 1 men         Min: १५ युद्ध वार्य दुर्ध       Ne <td></td> <td></td> <td>یہ بوڑھا آدمی :Urd</td>			یہ بوڑھا آدمی :Urd
MRP       Det -> CN -> NP       Eng: the five old men         MkNP       Det -> CN -> NP       Eng: the five old men         MkNP       Det -> CN -> NP       Eng: the five old men         MkNP       Det -> CN -> NP       Eng: the five old men         MkNP       Det -> N -> NP       Eng: the five old men         MkNP       Det -> N -> NP       Eng: the five old men         MkNP       Det -> N -> NP       Eng: the five old men         MkNP       Det -> N -> NP       Eng: the five men         MkNP       Det -> N -> NP       Eng: the five men         MkNP       Det -> N -> NP       Eng: the five men         MkNP       Digits -> CN -> NP       Eng: the five men         MkNP       Digits -> CN -> NP       Eng: 5 1 old men         MkNP       Digits -> CN -> NP       Eng: 5 1 old men         MkNP       Digits -> N -> NP       Eng: 5 1 old men         MkNP       Digits -> N -> NP       Eng: 5 1 men         MkNP       Digits -> N -> NP       Eng: 5 1 men         MkNP       Digits -> N -> NP       Eng: 5 1 men         Min: १५ युद्ध वार्य दुर्ध       Nep: ५१ यार्य दुर्ध         MkNP       Digits -> N -> NP       Eng: 5 1 men         Min: १५ युद्ध वार्य दुर्ध       Ne <td>mkNP</td> <td>Quant <math>\rightarrow</math> Num <math>\rightarrow</math> CN <math>\rightarrow</math> NP</td> <td>Eng: these five old men</td>	mkNP	Quant $\rightarrow$ Num $\rightarrow$ CN $\rightarrow$ NP	Eng: these five old men
Nep: भी पाँच खुदा मान्देहुरः Pes: ग्रु गांच बुद्ध यानदेहुरः Pes: ग्रु गुई गुई गुई गुई गुई गुई गुई गुई गुई गु			
سینی خود بیز ہے         Pes: بیز خود بیز ہے           net:         ہے بات بیز خود ایک			
mkNP       Det -> CN -> NP       Eng: the five old men Hin: पांच बुद्ध मान्वेहरु Pes: بها عز أم irredge Pes: بها عن عرف التحقير Pes: بها عن عرف التحقير Pes: بها تحقير Pes: بها تحقیر Pes: pes: Pes: Pes: Pes: Pes: Pes: Pes: Pes: P			
ADd: المان ينج وبراها ماندي Urd: الحج التاج يزراهي أدهم الحج الجاح يزراهي أدهم الحج الله الحج الحج الله الحج الله الحج الح الحج<			
Image: NPDet -> CN -> NPEng: the five old men Hin: tria बुदे बाग-ब्रेहरु Pes: $u_{V}$ uria बुदे बाग-ब्रेहरु Pes: $u_{V}$ uria बुदे बाग-ब्रेहरु Pes: $u_{V}$ uria बुदे बाग-ब्रेहरु Pris: $u_{V}$ uria बुदे बाग-ब्रेहर Pris: $u_{V}$ uria बुदे बाग-ब्रेहर Pris: $u_{V}$ uria बुदे बाग-ब्रेहर Pris: $u_{V}$ uria बादवी Nep: 'गॅव बाववी Pris: $u_{V}$ uria ata Pris: $u_{V}$ Pris: $u_{V}$ Snd: $u_{V}$ uria ata Pris: $u_{V}$ Snd: $u_{V}$ uria ata Pris: $u_{V}$ Snd: $u_{V}$ ata Pris: $u_{V}$ Snd: $u_{V}$ uria ata Pris: $u_{V}$ ata Snd: $u_{V}$ uria ata Pris: $u_{V}$ ata Snd: $u_{V}$ uria ata Pris: $u_{V}$ ata Snd: $u_{V}$ uria $u_{V}$ Nep: '\? बुदा वाग-ब्रेहर Pris: $u_{V}$ ata Snd: $u_{V}$ uria $u_{V}$ Nep: '\? बुदा वाग-ब्रेहर Pris: $u_{V}$ uria Nep: '\? बातची Nep: '\? ata Nep: '\? at			اے پنچ بوڈے بندے Pnb:
mkNP       Det -> CN -> NP       Eng: the five old men         Hin: पांच बुंदे वादमी       Nep: पांच बुंदा मान्देहरू         Pes: بغ بوز ما منع المع وزم			ھی پنج پوڑھا ماٹھو Snd:
mkNP       Det -> CN -> NP       Eng: the five old men         Hin: पांच बुंदे वादमी       Nep: पांच बुंदा मान्देहरू         Pes: بغ بوز ما منع المع وزم			urd: ہے انچ ہوڑ ہے آدمی
الالله         الله: पांच बुद्धे आदमी Nep: पाँच बुद्ध मान्द्रेहरु Pes: بنغ برذي بنی yuta برذي بنی Phb: بنغ برذي ادمی Phb: بنغ برذي ادمی Phb: بنغ برذي ادمی Phb: بنغ برذي Phb: بنغ برذ Phb: بنغ برذ Phb: بنغ مرد Pes: بنغ yuta Phb: بنغ مرد Phb: بنغ yuta Phb: بنغ مرد Phb: بنغ Phb: Phb: Phb: Phb: Phb: Phb: Phb: Phb:	mkNP	Det -> CN -> NP	
سلامی         Nep: पाँच वुता मान्देहरु           Pes: بنغ بزنج زنج بزنج         Pes: بنغ بزنج زنج بزنج           Snd: بنغ بزنج زنج         Snd: بنغ بزنج           mkNP         Det -> N -> NP         Eng: the five men           Hin: पांच आदमी         Nep: पाँच (int all cash)           Phb: بنغ بزنج (int all cash)         Pnb: eiget           Phb: النج مرد         Pnb: eiget           Phb: النج وز agi and the         Pnb: eiget           Phb: النج مرد         Pnb: eiget           Brait         Nep: '\f agi and the           Nep: '\f agi and the         Nep: '\f agi and the           Nep: '\f agi and the         Nep: '\f agi and the           Nep: '\f agi and the         Nep: '\f agi and the           Nep: '\f agi and the         Nep: '\f agi and the           Nep: '\f agi and the         Nep: '\f agi and the           Nep: '\f agi and the         Nep: '\f agi and the           Nep: '\f agi and the         Nep: '\f and the           Nep: '\f and the         Nep: '\f and the           Nep: '\f and the         Nep: '\f and the           Nep: '\f and the         Nep: '\f and the	mani		
Pes: بنج برنے بنے , is , بنے بنے بنے , is , بنے بنے , is , the five men Hin: بنج عرف انعی , if at nrëzge , is , is			
Phb: ينج يوثي ينبي Snd: يعذي إذا مانفي باني Snd: يعذي إذا مانفي إذا من Snd: يعذي Snd: يعذي إذا من Snd: يعذي Snd: يعذي إذا من Snd: يعذي Snd: يعذي Snd: يعذي Pnb: qita मान्देहरु Pnb: من ينج عندي Snd: يعذي Snd: يعذي Snd: يعذي Snd: Snd: يعذي Snd: يعذي Snd: Snd: Snd: Sdd Snd: يعذي Snd: Sdd Snd: Sdd 			
الجاريSnd: ينتي يوزلو المائموmkNPDet -> N -> NPEng: the five menHin: पांच शादमीNep: पांच मान्देहरुPes: بنج مردPes: بنج مردpice differencePes: بنج مردpice differencePes: بنج مردmkNPDigits -> CN -> NPEng: 5 1 old menHin: १५ वृदे शादमीNep: ५१ वृद्ध मान्देहरुPes: بنج مردPes: بنج مردpice differencePes: بنج مردpice differencePice differencepice differencePic			Pes: پنج مرد پیر
العالي بوزهم أدمىUrd: لا تان بوزهم أدمىmkNPDet -> N -> NPEng: the five men Hin: पांच आदमी Nep: पाँच मान्देहरू Pes: بناع داخل Pasity Snd: بناع ماندو Urd: لا تان مال Pasity Pasity Snd: بالع الحري Pasity 			پنج بوڈے بندے Pnb: پنج بوڈے بندے
العالي بوزهم أدمىUrd: لا تان بوزهم أدمىmkNPDet -> N -> NPEng: the five men Hin: पांच आदमी Nep: पाँच मान्देहरू Pes: بناع داخل Pasity Snd: بناع ماندو Urd: لا تان مال Pasity Pasity Snd: بالع الحري Pasity <b< td=""><td></td><td></td><td>ينج يوڙها ماڻهو :Snd</td></b<>			ينج يوڙها ماڻهو :Snd
mkNPDet -> N -> NPEng: the five men Hin: पांच आदमी Nep: पांच मान्छेहरु Pes: بہت چنی جنی Snd: پنی جنی Urd: سنی Snd: پنی جنی Urd: سنی Snd: پنی جنی Urd: سنی Snd: پنی جنی Urd: سنی Snd: پنی Snd: Snd: پنی Snd: Snd: Snd: Snd: Snd: Snd: Snd: Snd:			
Hin: पांच आदमी Nep: पाँच मान्छेहुरः मुंड उप व्यंग् अंग्रे प्रांच प्रांच ग्रेहरः Pes: بنج عند yiz पांच प्रांच ग्रेंड्र Phs: بنج عائد yiz पांच प्रांच प्रांच प्रांच प्रांच प्रांच प्रांच yiz पांच प्रांच प्रांच प्रांच प्रांच yiz पांच प्रांच प्रmkNPPron -> N -> NPEng: प्रा प्रांच प्रंच प्रांच प्रंच प्र </td <td>mkNP</td> <td>Det -&gt; N -&gt; NP</td> <td></td>	mkNP	Det -> N -> NP	
Nep: पाँच मान्छेहरु មុខដូ ವರ್ಷ (Pes: بنج مرد) Snd: بنج التو قرفي Urd: بنج ماندو التو قرفي Urd: بنج ماندو Urd: برق هاتمو Pes: بنج ماندو Urd: برق هاتمو Pes: بنج ماندو Urd: برق هاتمو Pes: بنج ماندو Pes: بنج ماندو Phe P	mani		
mkNP       Digits -> CN -> NP       Eng: 5 1 old men النتج العني العني التج العني العني العني العني العني التقادي         mkNP       Digits -> CN -> NP       Eng: 5 1 old men Hin: १५ वुद्धे वामान्छेहरु Pres: عدي الله مرد پير Pres: عدي الله المدو Snd: عدي الله المدو Urd: عدي الله المدو Vrd: عدي الله المدو Nep: ५१ वामान्छेहरु Pres: المعالي المحالي         mkNP       Digits -> N -> NP       Eng: 5 1 men Hin: १५ वान्छेहरु Pres: إلى المحالي         mkNP       Digits -> N -> NP       Eng: 5 1 men Hin: १५ वान्छेहरु Pres: إلى المحالي         MkNP       Digits -> N -> NP       Eng: 5 1 men Hin: १५ वान्छेहरु Pres: المحالي         MkNP       Pron -> N -> NP       Eng: 7 men Hin: १५ वान्छेहरु Pres: مرد من المحالي         MkNP       Pron -> N -> NP       Eng: my man Hin: मेरा आदमी Nep: मेरो मान्छे Pres: مرد من Snd: مرد من Pres: مرد من Snd: مرد من         MkNP       Pron -> N -> NP       Eng: my man Hin: मेरा आदमी Nep: मेरो मान्छे Pres: مرد من         Mknp       Pron -> N -> NP       Eng: my man Hin: मेरा आदमी Nep: मेरो मान्छे Pres: مرد من         Mknp       Pron -> N-> NP       Eng: my man Hin: मेरा आदमी Nep: मेरो मान्छे			
Pnb: بنج بندے بنج مائمز بنج مائمز بنج بنج مائمز بنج 			
سلامات ایانچ ادمی         Snd: ینج مائمو الاح         ی الاح         Snd: ینج الاح         ی الاح         Snd: ینج الاح         ی الاح         Eng: 5 1 old men Hin: १५ बुढ़े बादमी Nep: ५१ बुढ़े बादमी Nep: ५१ बुढ़े बादमी الاح         Snd: یخ الاح         ی الاح           mkNP         Digits -> N -> NP         Eng: 5 1 men Hin: १५ बादमी Nep: ५१ बान्छेहरू Pes: یک الا Urd: یخ No         Snd: یخ No           mkNP         Pron -> N -> NP         Eng: my man Hin: मेरा बादमी Nep: मेरो बादमी Nep: मेरो बानचे Pes: یہ Nep: मेरो बानचे Pes: میرا یند           mkNP         Pron -> N -> NP         Eng: my man Hin: मेरा बादमी Nep: मेरो बानचे Pes: میرا یند           mkNP         Pron -> N -> NP         Eng: my man Hin: मेरा बादमी Nep: मेरो बानचे Pes: میرا یند           mkNP         Pron -> N -> NP         Eng: my man Hin: मेरा बादमी Nep: मेरो बानचे Pes: میرا یند           Make         Pes: میرا یند         Pes: میرا یند           Auto         Auto         Auto           Auto         Auto         Pes: میرا یند			Pes: پنج مرد
سلامی         Urd: الناس الناس           mkNP         Digits -> CN -> NP         Eng: 5 1 old men Hin: १५ बुढ़े आदमी Nep: ५१ बुढो मान्छेहरु Pes: یا تابع الای ہوڈی بندے Pnb -> NP         A           mkNP         Digits -> N -> NP         Eng: 5 1 men Hin: १५ आदमी Nep: ५१ मान्छेहरु Pes: یا تابع Pes: یا تابع Nep: ५१ मान्छेहरु Pes: یا تابع Nep: ५१ मान्छेहरु Pes: یا تابع Nep: ५१ मान्छेहरु Pes: یا تابع Nep: ५१ मान्छेहरु Pes: یا تابع Nep: भरो मान्छे Pes: یا ग्रिया बादमी Nep: मेरो मान्छे Pes: ہی الا मान्छे Pes: ہی الا मान्छे Pes: میں اینہ           mkNP         Pron -> N -> NP         Eng: my man Hin: मेरा बादमी Nep: मेरो मान्छे Pes: ہی ہے           mkNP         Pron -> N -> NP         Eng: my man Hin: मेरा बादमी Nep: मेरो मान्छे Pes: ہی ہے           mkNP         Pron -> N -> NP         Eng: my man Hin: मेरा बादमी Nep: मेरो मान्छे Pes: ہی ہے           mknp         Pron -> N -> NP         Eng: my man Hin: मेरा बादमी Nep: मेरो मान्छे Pes: ہی ہے           مائمو یا ینہ         Snd: ہی ہے           Act من ہی ہی ہی ہے         Pnb: می ہے			Pnb: پنج بندے
سلامی         Urd: الناس الناس           mkNP         Digits -> CN -> NP         Eng: 5 1 old men Hin: १५ बुढ़े आदमी Nep: ५१ बुढो मान्छेहरु Pes: یا تابع الای ہوڈی بندے Pnb -> NP         A           mkNP         Digits -> N -> NP         Eng: 5 1 men Hin: १५ आदमी Nep: ५१ मान्छेहरु Pes: یا تابع Pes: یا تابع Nep: ५१ मान्छेहरु Pes: یا تابع Nep: ५१ मान्छेहरु Pes: یا تابع Nep: ५१ मान्छेहरु Pes: یا تابع Nep: ५१ मान्छेहरु Pes: یا تابع Nep: भरो मान्छे Pes: یا ग्रिया बादमी Nep: मेरो मान्छे Pes: ہی الا मान्छे Pes: ہی الا मान्छे Pes: میں اینہ           mkNP         Pron -> N -> NP         Eng: my man Hin: मेरा बादमी Nep: मेरो मान्छे Pes: ہی ہے           mkNP         Pron -> N -> NP         Eng: my man Hin: मेरा बादमी Nep: मेरो मान्छे Pes: ہی ہے           mkNP         Pron -> N -> NP         Eng: my man Hin: मेरा बादमी Nep: मेरो मान्छे Pes: ہی ہے           mknp         Pron -> N -> NP         Eng: my man Hin: मेरा बादमी Nep: मेरो मान्छे Pes: ہی ہے           مائمو یا ینہ         Snd: ہی ہے           Act من ہی ہی ہی ہے         Pnb: می ہے			ینج مائھو :Snd
mkNPDigits -> CN -> NPEng: 5 1 old men Hin: $१ \lor q \bar{q} \bar{s}$ आदमी Nep: $\lor १ q \bar{q} \bar{s}$ आदमी Nep: $\lor १ q \bar{g} \bar{s}$ आदमी Nep: $\lor १ q \bar{g} \bar{s}$ गान्छेहरु Pes: بعن المان ويرفي المان Snd: Urd: سواح بند المان Vb Urd: سواح المان Vb Eng: 5 1 men Hin: $१ \lor q \bar{s} \bar{q} \bar{s}$ N -> NPEng: 5 1 men Hin: $१ \lor q \bar{s} \bar{q} \bar{s}$ Urd: سواح بند No Urd: سواح بند No Urd: سواح بند No Urd: سواح بند No No Urd: سواح بند No Nep: $\lor १ \bar{q} \bar{s} \bar{q} \bar{s}$ Nep: $\lor १ \bar{q} \bar{s} \bar{s} \bar{s} \bar{s}$ Pes: $\lor 2 \bar{s} \bar{s} \bar{s} \bar{s} \bar{s} \bar{s} \bar{s} \bar{s}$			
Hin: १५ बुढ़े आदमी         Nep: ५१ बुढा मान्छेहरु         Pes: یک ۵ مرد پیر ۲۰۰۰         Phb: مورق بندی ۳۵         Nep: ५१ मान्छेहरु         Nep: ५१ मान्छेहरु         Pes: یک ۵ ماثمو         MkNP         Digits -> N -> NP         Eng: 51 men         Hin: १५ आदमी         Nep: ५१ मान्छेहरु         Pes: یک ۵ ماثمو         Nep: ५१ मान्छेहरु         Pes: یک ۵ ماثمو         MkNP         Pron -> N -> NP         Eng: my man         Hin: भेरा आदमी         Nep: मेरो सान्छेह         Pes: بند مناهر         Alter मेरा आदमी         Nep: मेरो सान्छेह         Pes: مرد من आदमी         Nep: मेरो आदमी         Nep: मेरो सान्छे         Pes: مرد من आदमी         Nep: मेरो सान्छे         Pes: مرد من یا بند         مرد من یا بند         Alter मेरा आदमी         Nep: मेरो सान्छे         مرد من یا بند         Alter باند         مائمو بند         Nep: باد مرد من یا بند	mlrND	Digits -> CN -> NP	
Mep: ५१ बुढा मान्छेहरु         یک ۵ ۵ مرد پیر ۵ ۵ ۱۰۰۰         Phb: میڈے بندے ۵ ۱۰۰۰         Nep: ५१ बुढा मान्छेहरु         Pnb: ماٹمو ۱۰۰۰۰         MkNP         Digits -> N -> NP         Eng: 5 1 men         Hin: १५ आवमी         Nep: ५१ मान्छेहरु         Pes: یک ۵ ۵         In alta         Nep: ५१ मान्छेहरु         Pes: یک ۵ ۵         In alta         Nep: ५१ मान्छेहरु         Pes: یک ۵ ۵         In alta         NP         Pron -> N -> NP         Eng: my man         Hin: मेरा आवमी         Nep: मेरो मान्छे         Pes: مرد من Snd: مائمو         Pron -> N -> NP         Eng: my man         Hin: मेरा आवमी         Nep: मेरो मान्छे         Pes: مرد من Snd: مرد من Snd: مرد من         مرد من Snd: مرد من         Auto         Auto         Nep: मेरो मान्छे         Pes: مرد من Snd: مرد من         Auto         Auto         Auto         Auto         Auto         Bub         Auto         Bub         Hinib	IIIKINF		
سلامی المرد پیر ال المرد پیر السان المرد پیر المال المرد بندی المرد المر			
Phb: بوٹے بندے ۱۵         Snd: پوڑھا ماٹھو: Snd: پوڑھا ماٹھو: Vð         Urd: بوڑھے آدمی: Vð         mkNP       Digits -> N -> NP         Eng: 5 1 men         Hin: १५ आदमी         Nep: ५१ मान्छेहरु         Pes: بیک ۵ ۵         Urd: دماٹھو: Vð         MkNP         Pron -> N -> NP         Eng: my man         Hin: मेरा आदमी         Nep: मेरो मान्छे         Pes: ماٹھو اللہ         مرد من         RkNP			
Snd: پورڈھا مائھوکا بوڑھے آدمیmkNPDigits -> N -> NPEng: 5 1 men Hin: १५ आदमी Nep: ५१ मान्छेहरु Pes: پک ۵ ۵ ماٹھو N -> NPmkNPPinb: پندی ۵ Snd: پندی 10 ماٹھو Hin: ҳч आदमी Nep: ५१ मान्छेहरु Pes: پک ۵ Snd: پندی 10 ماٹھو Hin: ҳч आदमी Nep: ҳч मान्छे Nep: ҳч मानछे Nep: ҳч मा			یک 🛛 🖛 مرد پیر :Pes
Snd: پورڈھا مائھوکا بوڑھے آدمیmkNPDigits -> N -> NPEng: 5 1 men Hin: १५ आदमी Nep: ५१ मान्छेहरु Pes: پک ۵ ۵ ماٹھو N -> NPmkNPPinb: پندی ۵ Snd: پندی 10 ماٹھو Hin: ҳч आदमी Nep: ५१ मान्छेहरु Pes: پک ۵ Snd: پندی 10 ماٹھو Hin: ҳч आदमी Nep: ҳч मान्छे Nep: ҳч मानछे Nep: ҳч मा			
سلامی         Urd: بوڑھے آذمی الدمی           mkNP         Digits -> N -> NP         Eng: 5 1 men Hin: १५ आदमी Nep: ५१ मान्छेहरु Pes: یک ۵ ۵ یک ۵ ۵ Urd: مائفو Urd: دمی           mkNP         Pron -> N -> NP         Eng: my man Hin: मेरा आदमी Nep: मेरो मान्छे Pes: مرد من Snd: مرد من Snd: مرد من			
mkNP     Digits -> N -> NP     Eng: 5 1 men Hin: १५ आदमी Nep: ५१ मान्छेहरु Pes: یک ۵ ۵ یک ۵ ۵ Urd: مائفو Urd: مائفو Urd: مائفو Nep: #रो मान्छे Pes: my man Hin: मेरा आदमी Nep: मेरो मान्छे Pes: مرد من Snd: مرد من Snd: مائفو			
Hin: १५ आदमी         Nep: ५१ मान्छेहरु         يک ۵ ۵ مد:         Phb: يک ۵         Snd: ه\ بندء         دا مائمو         Urd: دمی         Urd: دمی         MkNP         Pron -> N -> NP         Eng: my man         Hin: मेरा आदमी         Nep: मेरो मान्छे         Pes: مرد من         Act مائمو         Snd: مرد من         مرد من         Snd: مرد من         Act مائمو	mlrND	Digits -> N -> NP	
Nep: ५१ मान्छेहरु یک ۵ ۵ مرد :Phs ۵ بندے ۱۵ ۵ مائمو :Snd ۱۰۵ ۱۰۵ ۱۰۵ ۱۰۵ ۱۰۹ ۱۰۹ ۱۰۹ ۱۰۹ ۱۰۹ ۱۰۹ ۱۰۹ ۱۰۹ ۱۰۹ ۱۰۹	MENT		
یک تا تا مرد :Pes ۱۹ بندے Phb ۱۹۵ مائمو کا ۱۹۵ مائمو کا ۱۹۵ مائمو ایس ۱۹۹ مائمو ایس ۱۹۹ مائمو ایس ۱۹۹ مائمو ایس ۱۹۹ مائمو Pes ۱۹۹ مائمو Pes ۱۹۹ مائمو Pes ۱۹۹ مائمو Snd			
الا بندے کا Snd: ماٹھو اندمی کا MkNP Pron -> N -> NP Eng: <i>my man</i> Hin: मेरा आदमी Nep: मेरो मान्छे Pes: مرد من Pnb: مرا بندہ Snd: مرا بندہ			· · · · · · · · · · · · · · · · · · ·
Snd: امائمون         Vird: ادمی         ۱۰۵         wkNP         Pron -> N -> NP         Eng: my man         Hin: मेरा आदमी         Nep: मेरो मान्छे         Pes:         مرد من         Snd:         ماڻهو:			
Snd: امائمون         Vird: ادمی         ۱۰۵         wkNP         Pron -> N -> NP         Eng: my man         Hin: मेरा आदमी         Nep: मेरो मान्छे         Pes:         مرد من         Snd:         ماڻهو:			۹۱ بندے Pnb: ۱۵
الدمى Urd: الدمى mkNP Pron -> N -> NP Eng: <i>my man</i> Hin: मेरा आदमी Nep: मेरो मान्छे Pes: مرد من Pnb: ميا بنده Snd: ماڻھو			
mkNP Pron -> N -> NP Eng: <i>my man</i> Hin: मेरा आदमी Nep: मेरो मान्छे Pes: مرد من Pnb: میرا بنده Snd: ماڻھو			
Hin: मेरो आदमी Nep: मेरो मान्छे Pes: مرد من Pnb: ميرا بندم Snd: ماڻھو	ml-ND	Duon -> N -> ND	
Nep: मेरो मान्छे مرد من :Pes میرا بندہ :Pnb ماٹھو :Snd	MKNP	$  \text{From} \rightarrow \text{IN} \rightarrow \text{INP}$	
مرد من :Pes میرا بندہ : ماٹھو :Snd			
میرا بندہ :Pnb ماٹھو :Snd			Nep: मेरो मान्छे
میرا بندہ :Pnb ماٹھو :Snd			مرد من Pes: مرد من
ماڻهو :Snd			
میزا ادمی :Uru			Snd: astla

0		
mkNP	$PN \rightarrow NP$	Eng: Paris
		Hin: पैरिस
		Nep: पेरिस
		Pes: پاریس
		پیرس Pnb: پیرس
		Snd: 0000000
		پیرس :Urd
mkNP	Pron -> NP	Eng: we
		Hin: हम
		Nep: हामीहरु
		Pes: ما
		Pnb: اسى
		Snd: اسان
		Urd: ہم
mkNP	Quant -> Num -> NP	Eng: these five
IIIKINI	Qualit > Nulli > NI	- · ·
		Hin: यह पांच
		Nep: यी पाँच
		این پنج :Pes
		Pnb: اے پنج
		ھى ينج :Snd
		urd: یہ پانچ
mkNP	CN -> NP	Eng: old beer
		Hin: बूढ़ा बियर
		Nep: बुढो बियर
		آبجوی پیر Pes: ا
		بوڈی شراب Pnb:
		پوڙهي شراب :Snd
		urd: بوڑھا بيير
mkNP	N -> NP	Eng: beer
		Hin: बियर
		Nep: बियर
		آبجو Pes:
		المرابع Pnb: شراب
		اللوب (Snd: شراب
		Urd: بيير
mkNP	Predet -> NP -> NP	Eng: only this woman
		Hin: सिर्फ़ यह औरूत
		Nep: मात्र यो आईमाई
		فقط این زن Pes: فقط این ز
		صرف اے زنانی Pnb:
		صرف هي استري :Snd
		لات Urd: صرف یہ عورت
mkNP	NP -> V2 -> NP	Eng: the man seen
1117141		Hin: देखा हुआ आदमी
		Nep: मान्छे हेर् एको
		مرد دیده شده :Pes
		ویکھیا بندہ :Pnb
		Snd: ڏسيل ماڻھو
		دیکھا ہوا آدمی :Urd
mkNP	NP -> Adv -> NP	Eng: Paris today
		Hin: आज पैरिस
		Nep: पेरिस आज
		Dere to t
		پاریس امروز Pes:
		Pnb: پیرس اج
		Snd:

1.100		
mkNP	$NP \rightarrow RS \rightarrow NP$	Eng: John , who walks
		Hin: जान , जो चलता है
		Nep: जोन , जो हिड्छ
		Pes: جان که راه می رود
		جان جیڑا چلدا اے Pnb:
		جان جھڙا ھلي ٿو :Snd
		بان جو چلتا ہے :Urd
mkNP	$Conj \rightarrow NP \rightarrow NP \rightarrow NP$	Eng: this woman or John
		Hin: यह औरत या जान
		Nep: यो आईमाई अथवा जोन
		Pes: این زن یا جان
		Pnb: اے زنانی یا جان
		هي استري يا جان :Snd
		یہ عورت یا جان :Urd
mkNP	Conj -> ListNP -> NP	Eng: this woman , John or I
		Hin: यह औरत, जान या मैं
		Nep: यो आईमाई , जोन अथवा म
		Pes: این زن جان یا من
		ایے زنانی جان یا میں Pnb: اے زنانی جان یا میں
		می استری جان یا مان Snd: هی استری جان یا مان
		سی السری جان یا میں Urd: یہ عورت جان یا میں
that ND	NP	Eng: that
that_NP	INF	Hin: वह
		nnn. ५७ Nep: त्ये
		-
		ان Pes: ان
		Pnb: est
		Snd: جيکو السا
	ND	Urd: estimate of the second se
these_NP	NP	Eng: these
		Hin: यह
		Nep: यी
		Pes: این
		Pnb: _l
		هی :Snd
		Urd: یہ Urd:
this_NP	NP	Eng: this
		Hin: यह
		Nep: यो
		Pes: اين
		Pnb: _
		Snd: هى
		Urd: یہ
those_NP	NP	Eng: those
		Hin: वह
		Nep: यिनीहरु
		ان Pes:
		Pnb: وم
		Snd: جيکو
		Urd: وج
L		

Function	Туре	Example
mkNum	Digits -> Num	Eng: 2 1
		Hin: १२
		Nep: २१
		Pes:
		Pnb: \Y
		Snd: \Y
		Urd: \Y
mkNum	Card -> Num	Eng: almost five
		Hin: तक़रीबन पांच
		Nep: झण्डै पाँच
		تقريباً پنج :Pes
		تقريبا پنج :Pnb
		گھٹو کری پنج :Snd
		تقريبا پانچ :Urd
mkNum	$AdN \rightarrow Card \rightarrow Num$	Eng: almost five
		Hin: तक़रीबन पांच
		Nep: झण्डै पाँच
		تقريباً پنج :Pes
		تقريبا پنج :Pnb
		گھٹو کری پنج :Snd
		تقريبا پانچ :Urd

#### Num - number determining element

#### Ord - ordinal number (used in Det)

Function	Type	Example
mkOrd	$A \rightarrow Ord$	Eng: smallest
		Hin: सब से छोटा
		Nep: सबभन्दा सानो
		Pes: کوچک ترین
		Pnb: چھوٹا
		Snd: ننڍو
		سب سے چھوٹا :Urd

#### PConj - phrase-beginning conjunction

Function	Type	Example
but_PConj	PConj	Eng: but
		Hin: लेकिन
		Nep: तर
		Pes: اما
		Pnb: مگر
		Snd: پر
		Urd: ليكن
mkPConj	Conj -> PConj	Eng: and now
		Hin: और अब
		Nep: र अहीले
		و حالا :Pes
		تے ہون :Pnb
		۽ هاڻي :Snd
		Urd: اور اب

	DC :	
otherwise_PConj	PConj	Eng: otherwise
		Hin: नहीं तो
		Nep: अन्यथा
		درغيراين صورت :Pes
		Pnb: يا فير
		ن ت پو <sup>و</sup> ی :Snd
		یا پھر :Urd
therefore_PConj	PConj	Eng: therefore
		Hin: इस लिये
		Nep: अतः
		به همین دلیل :Pes
		Pnb: اس لی
		ان کری :Snd
		اس لیے :Urd

#### PN - proper name

Lexical category, constructors given in lexical paradigms.

#### Phr - phrase in a text

Function	Туре	Example
mkPhr	$S \rightarrow Phr$	Eng: she won't sleep
		Hin: वह नहीं सोएगी
		Nep: उनी सुत्नेछैनन्
		او نخواهد خوابيد :Pes
		او نیں سوئے گی :Pnb
		هو۶ سمهندی ن هوندی :Snd
		وہ نہیں سوئے گی :Urd
mkPhr	Cl -> Phr	Eng: she sleeps
		Hin: वह सोती है
		Nep: उनी सुत्छिन्
		او می خوابد :Pes
		او سوندی اے Pnb: او سوندی ا
		هو۶ سمهی ٿي :Snd
		وہ سوتی ہے :Urd
mkPhr	QS -> Phr	Eng: would she sleep
		Hin: क्या वह सोएगी
		Nep: के उनी सुत्नेछिन्
		آيا او مي خوابيد :Pes
		کی او شاید سوئے :Pnb
		چا هو۶ شاید سمهندی :Snd
		Urd: کیا وہ سوئے گی

#### Pol - polarity

Function	Type	Example
negativePol	Pol	Eng: she doesn't sleep
		Hin: वह नहीं सोती है
		Nep: उनी सुत्दिन्न
		او نمتی خوابد :Pes
		او نیں سوندی اے Pnb:
		هو۶ سمهی ن ٿی :Snd
		وہ نہیں سوتی ہے :Urd

positivePol	Pol	Eng: she sleeps
-		Hin: वह सोती है
		Nep: उनी सुत्छिन्
		او می خوابد :Pes
		او سوندی اے Pnb: او سوندی ا
		هو۶ سمهی ٿی :Snd
		وہ سوتی ہے :Urd

# Predet - predeterminer (prefixed Quant)

Function	Type	Example
all_Predet	Predet	Eng: all the men
all_Fledet	Tredet	Hin: तमाम आदमी
		Nep: सबै मान्छेहरु
		همه ی مرد :Pes
		سارے بندے Pnb:
		سىي مائھو :Snd
		Urd: تمامّ أدمى
most_Predet	Predet	Eng: most
		Hin: सब से ज़्यादा
		Nep: ज्यादै
		اکثر :Pes
		زیادہ تر Pnb: زیادہ تر
		سىي كان گھڻو :Snd
		ُ زیادہ تر Urd: آ
only_Predet	Predet	Eng: only
		Hin: सिर्फ़
		Nep: मात्र
		Pes: فقط
		Pnb: صرف
		Snd: صرف
		Urd: صرف

## Prep - preposition, or just case

Function	Type	Example
		Eng: above it
above_Prep	Prep	
		Hin: इस के ऊपर
		Nep: यो माथि
		بالای آن Pes: بالای آ
		اینوں اتے Pnb: اینوں ا
		ھن مٿي :Snd
		اس کے اوپر :Urd
after_Prep	Prep	Eng: after it
		Hin: इस के बाद
		Nep: यो पछि
		بعد از آن Pes: بعد از آن
		اینوں توں بعد Pnb: اینوں توں
		هن کان پو۶ :Snd
		اس کے بعد :Urd
before_Prep	Prep	Eng: before it
		Hin: इस से पहले
		Nep: यो अघि
		قبل از آن :Pes
		اینوں پلے :Pnb
		هن پيهرين :Snd
		اس سنے پہلے :Urd

	-	
behind_Prep	Prep	Eng: behind it
		Hin: इस के पीछे
		Nep: यो पछि
		پشت آن Pes: پشت آ
		اینوں پیچھے Pnb:
		ھن پئتی :Snd
		اس کے پیچھے :Urd
by8agent_Prep	Prep	Eng: by it
	-	Hin: इस से
		Nep: यो लाइ
		توسط أن :Pes
		Pnb: اينوں
		من هٿان : من هٿان
		Urd: اس سنے
by8means_Prep	Prep	Eng: by it
byomeans_rrep	riep	िति एवं गर Hin: इस पर
		Nep: यो ले
		با آن با آن
		اینوں Pnb: محکود ملح
		Snd: هن کان
	D	اس پر :Urd
during_Prep	Prep	Eng: during it
		Hin: इस के दूरमियान
		Nep: यो पर्यान्त
		در طول آن :Pes
		اینوں دے وچ Pnb:
		Snd: هن وچ ه
		اس کے درمیاں :Urd
except_Prep	Prep	Eng: except it
		Hin: इस के सिवाय
		Nep: यो बाहेक
		به جز آن Pes: به جز آن
		اینوں سواے Pnb:
		هن سوا۶ :Snd
		اس کے سواے :Urd
for_Prep	Prep	Eng: for it
	-	Hin: इंस के लिये
		Nep: यो लागि
		برای آن :Pes
		اینوں ادے واسط ID Pnb: اینوں ادے واسط ID
		یں لاعی Snd: من لاعی
		Urd: اس کیلیے
from_Prep	Prep	Eng: from it
TIOM TICH	rreb	मिता: इस से
1		
		Nep: यो बाट
		Nep: यो बाट Pes: از آن
		Nep: यो बाट Pes: از آن Pnb: اینوں توں
		Nep: यो बाट Pes: از آن Pnb: اینوں توں Snd: هن وٽان
	D	Nep: यो बाट از آن Snd: اینوں توں Urd: اس سے
in8front_Prep	Prep	Nep: यो बाट از آن از کن Pnb: اینوں توں Snd: هن وٽان Urd: اس سے Eng: <i>in front of it</i>
in8front_Prep	Prep	Nep: यो बाट از آن : Pnb: اینوں توں Snd: اس سے Urd: اس سے Eng: <i>in front of it</i> Hin: इस के सामने
in8front_Prep	Prep	Nep: यो बाट از آن : Pnb: اینوں توں Snd: اس سے Urd: اس سے Eng: <i>in front of it</i> Hin: इस के सामने Nep: यो सामु
in8front_Prep	Prep	Nep: यो बाट از آن डाट Pnb: اینوں توں Snd: اس سے Urd: اس سے Eng: <i>in front of it</i> Hin: इस के सामने Nep: यो साम् Pes: بطوی آن
in8front_Prep	Prep	Nep: यो बाट         اذ آن         Pnb: اينوں توں         Snd: اس سے         Urd: اس سے         Eng: in front of it         Hin: इस के सामने         Nep: यो सामु         Pes: اينوں دے سامنے         Pnb: اينوں دے سامنے
in8front_Prep	Prep	Nep: यो बाट         Pcs: از آن         Pnb: اینوں توں         Snd: اس سے         Urd: اس سے         Eng: in front of it         Hin: इस के सामने         Nep: यो सामु         Pes: اینوں دے سامنے         Pnb: اینوں دے سامنے         Snd: اینوں دے سامنے
in8front_Prep	Prep	Nep: यो बाट         ایز آن         Pnb: اینوں توں         Snd: اس سے         Urd: اس سے         Eng: in front of it         Hin: इस के सामने         Nep: यो सामु         Pes: اینوں دے سامنے         Pnb: اینوں دے سامنے

in_Prep	Prep	Eng: in it
		Hin: इस में
		Nep: यो मा
		در آن Pes: در آن
		اينوں وچ Pnb:
		یرن دی این ا هن ۹ Snd:
		Und: 1
	D	اس میں :Urd
on_Prep	Prep	Eng: on it
		Hin: इस पर
		Nep: यो मा
		روی آن Pes: روی آن
		اینوں اتے Pnb: اینوں ا
		هن مٿان :Snd
		اس پر :Urd
possess_Prep	Prep	Eng: of it
r · · · · · · · · · · · · · · · · · · ·	r	
		Nep: यो धारणा गर्नु
		Pes: أن
		اینوں دا Pnb: اینوں دا
		هن جو يا جي Snd:
		Urd: اس کا
through_Prep	Prep	Eng: through it
		Hin: इस में से
		Nep: यो मार्फत
		از طريق أن :Pes
		اينوں وچوں :Pnb
		من منجهان Snd: هن منجهان
		لال سیالی Urd: اس میں سے
the Decem	Dura	
to_Prep	Prep	Eng: to it
to_Prep	Prep	Eng: to it Hin: इस को
to_Prep	Prep	Eng: <i>to it</i> Hin: इस को Nep: यो सम्म
to_Prep	Prep	Eng: to it Hin: इस को Nep: यो सम्म Pes: به آن
to_Prep	Prep	Eng: <i>to it</i> Hin: इस को Nep: यो सम्म
to_Prep	Prep	Eng: to it Hin: इस को Nep: यो सम्म Pes: به آن
to_Prep	Prep	Eng: to it Hin: इस को Nep: यो सम्म Pes: به آن Pnb: اینوں نوں Snd: هن ڏانهن
		Eng: <i>to it</i> Hin: इस को Nep: यो सम्म Pes: به آن Pnb: اینوں نوں Snd: من ڏانمن
to_Prep under_Prep	Prep Prep	Eng: to it Hin: इस को Nep: यो सम्म Pes: به آن Pnb: اینوں نوں Snd: من ڏانھن Urd: اس کو Eng: under it
		Eng: to it Hin: इस को Nep: यो सम्म Pes: به آن Pnb: اینوں نوں Snd: اینوں نوں Urd: اس کو Eng: under it Hin: इस के नीचे
		Eng: to it Hin: इस को Nep: यो सम्म Pes: ن به تن Pnb: اینوی نوی Snd: اینوی نو Urd: ک Urd: ک Eng: <i>under it</i> Hin: इस के नीचे Nep: यो अन्तर्गत
		Eng: to it Hin: इस को Nep: यो सम्म Pes: ن به تن Pnb: اینوی نوی Snd: مین ڈانمن Urd: ک Urd: ک Eng: under it Hin: इस के नीचे Nep: यो अन्तर्गत Pes: زیر آن
		Eng: to it Hin: इस को Nep: यो सम्म Pes: ن ا به آن Pnb: اینوی نوی Snd: اس کو Urd: من ڏانھن Urd: اس کو Eng: under it Hin: इस के नीचे Nep: यो अन्तर्गत Pes: زیر آن Pnb: اینوی تھلے
		Eng: to it Hin: इस को Nep: यो सम्म Pes: ن به آن Pnb: به آن Snd: اینوی نوی الامن Urd: اس کو Eng: under it Hin: इस के नीचे Nep: यो अन्तर्गत Pes: زیر آن Pnb: اینوی تھلے Snd: اینوی تھلے
under_Prep	Prep	Eng: to it Hin: इस को Nep: यो सम्म Pes: ن به آن Pnb: به آن Snd: اس کو Urd: اس کو Eng: under it Hin: इस के नीचे Nep: यो अन्तर्गत Pes: زير آن Pnb: اينوں تھلے Urd: هن هيئان
		Eng: to it Hin: इस को Nep: यो सम्म Pes: نا به ان Pnb: اینون نون Snd: نمان Urd: اس کو Urd: اس کو Hin: इस के नीचे Nep: यो अन्तर्गत Pes: ناینوں تھلے Pnb: اینوں تھلے Urd: اینوں تھلے Eng: with it
under_Prep	Prep	Eng: to it         Hin: इस को         Nep: यो सम्म         Pes: اينونين نون         Pnb: اينونين نون         Snd: لمن ذانمن         Urd: اس كى ذالمن         Eng: under it         Hin: इस के नीचे         Nep: यो अन्तर्गत         Pes: ريز ان अन्तर्गत         Pes: ريز ان अन्तर्गत         Pes: ريز ان هر العام ال
under_Prep	Prep	Eng: to it         Hin: इस को         Nep: यो सम्म         Pes: اينوں نوں بوں         Pnb: اينوں نوں         snd: الفى ن         Vrd: حين         More it         Hin: इस के नीचे         Nep: यो अन्तर्गत         Pes: ريز ان         Pnb: الس كو         ندي ان         Eng: under it         Hin: इस के नीचे         Nep: यो अन्तर्गत         Pes: ريز ان         Judy         Log         Urd: حين         دي ان         Eng: with it         Hin: इस के साथ         Nep: यो सँग
under_Prep	Prep	Eng: to it Hin: इस को Nep: यो सम्म Pes: اينوں نوں Snd: اينوں نوں Urd: من ڏانمن Urd: اس كو Eng: under it Hin: इस के नीचे Nep: यो अन्तर्गत Pes: اينوں تھلے Urd: دينية Snd: اينوں تھلے Urd: دينية Eng: with it Hin: इस के साथ Nep: यो सँग Pes: إا أن
under_Prep	Prep	Eng: to it Hin: इस को Nep: यो सम्म Pes: اينوں نوں Snd: اينوں نوں Urd: من ڏانمن Urd: اس كو Eng: under it Hin: इस के नीचे Nep: यो अन्तर्गत Pes: اينوں تھلے Urd: دينية Snd: اينوں تھلے Urd: دينية Eng: with it Hin: इस के साथ Nep: यो सँग Pes: إا أن
under_Prep	Prep	Eng: to it Hin: इस को Nep: यो सम्म Pes: اینونی نوی توی Pnb: اینونی نوی نوی Snd: نمینی اس کو Urd: اس کو under it Hin: इस के नीचे Nep: यो अन्तर्गत Pes: اینوی تھلے اینوی تھلے Urd: مین ھیئان Snd: اینوی تھلے Urd: مین ھیئان Eng: with it Hin: इस के साथ Nep: यो सँग Pes: إینوں دے نال Pnb: اینوں دے نال
under_Prep	Prep	Eng: to it Hin: इस को Nep: यो सम्म Pes: اينوں نوں Pnb: اينوں نوں Snd: اينوں نوں Urd: اس كو Urd: اس كو Eng: under it Hin: इस के नीचे Nep: यो अन्तर्गत Pes: الس كے نيچے Urd: دير أن Snd: الس كے نيچے Urd: عليوں تفلی Eng: with it Hin: इस के साथ Nep: यो सँग Pes: إينوں دے نال Snd: اينوں دے نال
under_Prep with_Prep	Prep	Eng: to it         Hin: इस को         Nep: यो सम्म         Pes: نب المنعى         Pnb: المنعى         Snd: المنعى         Urd: من ذانمن         Urd: عن المنع         Eng: under it         Hin: इस के नीचे         Nep: यो अन्तर्गत         Pes: زير أن         Pnb: المنعى تنجي         Urd: من المنابع         Urd: من المنابع         Urd: من المنابع         Urd: من المنابع         Hin: इस के साथ         Nep: यो सँग         Pes: गो सँग         المن ما الما ال
under_Prep	Prep	Eng: to it Hin: इस को Nep: यो सम्म Pes: نبو نبر Pnb: اینور نور Snd: نمن ڈانمن Urd: من ڈانمن Eng: under it Hin: इस के नीचे Nep: यो अन्तर्गत Pes: زیر آن Snd: اینور تھلے Urd: من هیئان Eng: with it Hin: इस के साथ Nep: यो सँग Pes: إینوں دے نال Pnb: اینوں دے نال Eng: without it
under_Prep with_Prep	Prep	Eng: to it Hin: इस को Nep: यो सम्म Pes: نا به آن Pnb: به آن Snd: ناینی قالندی Urd: کی نڈاندی Urd: چ से के नीचे Nep: यो अन्तर्गत Pes: نید آن Pnb: اینوں تھلے Urd: من میٹان Eng: with it Hin: इस के साथ Nep: यो सँग Pes: نا ش Urd: من چ بنیچ Eng: with it Hin: इस के साथ Nep: यो सँग Pes: ااس کے نیچ Urd: من سیان Snd: اینوں دے نال Eng: with it
under_Prep with_Prep	Prep	Eng: to it         Hin: इस को         Nep: यो सम्म         Pes: نا به آن         Pho: الس كو         Snd: المن ذاندن         Vrd: کی ذاندن         Urd: کی ذاندن         Eng: under it         Hin: इस के नीचे         Nep: यो अन्तर्गत         Pes: زن نا अन्तर्गत         Pes: زن ذات المان خان         Snd: زن نابی منابع         Urd: خان تنه         Urd: خان تنه         Phop: यो सँग         Pes: गे सँग         Pes: यो सँग         Pes: यो सँग         Pes: गे ते साथ         Nep: यो ते वना
under_Prep with_Prep	Prep	Eng: to it         Hin: इस को         Nep: यो सम्म         Pes: نا به آن         Pnb: الس كو         Snd: المن كان         Snd: الس كو         Urd: حيث         Eng: under it         Hin: इस के तीचे         Nep: यो अन्तर्गत         Pes: ريد أن         Snd: الينون تعلي         Pnb: الله تعلي         يز أن         Pnb: الله تعلي         يز أن         Snd: الينون تعلي         Urd: تيجي         Pes: with it         Hin: इस के साथ         Nep: यो सँग         Pes: المان كان ينجه         Pnb: المان كان المان         Pnb: المان كان المان         Pnb: المان كان المان         Pnb: المان كان المان         Pnb: المان كان المان المان         Pnb: المان كان المان         Pnb: المان كان المان         Pnb: المان كان المان كان المان         Pnb: المان كان المان كان المان         Pnb: المان كان المان للمان         Pnb: المان كان المان للمان         Pnb: المان للمان
under_Prep with_Prep	Prep	Eng: to it         Hin: इस को         Nep: यो सम्म         Pes: نا تعني نون نون         Pnb: المى كن         Snd: المن كن         Snd: المن كن         Urd: المى كن         Urd: المى كن         Urd: المى كن         Eng: under it         Hin: इस के नीचे         Nep: यो अन्तर्गत         Pes: ريد أن         Snd: المى كي نيچي         Urd: المى كي نيچي         Urd: المى كي نيچي         Image: with it         Hin: इस के साथ         Nep: यो सँग         Pes: المى كي نيچي         Image: with it         Hin: इस के साथ         Nep: यो सँग         Pes: الينوں دے نال الله         Image: without it         Hin:         Nep: यो दिना         Pes: المى حي التھ         Image: Without it         Hin:         Nep: यो दिना         المان الما تون الما ت
under_Prep with_Prep	Prep	Eng: to it         Hin: इस को         Nep: यो सम्म         Pes: نا تعني نون نون         Pnb: المى كن         Snd: المن كن         Snd: المن كن         Urd: المى كن         Urd: المى كن         Urd: المى كن         Eng: under it         Hin: इस के नीचे         Nep: यो अन्तर्गत         Pes: ريد أن         Snd: المى كي نيچي         Urd: المى كي نيچي         Urd: المى كي نيچي         Image: with it         Hin: इस के साथ         Nep: यो सँग         Pes: المى كي نيچي         Image: with it         Hin: इस के साथ         Nep: यो सँग         Pes: الينوں دے نال الله         Image: without it         Hin:         Nep: यो दिना         Pes: المى حي التھ         Image: Without it         Hin:         Nep: यो दिना         المان الما تون الما ت
under_Prep with_Prep	Prep	Eng: to it         Hin: इस को         Nep: यो सम्म         Pes: نا به آن         Pnb: الس كو         Snd: المن ذالذي         Urd: حيث         Eng: under it         Hin: इस के तीचे         Nep: यो अन्तर्गत         Pes: زائي         Pnb: المن كوني         Pnb: زائي         Pnb: زائي         Pnb: زائي         Pnb: زائي         Pnb: زائي         Pnb: زائي         Pnb: زير أن         Snd: المن كوني         Urd: تيجي الما         Eng: with it         Hin: इस के साथ         Nep: यो सँग         Pes: ألمان لل         In:         Pnb: المان لي إلى         Pnb: المان إلى

## Pron - personal pronoun

Function	Type	Example
he_Pron	Pron	Eng: he
		Hin: वह
		Nep: उ
		Pes: او
		Pnb: او
		هو :Snd
		وہ Urd: وہ
i_Pron	Pron	Eng: I
		Hin: मैं
		Nep: म
		من Pes: میں Pnb: میں
		میں :rnb: مان :Snd
		میں :Urd
it_Pron	Pron	Eng: <i>it</i>
10_1101	11011	Hin: यह
		Nep: यो
		Pes: آن
		Pnb: اے
		Snd: الها
		Urd: يہ
she_Pron	Pron	Eng: she
		Hin: वह
		Nep: उनी
		Pes: او
		Pnb: او
		هو۶ Snd: مو۶
they Dren	Pron	Urd: es
they_Pron	Pron	Eng: they Hin: वे
		Nep: उनीहरु
		Pes: ان ها
		Pnb: او
		Snd: اهـى
		urd: وم
we_Pron	Pron	Eng: we
		Hin: हम
		Nep: हामीहरु
		Pes: ما
		Pnb: استی
		Snd: اسان
		urd: ہم
youPl_Pron	Pron	Eng: you
		Hin: तुम Nep: तिमीहरु
		Nep: اطالاق شما Pes: شما
		res: تسعا تسیی
		تسنی . توهان :Snd
		توكيل تم :Urd
youPol_Pron	Pron	Eng: you
		मातु. 900 Hin: आप
		Nep: तपाई
		Pes: شما
		Pnb: تسىی
		Snd: توهان
		Urd: آپ
·		· · · ·

youSg_Pron	Pron	Eng: you
		Hin: तू
		Nep: तिमी
		Pes: تو
		Pnb: توں
		Snd: تون
		تو :Urd

# Punct

Function	Trues	Economia
	Type	Example
exclMarkPunct	Punct	Eng: yes !
		Hin: हाँ
		Nep: हजुर
		Pes: بله
		Pnb: ہاں
		Snd: ها
		Urd: ہاں
fullStopPunct	Punct	Eng: yes.
		Hin: हाँ
		Nep: हजुर
		Pes: بله
		Pnb: ہاں
		Snd: الم
		Urd: ہاں
questMarkPunct	Punct	Eng: yes ?
		Hin: हाँ
		Nep: हजुर
		Pes: بله
		Pnb: ہاں
		Snd: الم
		Urd: ہاں

## QCl - question clause, with all tenses

Function	Туре	Example
mkQCl	$Cl \rightarrow QCl$	Eng: does she sleep
		Hin: क्या वह सोती है
		Nep: के उनी सुत्छिन्
		آیا او می خوابد :Pes
		کی او سوندی اے Pnb:
		چا هو۶ سمهی ٿی :Snd
		Urd: کیا وہ سوتی ہے
mkQCl	$IP \rightarrow VP \rightarrow QCl$	Eng: who always sleeps
		Hin: कौन हमेशा सोता है
		Nep: को सधैँ सुत्छन्
		چه کسی همیشه می خوابد Pes: چه کسی همیشه می
		کون ہمیشہ سوندا اے Pnb: کون ہمیشہ سوندا ا
		Snd: کیر ہمیشھ سمھی ٿو
		کون ہمیشہ سوتا ہے :Urd
mkQCl	$IP \rightarrow V \rightarrow QCl$	Eng: who sleeps
		Hin: कौन सोता है
		Nep: को सुत्छन्
		چه کسی می خوابد Pes: چه
		کون سوندا اے Pnb: کون سوندا ا
		Snd: کیر سمھی ٿو
		کون سوتا ہے :Urd

mkQCl	$IP \rightarrow V2 \rightarrow NP \rightarrow QCl$	Eng: who loves her
		Hin: कौन उस को प्यार करता है
		Nep: को उनी लाई माया गर्छन्
		چه کسی او را دوست دارد Pes:
		کون اونوں پیار کردا اے Pnb: کون اونوں پیار کردا ا
		کیر هو سان عشق کری ٿو  Snd:
		کون اس کو پیار کرتا ہے :Urd
mkQCl	$IP \rightarrow VV \rightarrow VP \rightarrow QCl$	Eng: who wants to sleep
mindior		Hin: कौन सोना चाहता है
		Nep: को सुत्न चाहन्छन्
		چه کسی می خواهد بخوابد Pes: چه
		کون سونا چاندا اے Pnb: کون سونا چاندا اے
		Snd: کیر سمھڻ چاھي ٿو
		کون سونا چاہتا ہے :Urd
mkQCl	$IP \rightarrow VS \rightarrow S \rightarrow QCl$	Eng: who says that I sleep
IIIKQUI	II -> VS -> S -> QOI	
		Hin: कौन कहता है कि मैं सोता हूँ
		Nep: को भन्छन्की म सुत्छु
		چه کسی می گوید که من می خوابم Pes:
		کون کہدا اے کہ میں سوندا واں Pnb:
		کیر چوی ٿو ت مان سمھان ٿو
		کون کہتا ہے کہ میں سوتا ہوں :Urd
mkQCl	$IP \rightarrow VQ \rightarrow QS \rightarrow QCl$	Eng: who wonders who sleeps
		Hin: कौन हैरान होता है कि कौन सोता है
		Nep: को अचम्म हुन्छन्की को सुत्छन्
		Pes:
		کون حیران ہوندا اے کہ کون سوندا اے Pnb:
		کیر ہیران تیں تو تکیر سمھی تو :Snd
		کون حیران ہوتا ہے کہ کون سوتا ہے :Urd
mkQCl	$IP \rightarrow VA \rightarrow A \rightarrow QCl$	Eng: who becomes old
		Hin: कौन बूढ़ा बनता है
		Nep: को बुढी हुन्छन्
		Nep: को बुढो हुन्छन् Pes: چه کسی پیر می شود چ
		Nep: को बुढो हुन्छन् Pes: چه کسی پیر می شود Pnb: کون بوڈا بندا اے
		Nep: को बुढो हुन्छन् Pes: چه کسی پیر می شود Pnb: کون بوڈا بندا اے Snd: کیر پوڑھی ٿیی ٿو
		Nep: को बुढो हुन्छन् چه کسی پیر می شود . Pnb: کون بوڈا بندا اے Snd: کیر پوڑھی ٿیی ٿو Urd: کون بوڑھا بنتا ہے
mkQCl	IP -> V2A -> NP -> A -> QCl	Nep: को बुढो हुन्छन् چه کسی پیر می شود Pnb: کون بوڈا بندا اے Snd: کیر پوڑھی ٿيی ٿو Urd: کون بوڑھا بنتا ہے Eng: who paints it red
mkQCl	IP -> V2A -> NP -> A -> QCl	Nep: को बुढो हुन्छन् چه کسی پیر می شود . Pnb: کون بوڈا بندا اے Snd: کیر پوڑھی ٿیی ٿو Urd: کون بوڑھا بنتا ہے
mkQCl	IP -> V2A -> NP -> A -> QCl	Nep: को बुढो हुन्छन् چه کسی پیر می شود Pnb: کون بوڈا بندا اے Snd: کیر پوڑھی ٿيی ٿو Urd: کیر پوڑھا بنتا ہے Eng: who paints it red Hin: कौन इस को लाल रंग करता है
mkQCl	IP -> V2A -> NP -> A -> QCl	Nep: को बुढो हुन्छन् چه کسی پیر می شود Pnb: کون بوڈا بندا اے Snd: کیر پوڑھی ٿيی ٿو Urd: کیر پوڑھا بنتا ہے Eng: who paints it red Hin: कौन इस को लाल रंग करता है Nep: को यो लाई रातो रँग लागाउँछन्
mkQCl	IP -> V2A -> NP -> A -> QCl	Nep: को बुढो हुन्छन् چه کسی پیر می شود کون بوڈا بندا اے کیر پوڑھی ٿيی ٿو Urd: کیر پوڑھا بنتا ہے Urd: کی بوڑھا بنتا ہے Eng: who paints it red Hin: कौन इस को लाल रंग करता है Nep: को यो लाई रातो रँग लागाउँछन् Pes: چه کسی آن را قرمز رنگ می کند
mkQCl	IP -> V2A -> NP -> A -> QCl	Nep: को बुढो हुन्छन्         Pes: چه کسی پیر می شود         Pnb: کون بوڈا بندا اے         Snd: کیر پوڑھی تیی ٿو         Urd: کیر پوڑھا بنتا ہے         Eng: who paints it red         Hin: कौन इस को लाल रंग करता है         Nep: को यो लाई रातो रँग लागाउँछन्         چه کسی آن را قرمز رنگ می کند         Pnb: چه کسی آن را قرمز رنگ می کند         کون بوڈا رنگ می کند
mkQCl	IP -> V2A -> NP -> A -> QCl	Nep: को बुढो हुन्छन्         Pes: چه کسی پیر می شود         Pnb: کن بوڈه بندا ہے         Snd: کن بوڈه بندا ہے         کون بوڈه بندا ہے         Urd: حی بوڈه بندا ہے         Eng: who paints it red         Hin: कौन इस को लाल रंग करता है         Nep: को यो लाई रातो रँग लागाउँछन्         Pes: می کند کی از لو قرمز رنگ می کند         Pob: می کند کی گاڑھو رنگ کردا اے         Snd: کی لیوں بال رنگ کردا اے
		Nep: को बुढो हुन्छन्         Pes: چه کسی پیر می شود         Pnb: کون بوڈا بندا اے         Snd: کون بوڈا بندا اے         کی پوڙهی ٿيی ٿو         Urd: جار علي تي اور ال بندا ہے         Eng: who paints it red         Hin: कौन इस को लाल रंग करता है         Nep: को यो लाई रातो रँग लागाउँछन्         Pes: جه کسی آن را قرمز رنگ می کند         Snd: کون بوڈو رنگ کری ٿو         Urd: جه کسی آن را قرمز رنگ کری ٿو         Pub: کون اینوں لال رنگ کری ٿو         Vird: کون اس کو لال رنگ کری ٿو         Vird: کون اس کو لال رنگ کری تو         Vird: کون اس کو لال رنگ کری ٿو
mkQCl	IP -> V2A -> NP -> A -> QCl IP -> V2S -> NP -> S -> QCl	Nep: को बुढो हुन्छन्         Pes: چه کسی پیر می شود         Pnb: کن بوڑھی ٿي ٿو         Snd: کن بوڑھی ٿي ٿو         Snd: کن بوڑھی بتی ہے         Urd: جات ای کا تا ہے         Eng: who paints it red         Hin: कौन इस को लाल रंग करता है         Nep: को यो लाई रातो रँग लागाउँछन्         Pes: کی کارٹھ رنگ می کند         Pes: ما تا ہو جا ما ہو جا ہو جو جا ہو جا جا ہو جا جا ہو جا جا جا ہو جا جا ہو جا
		Nep: को बुढो हुन्छन्         Pes: چه کسی پیر می شود         Pnb: کون بوڈا بندا اے         Snd: کون بوڈا بندا اے         کی پوڙهی ٿيی ٿو         Urd: جار علي تي اور ال بندا ہے         Eng: who paints it red         Hin: कौन इस को लाल रंग करता है         Nep: को यो लाई रातो रँग लागाउँछन्         Pes: جه کسی آن را قرمز رنگ می کند         Snd: کون بوڈو رنگ کری ٿو         Urd: جه کسی آن را قرمز رنگ کری ٿو         Pub: کون اینوں لال رنگ کری ٿو         Vird: کون اس کو لال رنگ کری ٿو         Vird: کون اس کو لال رنگ کری تو         Vird: کون اس کو لال رنگ کری ٿو
		Nep: को बुढो हुन्छन्         Pes: چه کسی پیر می شود         Pnb: کون بوڈا بندا اے         Snd: کون بوڈا بندا اے         کور بوڈم بتی ہے         Urd: جات (می اللہ اللہ اللہ اللہ اللہ اللہ اللہ الل
		Nep: को बुढो हुन्छन्         Pes: چه کسی پیر می شود         Pnb: کون بوڈا بندا اے         Snd: کون بوڈا بندا اے         Snd: کون بوڈه بنتا ہے         Vrd: جرال ابنا ہے         Segments it red         Hin: कौन इस को लाल रंग करता है         Nep: को यो लाई रातो रँग लागाउँछन्         Pes: کی کرد ای ڈی می کند         Pes: مه کا ما وی دو
		Nep: को बुढो हुन्छन्         Pes: چه کسی پیر می شود         Pnb: کون بوڈا بندا اے         Snd: کون بوڈا بندا اے         Surger         Vrd: جی تی ٹو         Eng: who paints it red         Hin: कौन इस को लाल रंग करता है         Nep: को यो लाई रातो रँग लागाउँछन्         Pes: کی تورز دی می کند         Pes: منابع ما مون دور دی می که کار می زمد دی کی کار می در کی می کند         Pob: ما تور در دی کی کار می در کی کار اے         Snd: کی کون اس کو لال دی کی کی تو         Pob: ما تور در دی کی کار ای در می دی کی کار می دور ای کی کرد اے         Snd: کی کار ای کو لال دی کی کار اے         Snd: کی کار ای دی کی کار او دی کی کار اے         Eng: who answers to him that we sleep         Hin: कौन उस को जवाब देता है कि हम सोते हैं         Nep: को उ लाई उत्तर दिन्छन्की हामीहरु सुत्छौँ         Pes: کسی به او جواب می دهد که ما می خوابیم دی کی کار ای کر کار کی کر تا ہے
		Nep: को बुढो हुन्छन्         Pes: چه کسی پیر می شود         Pnb: کون بوڈا بندا اے         کیر پوڑھی ٿي ٿو         Snd: کون بوڑھ بندی ٿو         Urd: حير پوڑھی بندی ٿو         Eng: who paints it red         Hin: कौन इस को लाल रंग करता है         Nep: को यो लाई रातो रँग लागाउँछन्         Pes: کی کی گرڈ می کند         Pes: می کند کر آل ورز رنگ می کند         Snd: کی می کند         Snd: کی کون این لال رنگ کردا اے         Yes: کی کون این کول رنگ کی ٿو         Pho: کی گاڑھو رنگ کری ٹو         Pho: کی گاڑھو رنگ کری ٹو         Pho: کی گاڑھو رنگ کری ٹو         Pho: می کون ایس کو لال رنگ کرتا ہے         Eng: who answers to him that we sleep         Hin: কौन उत्तर दिन्छन्को हामीहरु सुत्खौँ         Pes: کسی به او جواب می دهد که ما می خوابیم : جواں         Pho: کی اسی سوندے واں
		Nep: को बुढो हुन्छन्         Pes: چه کسی پیر می شود         Pnb: کون بوڈا بندا اے         Snd: کون بوڈا بندا اے         کون بوڈا بندا آي         Vrd: چه کسی زاد می تورها بندا ہے         Pnb: کون بوڈا بندا آي         کون بوڈا بندا آي         Eng: who paints it red         Hin: कौन इस को लाल रंग करता है         Nep: को यो लाई रातो रँग लागाउँछन्         چه کسی آن را قرمز رنگ می کند :         Pnb: ما تا लाई रातो रँग लागाउँछन्         Pos: ینوں لال رنگ کردا اے         Pnb: کون اينوں لال رنگ کردا اے         Pnb: کون اينوں لال رنگ کردا ہے         Pnb: ما تو جا جو بور مي کار الان کو کرد کو
	IP -> V2S -> NP -> S -> QCl	Nep: को बुढो हुन्छन्         Pes: چه کسی پیر می شود         Pnb: کون بوڑا بندا اے         Snd: کون بوڑا بندا اے         کون بوڑا بندا آي         Urd: جي توڑهی ٿي ٿو         Eng: who paints it red         Hin: कौन इस को लाल रंग करता है         Nep: को यो लाई रातो रँग लागाउँछन्         Pnb: جا توڑ رنگ می کند         Prob: को यो लाई रातो रँग लागाउँछन्         Pos: به کسی آن را قرمز رنگ می کند         Snd: کون اينون لال رنگ کردا اے         Yes: می کری ٿو         Pnb: کون اينون لال رنگ کردا اے         Vrd: جه کسی آن را قرمز رنگ می کند         Snd: کون اينون لال رنگ کرتا ہے         Vrd: جه می کند کو اينون لال رنگ کرتا ہے         Pnb: کون اينون لال رنگ کرتا ہے         Vrd: جه می می آز قو رنگ کری گرا ہے         Pros: مام عدور آي کرتا ہے         Eng: who answers to him that we sleep         Hin: कौन उ लाई उत्तर दिन्छन्की हामीहरु सुत्छाँ         Pes: ماغ حار اي دهد که ما مي خوابي قور         Pos: को उ लाई उत्तर दिन्छन्को हामीहर सुत्छाँ         Pes: کسی به او جواب می دهد که ما می خوابی دو ای دوابی دیزدا ہے کہ اسی سوندے واں         کون اونوں جواب ديندا ہے کہ اسی سوندے واں نظی مي دون ہي تو ت اسان سمھون ٿا سان مي مونا ہوں دوابي دو تو ت اسان سمھون ٿا ہوں دوابی دو تو تا سان می موابی دو تا سان مي دو اي
		Nep: को बुढो हुन्छन्         Pes: چه کسی پیر می شود         Pnb: کون بوڑا بندا اے         Snd: کون بوڑا بندا اے         کون بوڑا بندا آي         Urd: جي توڑهی ٿي ٿو         Eng: who paints it red         Hin: कौन इस को लाल रंग करता है         Nep: को यो लाई रातो रँग लागाउँछन्         Pnb: جا توڑ رنگ می کند         Prob: को यो लाई रातो रँग लागाउँछन्         Pos: به کسی آن را قرمز رنگ می کند         Snd: کون اينون لال رنگ کردا اے         Yes: می کری ٿو         Pnb: کون اينون لال رنگ کردا اے         Vrd: جه کسی آن را قرمز رنگ می کند         Snd: کون اينون لال رنگ کرتا ہے         Vrd: جه می کند کو اينون لال رنگ کرتا ہے         Pnb: کون اينون لال رنگ کرتا ہے         Vrd: جه می می آز قو رنگ کری گرا ہے         Pros: مام عدور آي کرتا ہے         Eng: who answers to him that we sleep         Hin: कौन उ लाई उत्तर दिन्छन्की हामीहरु सुत्छाँ         Pes: ماغ حار اي دهد که ما مي خوابي قور         Pos: को उ लाई उत्तर दिन्छन्को हामीहर सुत्छाँ         Pes: کسی به او جواب می دهد که ما می خوابی دو ای دوابی دیزدا ہے کہ اسی سوندے واں         کون اونوں جواب ديندا ہے کہ اسی سوندے واں نظی مي دون ہي تو ت اسان سمھون ٿا سان مي مونا ہوں دوابي دو تو ت اسان سمھون ٿا ہوں دوابی دو تو تا سان می موابی دو تا سان مي دو اي
mkQC1	IP -> V2S -> NP -> S -> QCl	Nep: को बुढो हुन्छन्         Pes: به کسی پیر می شود         Pnb: کون بوڈا بندا اے         کون بوڈا بندا آي         Snd: کون بوڈا بندا آي         کون بوڈا بندا آي         Vird: بي تو می شود         Vird: بي تو مال المال الما
mkQC1	IP -> V2S -> NP -> S -> QCl	Nep: को बुढो हुन्छन्         Pes: کن بوڈا بندا اے         Phb: کن بوڈا بندا اے         Snd: کن بوڈا بندا اے         Survey         Vrd: جب سرڈی بوڈا بندا اے         Eng: who paints it red         Hin: कौन इस को लाल रंग करता है         Nep: को यो लाई रातो रॅंग लगाउँछन्         Pes: من کن زا قرمز رنگ می کند         Pes: من کن زا قرمز رنگ می کند         Pes: من کن زا قرمز رنگ می کند         Pob: को यो लाई रातो रॅंग लगाउँछन्         Pes: می کند کری او زمی درنگ کری او         Pnb: ورنگ کری او         Pob: می کند کری تو نابوں لال رنگ کردا اے         Yet         Vrd: یہ کری تو نابوں لال رنگ کری تو         Pob: می کند کی کاڑھو رنگ کری تو         Pob: می توزی و لال رنگ کری تو         Vrd: یہ کری تو نابوں ہوا ہوں
mkQC1	IP -> V2S -> NP -> S -> QCl	Nep: को बुढो हुन्छन्         Pes: بلی می شود چه کسی پیر می شود.         Pnb: کون بوڈا بندا اے         کون بوڈا بندا آي         Snd: کون بوڈا بندا آي         Vird: بي تو می شود ابندا اے         Snd: کون بوڈا بندا آي         Vird: کون بوڈا بندا آي         Points it red         Hin: कौन इस को लाल रंग करता है         Nep: को यो लाई रातो रँग लागाउँछन्         Pes: می کند کار اقرمز رنگ می کند :         Prob: ما تا وقو رنگ کری اے         Yen: کون اینوں لال رنگ کرتا ہے         Prob: کون اینوں لال رنگ کرتا ہے         Yen: ما تو تو کر رنگ می کند :         Snd: کون اینوں لال رنگ کرتا ہے         Yen: ما تو تو کو رنگ کری تو نه         Yen: ما تو تو کو رنگ کری تو         Yen: ما تو تو کو رن دی کری تو         Yen: ما تو تو تو رز دی کری تو         Yen: ما تو تو تو تو رز دی کری تو         Yen: ما تو تو تو تو رز دی کری تو         Yen: ما تو تو تو تو رز دی کو تو تو رز دی کو تو تو         Yen: ما تو تو تو تو رز دی کو تو تو ساتو سور کی کو تو تو تو تو تو ساتو سوند و تو تو         Yen: ما تو تو تو ساتو سو دو پول می دھر کی جو بو کی جو بو دی تو تو تو ساتو سوند و تو تو تو تو تو تو ساتو سوند و تو تو تو تو ساتو سوند و تو تو تو ساتو سوند و تو تو تو تو تو تو تو ساتو سوند و تو ت
mkQC1	IP -> V2S -> NP -> S -> QCl	Nep: को बुढो हुन्छन्         Pes: کن بوڈا بندا اے         Phb: کن بوڈه، تی بو         Snd: کن بوڈه، تی بو         Snd: کن بوڈه، تی بو         Vrd: بے         Vrd: بے         Eng: who paints it red         Hin: कौन इस को लाल रंग करता है         Nep: को यो लाई रातो रंग लगाउँछन्         Pes: می کند ترک می کند کی کرد اے         Phi: वी देल्दा राठे می کند         Pho: को यो लाई रातो रंग लगाउँछन्         Pes: می کند کی کرد اے         Snd: کی کرد اے         Pab: می کند کی کرد اے         Pho: می کند کی کرد اے         Pho: می کند کی کرد اے         Pes: می کی کاڑھو رنگ کری ٿو         Snd: کی کرد اے         Snd: کی کرد اے         Vrd: ے       کی کاڑھو رنگ کری ٿو         Phi: कौन उस को जवाव देता है कि हम सोते है         Nep: को उ लाई उत्तर दिन्छन्की हामीहरु सुत्खौ         Pes: کی تو ت اسان سمفون تا         Snd: وانوں جواب دیند اے کہ اسی سوندے واں         Snd: وانوں جواب دیند ہو گی تو ت اسان سمفون تا         Snd: وانوں جواب دیند ہو کہ اسی سوندے واں         Snd: وانوں جواب دین ہو کہ ہم سونے ہیں         Snd: وانوں جواب دین ہو کہ ہم سونے واں         Snd: وانوں جواب دین ہو کہ ہم سونے ہیں         Snd: وانوں واب دین ہو گہ می ہو         Snd: وانوں وہ جو ہ سی سوند وال دی ہو
mkQCl	IP -> V2S -> NP -> S -> QCl	Nep: को बुढो हुन्छन्         Pes: کون بوڈا بندا اے         Phb: کون بوڈا بندا اے         Snd: کون بوڈا بندا اے         Snd: کون بوڈا بندا اے         Eng: who paints it red         Hin: कौन इस को लाल रंग करता है         Nep: को यो लाई रातो रॅंग लागाउँछन्         Pes: کی کی کی پوڈھی نی کی کی پوڈھی دی کی کی ہوڑھا بنتا ہے         Phb: ما यो लाई रातो रॅंग लागाउँछन्         Pes: کی کون اس کو لال دی کی کو اے         Snd: کی کو اے         Phb: ما تو قرمز دیک کی گوٹھو دی کی کوٹھو دی کی کو ہو ہوا۔         Vrd: ے       کون اس کو لال دی کی کو ہے         Urd: چھ من کی کوٹھو دی کی گوٹھو دی کی گوٹھو دی کی گوٹھو دی کی کوٹھو دی کی گوٹھو دی ہو گوٹھو ڈی گو ڈی گوٹھو ڈی گوٹھو ڈی گوٹھو ڈی گوٹھو ڈی گوٹھو ڈی گوٹھو ڈی ڈی گو ڈی ڈی ڈی گو ڈی ڈی ڈی گوٹھو ڈی
mkQCl	IP -> V2S -> NP -> S -> QCl	Nep: को बुढो हुन्छन्         Pes: لج المن ير مى شود         Phb: كون بوڈا بندا اي         Snd: تحق بوڑھى ٿي ٿو         Snd: تحق بوڑھا بندا اي         Vrd: بح المن المن المن المن المن المن المن المن
mkQCl	IP -> V2S -> NP -> S -> QCl	Nep: को बुढो हुन्छन्         Pes: کون بوڈا بندا اے         Phb: کون بوڈا بندا اے         Snd: کون بوڈا بندا اے         Snd: کون بوڈا بندا اے         Eng: who paints it red         Hin: कौन इस को लाल रंग करता है         Nep: को यो लाई रातो रॅंग लागाउँछन्         Pes: کی کی کی پوڈھی نی کی کی پوڈھی دی کی کی ہوڑھا بنتا ہے         Phb: ما यो लाई रातो रॅंग लागाउँछन्         Pes: کی کون اس کو لال دی کی کو اے         Snd: کی کو اے         Phb: ما تو قرمز دیک کی گوٹھو دی کی کوٹھو دی کی کو ہو ہوا۔         Vrd: ے       کون اس کو لال دی کی کو ہے         Urd: چھ من کی کوٹھو دی کی گوٹھو دی کی گوٹھو دی کی گوٹھو دی کی کوٹھو دی کی گوٹھو دی ہو گوٹھو ڈی گو ڈی گوٹھو ڈی گوٹھو ڈی گوٹھو ڈی گوٹھو ڈی گوٹھو ڈی گوٹھو ڈی ڈی گو ڈی ڈی ڈی گو ڈی ڈی ڈی گوٹھو ڈی

mkQCl	$IP \rightarrow V2V \rightarrow NP \rightarrow VP \rightarrow QCl$	Eng: who begs him to sleep
		Hin: कौन उस से सोने की भीख मांगता है
		Nep: को उ लाई सुत्न आग्रह गर्छन्
		چه کسی از او خواهش می کند بخوابد Pes:
		کون اونوں سوباً دی مانگدا آے Pnb:
		Snd:
1.0.03		کون اس سے سونے کی التجا کرتا ہے Eng: who is old
mkQCl	$IP \rightarrow A \rightarrow QCl$	Eng: who is old
		Hin: कौन बूढ़ा है
		Nep: को बुढो छन्
		Pes: چه کسنی پیر است
		کون بوڈا اے Pnb: کون بوڈا ا
		Snd: کیر پوڑھی اھی
		Urd: کون بوڑھا ہے
mkQCl	$IP \rightarrow A \rightarrow NP \rightarrow QCl$	Eng: who is older than he
IIIIQUI		Hin: कौन उस से बूढ़ा है
		Nep: को उ भन्दा बुढो छन्
		چه کسی پیر تر از او است :Pes
		کون اورے توں بوڈا اے Pnb: کون اورے توں بوڈا اے
		کیر هو کان پوژهی اهی Snd: کیر هو کان پوژهی اه
		کون اس سبے بوڑھا ہے :Urd
mkQCl	$IP \rightarrow AP \rightarrow QCl$	Eng: who is very old
		Hin: कौन बहुत बूढ़ाँ है
		Nep: को धेरै बुढो छन्
		$\begin{bmatrix} \operatorname{Nep.} & \operatorname{All} & \operatorname{Qol} & \operatorname{Qol} \\ \operatorname{Dost} & \operatorname{Rep.} & \operatorname{I} & \operatorname{I} & \operatorname{I} \\ \end{bmatrix}$
		چه کسی خیلی پیر است Pes: چه کسی خیلی
		کون بہت بوڈا اے Pnb:
		کیر تمام پوڑھی اھی :Snd
		کون بہت بوڑھا ہے :Urd
mkQCl	$IP \rightarrow NP \rightarrow QCl$	Eng: who is the woman
		Hin: कौन औरत है
		Nep: को आईमाई हुन्
		چه کسی زن است :Pes
		کون زنانی اے Pnb: کون زنانی ا
		کیر استری اهی :Snd
		کون عورت ہے :Urd
mkQCl	$IP \rightarrow Adv \rightarrow QCl$	Eng: who is here
		Hin: कौन यहूाँ है
		Nep: को यहाँ छन्
		چه کسی اینجا است :Pes
		کون ایتھے اے Pnb: کون ایتھے ا
		Snd: کیر هتی اهی
		Urd: کون یہاں ہے
mkQCl	IP -> ClSlash -> QCl	Eng: whom does she love today
IIIKQOT		Hin: किस को आज वह प्यार करती है
		Nep: कासलाई आज उनी माया गछिन्
		چه کسی را امروز او دوست دارد Pes:
		کون اج او پیار کردی اے Pnb:
		کیر اڄ هو۶ عشق کری ٿی Snd:
		کس کو آج وہ پیار کرتی ہے Urd:
mkQCl	$IAdv \rightarrow Cl \rightarrow QCl$	Eng: why does she sleep
	· · · · · · · · ·	Hin: क्यों वह सोती है
		Nep: किन उनी सुत्छिन्
		چرا او می خوابد :Pes
		کیوں او سوندی اے Pnb: م
		چو هو۶ سمهی ٿی :Snd
		کیوں وہ سوتی ہے Urd: کیوں وہ سوتی ہ

mkQCl	Prep -> IP -> Cl -> QCl	Eng: with whom does she sleep
		Hin: किस के साथ वह सोती है
		Nep: को सँग उनी सुत्छिन्
		با چه کستی او می خوابد Pes: با چه کستی او می خوابد
		کرا دے نال او سوندی آئے :Pnb
		کھنج <sup>ا</sup> سان ھو۶ سمھي ٿي :Snd
		کس کے ساتھ وہ سوتی ہے۔ Urd:
mkQCl	$IAdv \rightarrow NP \rightarrow QCl$	Eng: where is she
		Hin: वह कहाँ है
		Nep: उनी कहाँ छिन्
		او کجا است :Pes
		او کتھے اے Pnb:
		هوع کتی آهی :Snd
		urd: وہ کہاں ہے
mkQCl	IComp -> NP -> QCl	Eng: who is this man
		Hin: यह आदमी कौन है
		Nep: यो मान्छे को छ
		این مرد چه کسی است :Pes
		ایے بندہ کون اے Pnb:
		ھی ماٹھو کیر اھی :Snd
		urd: یہ آدمی کون ہے
mkQCl	IP -> QCl	Eng: which city is there
		Hin: वहाँ कौन सा शहर है
		Nep: त्यहाँ कुन शहर छ
		کدام شهر است :Pes
		اوتھے کیڑا شہر اے Pnb:
		Snd:
		وہاں کون سا شہر ہے Urd:
L		

# QS - question

Function	Type	Example
mkQS	$Cl \rightarrow QS$	
		Hin: क्या वह सोती है
		Nep: के उनी सुत्छिन्
		آیا او می خوابد Pes:
		کی او سوندی اے Pnb: کی او سوندی ا
		چا ہو۶ سمھی ٿی :Snd
		کیا وہ سوتی ہے :Urd

# Quant - quantifier ('nucleus' of Det)

Function	Туре	Example
mkQuant	Pron -> Quant	Eng: my house
		Hin: मेरा घर
		Nep: मेरो घर
		خانه ی من :Pes
		میرا گھر :Pnb
		Snd: گھر
		میرا گھر :Urd
no_Quant	Quant	Eng: no house
		Hin:
		Nep: हैन घर
		Pes:
		Pnb: کوی نہیں گھر
		چو ن گھر :Snd
		کوی نہیں گھر :Urd

that_Quant	Quant	Eng: that house
	-	Hin: वह घर
		Nep: त्ये घर
		Pes: آن خانه
		وہ گھر :Pnb
		جیکو گھر :Snd
		Urd: وہ گھر
this_Quant	Quant	Eng: this house
		Hin: यह घर
		Nep: यो घर
		Pes: این خانه
		اے گھر :Pnb
		هـي گهر :Snd
		Urd: یہ گھر

# RCl - relative clause, with all tenses

Function	Туре	Example
mkRCl	$RP \rightarrow VP \rightarrow RCl$	Eng: woman who always sleeps
		Hin: औरत जो हमेशा सोती है
		Nep: आईमाई जो सधैँ सुत्छे
		زنی که همیشه می خوابد Pes: زنی که همیشه می
		زنانی جیڑی ہمیشہ سوندی اے Pnb:
		استری جھڙی ھمیشھ سمھی ٿی :Snd
		عورت جو ہمیشہ سوتی ہے :Urd
mkRCl	$RP \rightarrow V \rightarrow RCl$	Eng: woman who sleeps
		Hin: औरत जो सोती है
		Nep: आईमाई जो सुत्छे
		ونی که می خوابد :Pes
		زنانی جیڑی سوندی اے Pnb:
		استری جھڑی سمھی ٿی :Snd
		عورت جو سوتی ہے :Urd
mkRCl	$RP \rightarrow V2 \rightarrow NP \rightarrow RCl$	Eng: woman who loves him
		Hin: औरत जो उस को प्यार करती है
		Nep: आईमाई जो उ लाई माया गर्छे
		زنی که او را دوست دارد Pes: زنی که او را دوست دارد
		زنانی جیڑی اونوں پیار کردی اے Pnb:
		استری جھڑی ھو سان عشق کری ٿی :Snd
		عورت جو اس کو پیار کرتی ہے Urd:
mkRCl	$RP \rightarrow VV \rightarrow VP \rightarrow RCl$	Eng: woman who wants to sleep
		Hin: औरत जो सोना चाहती है
		Nep: आईमाई जो सुत्न चाहन्छे
		زنی که می خواهد بخوابد Pes:
		رنانی جیڑی سونا چاندی اے Pnb:
		استری جھڙی سمھڻ چاھی ٿی Snd: استری جھڙی سمھڻ چاھ
		عورت جو سونا چاہتی ہے :Urd
mkRCl	$RP \rightarrow VS \rightarrow S \rightarrow RCl$	Eng: woman who says that I sleep
		Hin: औरत जो कहती है कि मैं सोता हूँ
		Nep: आईमाई जो भन्छेकी म सुत्छु
		زنی که می گوید که من می خوابم Pes:
		رنانی جیڑی کہدی اے کہ میں سوندا واں Pnb:
		استری جھڙی چوی ٿي ت مان سمھان ٿو :Snd
		عورت جو کہتی ہے کہ میں سوتا ہوں Urd:

mkRCl	$RP \rightarrow VQ \rightarrow QS \rightarrow RCl$	Eng: woman who wonders who sleeps
		Hin: औरत जो हैरान होती है कि कौन सोता है
		Nep: आईमाई जो अचम्म हुन्छेकी को सुत्छन्
		Pes:
		زنانی جیڑی حیران ہوندی اے کہ کون سوندا اے Pnb:
		استری جھڑی ھیران ٿيی ٿي ت کير سمھی ٿو
	RP -> VA -> A -> RCl	Urd: عورت جو حیران ہوتی ہے کہ کون سوتا ہے Eng: woman who becomes old
mkRCl	$RP \rightarrow VA \rightarrow A \rightarrow ROI$	Eng: woman who becomes old
		Hin: औरत जो बूढ़ी बनती है
		Nep: आईमाई जो बुढी हुन्छे
		زنی که پیر می شود :Pes
		زنانی جیڑی بوڈی بندی اے Pnb:
		استرى جھڙى پوڙھى ٿيى ٿى Snd: استرى
		عورت جو بوڑھی بنتی ہے :Urd
mkRCl	$RP \rightarrow VA \rightarrow AP \rightarrow RCl$	Eng: woman who becomes very old
		Hin: औरत जो बहुत बूढ़ी बनती है
		Nep: आईमाई जो धेरै बुढी हुन्छे
		زنی که خیلی پیر می شود :Pes
		رنانی جیڑی بہت ہوڈی بندی اے Pnb:
		استری جھڑی تمام پوڑھی ٿيی ٿی :Snd
		عورت جو بہت بوڑھی بنتی ہے Urd:
mkRCl	$RP \rightarrow V2A \rightarrow NP \rightarrow A \rightarrow RCl$	Eng: woman who paints it red
		Hin: औरत जो इस को लाल रंग करती है
		Nep: आईमाई जो यो लाई रातो रँग लागाउँछे
		زنی که آن را قرمز رنگ می کند :Pes
		زنانی جیڑی اینوں لال رنگ کردی اے Pnb:
		استری جھڑی ھن کی گاڑھو رنگ کری ٿی :Snd
		عررت جو اس کو لال رنگ کرتی ہے :Urd
mkRCl	RP -> V2A -> NP -> AP -> RCl	Eng: woman who paints it very red
IIIKROI	$\prod_{i=1}^{n} \sqrt{2} X_{i} = \sum_{i=1}^{n} \sqrt{2} X_$	
		Hin: औरत जो इस को बहुत लाल रंग करती है
		Nep: आईमाई जो यो लाई धेरै रातो रँग लागाउँछे
		زنی که آن را خیلی قرمز رنگ می کند :Pes
		زنانی جیڑی اینوں بہت لال رنگ کردی اے Pnb:
		استری جھڑی ھن کی تمام ڳاڙھو رنگ کری ٿی Snd:
		عورت جو اس کو بہت لال رنگ کرتی ہے Urd:
mkRCl	$RP \rightarrow V2S \rightarrow NP \rightarrow S \rightarrow RCl$	Eng: woman who answers to him that we sleep
		Hin: औरत जो उस को जवाब देती है कि हम सोते हैं
		Nep: आईमाई जो उ लाई उत्तर दिन्छेकी होमीहरु सुत्छौँ
		زنی که به او جواب می دهد که ما می خوابیم :Pes
		زنانی جیڑی اونوں جواب دیندی اے کہ اسی سوندے واں :Pnb
		استری جیڈی ہو کی جواب ڈیٹ تی ت اسان سمھون تا : Snd: استری جھڑی ہو کی جواب ڈیی تی ت اسان سمھون تا
		Urd: عورت جو اس کو جواب دیتی ہے کہ ہم سوتے ہیں Eng: woman who asks him who sleeps
mkRCl	$RP \rightarrow V2Q \rightarrow NP \rightarrow QS \rightarrow RCl$	Eng: woman who asks him who sleeps
1		Hin: औरत जो उस से पूछती है कि कौन सोता है
		Nep: आईमाई जो उ सँग सोध्छेकी को सुत्छन्
		زنی که از او می پرسد چه کسی می خوابد Pes:
		زنانی جیڑی اونوں پچھدی اے کہ کون سوندا اے Pnb:
		استری جهڙی هو کان پڇي ٿي ت کير سمهي ٿو Snd:
		عورت جو اس سے پوچھتی ہے کہ کون سوتا ہے :Urd
mkRCl	$RP \rightarrow V2V \rightarrow NP \rightarrow VP \rightarrow RCl$	Eng: woman who begs him to sleep
		Hin: औरत जो उस से सोने की भीख मांगती है
		Nep: आईमाई जो उ लाई सुत्न आग्रह गर्छे
		زنی که از او خواهش می کند بخوابد :Pes بنانه ها در از می کند بخوابد :
		زنانی جیڑی اونوں سونا دی مانگدی اے Pnb:
1		Snd:
	1	عورت جو اس سے سونے کی التجا کرتی ہے۔Urd:
		عورت جو اس سے سوبے کی اسب کرتی ہے۔

1.0.07		
mkRCl	$RP \rightarrow A \rightarrow RCl$	Eng: woman who is old
		Hin: औरत जो बूढ़ी है
		Nep: आईमाई जो बुढी छे
		Pes: زنَّى که پیر است
		زنانی جیڑی ہوڈی اے Pnb:
		استری جھڑی پوڑھی اھی :Snd
		عورت جو بوڑھی ہے Urd:
mkRCl	$RP \rightarrow A \rightarrow NP \rightarrow RCl$	Eng: woman who is older than he
		Hin: औरत जो उस से बूढ़ी है
		Nep: आईमाई जो उ भन्दा बुढी छे
		زنی که پیر تر از او است :Pes
		زنانی جیڑی اورے توں بوڈی اے Pnb:
		استری جھڑی ھو کان پوڑھی اھی :Snd
		عورت جو اس سے بوڑھی ہے :Urd:
mkRC1	$RP \rightarrow AP \rightarrow RCl$	Eng: woman who is very old
minor		Hin: औरत जो बहुत बूढ़ी है
		Nep: आईमाई जो धेरै बुढी छे
		رنی که خیلی پیر است :Pes
		زنانی جیڑی بہت بوڈی اے Pnb:
		استری جھڑی تمام پوڑھی اھی : م
		عورت جو بہت بوڑھی ہے :Urd
mkRCl	$RP \rightarrow NP \rightarrow RCl$	Eng: woman who is the woman
		Hin: औरत जो औरत है
		Nep: आईमाई जो आईमाई हुन्
		es: زنی که زن است
		زنانی جیڑی زنانی اے Pnb:
		استری جھڑی استری اھی :Snd
		عورت ہو عورت ہے Urd: عورت جو عورت ہ
mkRCl	$RP \rightarrow Adv \rightarrow RCl$	Eng: woman who is here
		Hin: औरत जो यहाँ है
		Nep: आईमाई जो यहाँ छे
		زنی که اینجا است :Pes
		رنانی جیڑی ایتھے اے Pnb: زنانی جیڑی ایتھے ا
		استری جھڑی ھتی اھی :Snd
		urd: عورت جو یہاں ہے
mkRCl	$RP \rightarrow NP \rightarrow V2 \rightarrow RCl$	Eng: woman whom we love
		Hin: औरत जिस को हम प्यार करते हैं
		Nep: आईमाई जो लाई हामीहरु माया गर्छौँ
		زنی که ما دوست داریم :Pes
		زنانی جن نوں اسی پیار کردے واں Pnb:
		استري جنھن سان اسان عشق کرون ٿا : Snd: استري
		عورت جس کو ہم پیار کرتے ہیں :Urd
mkRC1	RP -> ClSlash -> RCl	Eng: woman whom she loves today
minor		Hin: औरत जिस को आज वह प्यार करती है
		Nep: आईमाई जो लाई आज उनी माया गछिन्
		رنی که امروز او دوست دارد Pes: زنی که امروز او دوست دارد
		رتی که امرور او دوست دارد. Pnb: زنانی جن نوں اج او پیار کردی اے
		استری جنھن سان اچ ھو۶ عشق کری ٿی :Snd تحکیک جار ک
		عورت جس کو آج وہ پیار کرتی ہے Urd:

#### **RP** - relative pronoun

Function	Type	Example
which_RP	RP	Eng: which
		Hin: जो
		Nep: जो
		Pes: ⊲≤
		Pnb: جيڑا
		جهرًا :Snd
		Urd: جو

#### **RS** - relative

Function	Type	Example
mkRS	Conj $\text{-}>\operatorname{RS}\text{-}>\operatorname{RS}$	Eng: woman who sleeps or whom we love
		Hin: औरत जो सोती है या जिस को हम प्यार करते हैं
		Nep: आईमाई जो सुत्छे अथवा जो लाई हामीहरु माया गछौँ
		زنی که می خوابد یا که ما دوست داریم :Pes
		زنانی جیڑی سوندی اے یا جن نوں اسی پیار کردے واں Pnb:
		استری جھڑی سمھی ٿي يا جنھن سان اسان عشق کرون ٿا Snd:
		عورت جو سوتی ہے یا جس کو ہم پیار کرتے ہیں :Urd

## S - declarative sentence

Function	Туре	Example
mkS	$(Tense) \rightarrow (Ant) \rightarrow (Pol) \rightarrow Cl \rightarrow S$	Eng: she wouldn't have slept
		Hin: वह न सोएगी
		Nep: उनी सुतेकिंहुन्थि
		او نمی خوابید :Pes
		او نا شاید سوئے :Pnb
		هو۶ شاید ن سمهندی :Snd
		وہ نا شاید سوئے :Urd
mkS	$Conj \rightarrow S \rightarrow S \rightarrow S$	Eng: she sleeps and I run
		Hin: वह सोती है और मैं दौड़ता हूँ
		Nep: उनी सुत्छिन् र म कुद्छु
		او می خوابد و من می دوم :Pes
		او سوندی اے تے میں دوڑدا واں :Pnb
		هو۶ سمھی ٿي ۽ مان ڊوڙان ٿو :Snd
		وہ سوتی ہے اور میں دوڑتا ہوں :Urd
mkS	$Conj \rightarrow ListS \rightarrow S$	Eng: she sleeps, I run and you walk
		Hin: वह सोती है , मैं दौड़ता हूँ और तू चलता है
		Nep: उनी सुत्छिन् , म कुद्छु र तिमी हिड्छौ
		او می خوابد من می دوم و تو راه می روی Pes:
		او سوندی اے میں دوڑدا واں تے توں چلدا ایں :Pnb
		هو۶ سمھی ٿي مان ڊوڙان ٿو ۽ تون ھلين ٿو Snd:
		وہ سوتی ہے میں دوڑتا ہوں اور تو چلتا ہے :Urd
mkS	$Adv \rightarrow S \rightarrow S$	Eng: today she sleeps
		Hin: आज वह सोती है
		Nep: आज उनी सुत्छिन्
		امروز او می خوابد :Pes
		اج او سوندی اے Pnb: اج دی جد " bad
		اچ هو ۶ سمهی ٿی : اچ سر ۶ سمهی ٿي
		آج وہ سوتی ہے :Urd

#### SC - embedded sentence or question

Function	Type	Example
mkSC	$S \rightarrow SC$	Eng: that she sleeps
		Hin: कि वह सोती है
		Nep: की उनी सुत्छिन्
		که او می خوابد :Pes
		کہ او سوندی اے Pnb:
		ت هو۶ سمهی ٿی :Snd
		کہ وہ سوتی ہے :Urd
mkSC	$QS \rightarrow SC$	Eng: who sleeps
		Hin: कि कौन सोता है
		Nep: को सुत्छन्
		چه کسی می خوابد :Pes
		کون سوندا اے Pnb: کون سوندا ا
		Snd: كير سمھى ٿو
		کہ کون سوتا ہے :Urd

#### SSlash

Function	Туре	Example
mkSSlash	Temp $\rightarrow$ Pol $\rightarrow$ ClSlash $\rightarrow$ SSlash	Eng: she hadn't seen
		Hin: वह नहीं देख चुकी थी
		Nep: उनी हेरेकिथिइनन्
		او ندیده بود :Pes
		او نیں ویکھ گیی سبی :Pnb
		هو۶ ڏسيل ن ه۶ي :Snd
		وہ نہیں دیکھ چکی تھی Urd:

#### Sub100

Function	Туре	Example
mkSub100	Unit -> Sub100	Eng: eight
		Hin: आठ
		Nep: आठ
		هشت :Pes
		Pnb: الله
		Snd: اڬ ا
		لَتْه Urd: ٱتْه
tenfoldSub100	Unit -> Sub100	Eng: eight
		Hin: आठ
		Nep: आठ
		هشت :Pes
		Pnb: الثھ
		Snd: اٺ
		Urd: آئھ

#### Sub1000

Function	Type	Example
mkSub1000	Unit -> Sub1000	Eng: nine hundred
		Hin: नौ सौ
		Nep: नौ सय
		Pes: نهصد
		نو سو Pnb: نو سو
		Snd: نو سىو
		نو سو :Urd

# Subj - subjunction

Function	Tuno	Frample
	Type	Example
although_Subj	Subj	Eng: although she sleeps
		Hin: अगरचि वह सोती है
		Nep: तैपनि उनी सुत्छिन्
		با وجود این که او می خوابد Pes:
		پاویں او سوندی اے Pnb:
		جيتوڻيک هو۶ سمهي ٿي :Snd
		اگرچہ وہ سوتی ہے :Urd
because_Subj	Subj	Eng: because she sleeps
		Hin: क्योंकि वह सोती है
		Nep: किनभने उनी सुत्छिन्
		برای این که او می خوابد Pes: برای این که او می خوابد
		کیونکھ او سیوندی اے Pnb: کیونکھ او سیوندی ا
		چاکان تی هو۶ سمهی ٿی :Snd
		Urd: کیونکہ وہ سوتی ہے
if_Subj	Subj	Eng: if she sleeps
-	-	Hin: अगर वह सोती है
		Nep: यदि उनौ सुत्छिन्
		اگر که او می خواید :Pes
		اگر او سوندی آے Pnb:
		جيكڏهن هو ۶ سمهي ٿي :Snd
		Urd: اگر وہ سوتی ہے
that_Subj	Subj	Eng: that she sleeps
- 5	5	Hin: कि वह सोती है
		Nep: त्यो उनी सुत्छिन्
		آن که او می خوابد Pes:
		کہ او سوندی اے Pnb:
		اها هو۶ سمهی ٿي :Snd
		Urd: کہ وہ سوتی ہے
when_Subj	Subj	Eng: when she sleeps
""""	Subj	Hin: कब वह सोती है
		Nep: कहिले उनी सुत्छिन्
		Pes: وقتى كه او مى خوابد
		کدوں او سوندی اے Pnb: کدوں او سوندی اے
		جڏهن هو۶ سمهي ٿي :Snd
		جد و سوتی ہے :Urd
		جب وہ سوبی ہے ،

#### Tense - tense

Function	Type	Example
		-
futureTense	Tense	Eng: she will sleep
		Hin: वह सोएगी
		Nep: उनी सुत्नेछिन्
		او خواهد خوابيد :Pes
		او سوئے گی :Pnb
		هو۶ سمهندی هوندی :Snd
		وہ سوئے گی :Urd
pastTense	Tense	Eng: she slept
		Hin: वह सोयी
		Nep: उनी सुतिन्
		او خوابید :Pes
		او سوئى :Pnb
		هو۶ سمهیل ه۶ی :Snd
		وہ سوئی :Urd
presentTense	Tense	Eng: she sleeps
		Hin: वह सोती है
		Nep: उनी सुत्छिन्
		او می خوابد :Pes
		او سوندی آے :Pnb
		هو۶ سمهی ٿي :Snd
		وہ سوتی ہے :Urd

# Text - text consisting of several phrases

Function	Туре	Example
mkText	$Phr \rightarrow (Punct) \rightarrow (Text) \rightarrow Text$	Eng: does she sleep ? yes .
		Hin: क्या वह सोती है ? हाँ.
		Nep: के उनी सुत्छिन् ? हजुर .
		آیا او می خوابد بله Pes: 1
		کی او سوندی اے ہاں . Pnb:
		چا هو۶ سمهی ٿی هاSnd:
		Urd: کیا وہ سوتی ہے ہاں
mkText	S -> Text	Eng: she slept.
		Hin: वह सोयी .
		Nep: उनी सुतिन् .
		او خوابید :Pes
		او سوئى . Pnb:
		هو۶ سمهیل ه۶ی . :Snd
		وہ سوئی :Urd
mkText	Cl -> Text	Eng: she sleeps.
		Hin: वह सोती है .
		Nep: उनी सुत्छिन् .
		او می خوابد :Pes
		او سیوندی اے . Pnb: .
		هو۶ سمهی ٿی . Snd:
		وہ سوتی ہے :Urd
mkText	QS -> Text	Eng: did she sleep ?
		Hin: क्या वह सोयी ?
		Nep: के उनी सुतिन् ?
		آیا او خوابید :Pes
		کی او سوئی :Pnb
		چا هو۶ سمهیل ه۶ی :Snd
		کیا وہ سوئی :Urd

mkText	Text -> Text -> Text	Eng: where ? here . when ? now !
		Hin: कहाँ ? यहाँ . कब ? अब !
		Nep: कहाँ ? यहाँ . कहिले ? अहीले !
		Pes: کجا اینجا کی حالا
		کدوں ہون کتھے ایتھے .
		Snd: . کڏهن هاڻي کٿي هتي
		Urd: کہاں یہاں کب اب

## Unit

Function	Type	Example
n1_Unit	Unit	Eng: one
		Hin: एक
		Nep: एक
		Pes: کي
		Pnb: ال
		Snd: هک
		Urd: ایک
n2_Unit	Unit	Eng: two
		Hin: दो
		Nep: दुई
		Pes: دو
		Pnb: دو
		ې :Snd
		دو :Urd
n3_Unit	Unit	Eng: three
		Hin: तीन
		Nep: तीन
		Pes: سه
		Pnb: تن
		Snd: ٽى
	TT	تين Urd: تين
n4_Unit	Unit	Eng: four
		Hin: चार
		Nep: चार
		Pes: چهار
		Pnb: چار Snd: چار
		چار . چار Urd
n5_Unit	Unit	Eng: five
115_01110	Om	ितिष्ठ. १८०२ Hin: पांच
		Nep: पाँच
		Pes: پنې
		Pnb: پنج بنج
		Snd: پنج
		پي Urd: پانچ
n6_Unit	Unit	Eng: six
	~	Hin: छे
		Nep: छ
		شش Pes:
		Pnb: چھ
		Snd: ڇھ
		Urd: چھ

	TT	P
n7_Unit	Unit	Eng: seven
		Hin: सात
		Nep: सात
		Aei: هفت Pes:
		Pnb: سىت
		Snd: سىت
		Urd: سات
n8_Unit	Unit	Eng: eight
		Hin: आठ
		Nep: आठ
		Pes: هشت
		Pnb: الثم
		اٺ D Snd: ا
		Urd: آٹھ
n9_Unit	Unit	Eng: nine
		Hin: नौ
		Nep: नौ
		Pes: د
		نو Pnb: نو
		Snd: نو
		لنو :Urd

#### Utt - sentence, question, word...

Function	Туре	Example
lets_Utt	VP -> Utt	Eng: let's sleep
		Hin: आओ सोएँ
		Nep: सुतौँ
		بياييد بخوابيم :Pes
		آو سون Pnb:
		Snd: اچ سمھون
		آو سوئيں :Urd
mkUtt	$S \rightarrow Utt$	Eng: she slept
		Hin: वह सोयी
		Nep: उनी सुतिन्
		Pes: او خوابيد
		او سوئى Pnb:
		هو۶ سمهیل ه۶ی :Snd
		وہ سوئی :Urd
mkUtt	Cl -> Utt	Eng: she sleeps
		Hin: वह सोती है
		Nep: उनी सुत्छिन्
		او می خوابد :Pes
		او سوندی اے Pnb:
		هو۶ سمهی ٿی :Snd
		وہ سوتی ہے :Urd
mkUtt	$QS \rightarrow Utt$	Eng: who didn't sleep
		Hin: कौन नहीं सोया
		Nep: को सुतेनन्
		چه کسی نخوابید Pes:
		کون نیں سویا :Pnb
		کیر سمھیل ن اھی Snd: کیر سمھیل ن
		کون نہیں سویا :Urd

mkUtt	QCl -> Utt	Eng: who sleeps
		Hin: कौन सोता है
		Nep: को सुत्छन्
		چه کسی می خوابد Pes: چه کسی
		کون سوندا آے Pnb:
		کیر سمھی ٿو :Snd
	ID . Uu	کون سوتا ہے :Urd
mkUtt	IP -> Utt	Eng: who
		Hin: कौ्न
		Nep: को
		Pes: چە كسى
		Pnb: کون
		Snd: کیر
		كون Urd: كون
mkUtt	IAdv -> Utt	Eng: why
IIIKUUU	IAUV -> Utt	Hin: and
		-
		Nep: किन
		Pes: چرا
		Pnb: کیوں
		snd: ڇو
		Urd: كيوں
mkUtt	NP -> Utt	Eng: this man
	111 2 000	Hin: यह आदमी
		Nep: यो मान्छे
		این مرد :Pes
		اے بندہ :Pnb
		Snd: های ماتهو
		یہ آدمی :Urd
mkUtt	Adv -> Utt	Eng: here
		Hin: यहाँ
		Nep: यहाँ
		Pes: اينجا
		Pnb: ايتهے
		Snd: هتی
		urd: يہاں
mkUtt	VP -> Utt	Eng: to sleep
		Hin: सोना
		Nep: सुत्नु
		خوابيدن :Pes
		Pnb: سبونا
		ىلىمەت Snd: سىمەن
		Urd: سونا
mlrII++	AP -> Utt	
mkUtt	Ar -> 0it	Eng: good
		Hin: अच्छा
		Nep: राम्रो
		Pes: خوب
		Pnb: اچھا
		Snd: سندو
		Urd: اچھا
mkUtt	Card -> Utt	Eng: five
mixooo		ाजा गुरुख Hin: पांच
		Nep: पाँच
		Pes: پنج
		Pnb: پنج
		Snd: پنج
		Urd: پانچ
L	1	I

no_Utt	Utt	Eng: no
		Hin: नहीं
		Nep: होईन
		Pes: نه
		Pnb: نیں
		Snd: L
		Urd: نہیں
yes_Utt	Utt	Eng: yes
		Hin: हाँ
		Nep: हजुर
		Pes: بله
		Pnb: ہاں
		Snd: La
		urd: ہاں

### V2 - two-place verb

Function	Type	Example
have_V2	V2	Eng: to have it
		Hin: इस रखना
		Nep: यो हुनु
		اَن را داشتن :Pes
		اینوں راکھنا  Pnb:
		Snd: هن رکڻ
		Urd: اس رکھنا

### VP - verb phrase

Function	Туре	Example
mkVP	$V \rightarrow VP$	Eng: to sleep
		Hin: सोना
		Nep: सुत्नु
		Pes: خوابيدن
		Pnb: سونا
		Snd: سىمەن
		urd: سىونا
mkVP	$V2 \rightarrow NP \rightarrow VP$	Eng: to love him
		Hin: उस को प्यार करना
		Nep: उ लाई माया गर्नु
		او را دوست داشتن :Pes
		اونوں پیار کرنا Pnb: اونوں پیار کرنا
		ھو سان عشق کرڻ :Snd
		اس کو پیار کرنا Urd:
mkVP	$V3 \rightarrow NP \rightarrow NP \rightarrow VP$	Eng: to send it to him
		Hin: यह उस को भेजना
		Nep: यो उस्लाई लाई पठाउनु
		آن را برای او فرستادن Pes:
		اينوں پيجنا اونوں Pnb:
		Snd:
		Urd: یہ اس کو بھیجنا
mkVP	$VV \rightarrow VP \rightarrow VP$	Eng: to want to sleep
		Hin: सोना चाहना
		Nep: सुत्न चाहनु
		خواستن بخوابد Pes: خواستن بخوابد
		Pnb: چانا سونا
		Snd: چاھڻ سمھڻ
		سونا چاہنا Surd: سونا چاہنا

mkVP       VS -> S -> VP       Eng: to know that she sleeps         Hin: जानना कि वह सोती है       Nep: थाहा पाउनुकी उनी सुल्छिन्         Lease       Pes: عائل تا قرم على خوابد         Phb: لنائل ت هو مسوتى ہے       Snd: اللہ تا تا جامل ہے         mkVP       VQ -> QS -> VP         MkVP       VQ -> QS -> VP         Eng: to wonder who sleeps         Hin: हैरान होना कि कौन सोता है         Nep: अवमम हुनुकी को सुल्छन्         Pes:         Pnb: النائر ت كير سملى ٿو.         MkVP       V2A -> NP -> AP -> VP         Eng: to paint it red	
Hin: जानना कि वह सोती है         Nep: थाहा पाउनुकी उनी सुल्छिन्         دانستن که او می خوابد Pes: دانستن که او می خوابد         Phb: حائث ت هو سمهی تی Pnb: دانستن که او می خوابد         عائث ت هو سمهی تی Snd: حبائث ت هو سمهی تی Eng: to wonder who sleeps         MkVP       VQ -> QS -> VP         Eng: to wonder who sleeps         Hin: हैरान होना कि कौन सोता है         Nep: अचम्म हुनुकी को सुल्छन्         Pes:         Pnb: دیران بونا کہ کوں سوتا ہے         Snd: کی سوتا ہے         MkVP         VQ -> QS -> VP         Eng: to wonder who sleeps         Hin: हैरान होना कि कौन सोता है         Nep: अचमम हुनुकी को सुल्छन्         Pes:         Pnb: میران تین ت کیر سمهی تو Ndu         دیران بونا کہ کون سوتا ہے کی سوتا ہے	
Nep: খाहा पाउनुकी उनी सुत्दियन् دانستن که او می خوابد Pes: جائن ت هو۶ سمهی تی Pnb: جائن ت هو۶ سمهی تی Snd: جائن ت هو۶ سمهی تی Urd: جاننا کہ وہ سوتی ہے         mkVP       VQ -> QS -> VP         Eng: to wonder who sleeps Hin: हैरान होना कि कौन सोता है Nep: अचम्म हुनुकी को सुत्छन् Pes: Pnb: حیران ہونا کہ کون سوتا ہے Snd: Snd: کی سوتا ہے کی سوتا ہے	
دانستن که او می خوابد Pes: جائن ت هو۶ سمھی ٿي Pnb: جائن ت هو۶ سمھی ٿی Pnb: جائن ت هو۶ سمھی ٿی Snd: جائن ت هو۶ سمھی ٿی Snd: جائن ت هو۶ سمھی ٿی mkVP VQ -> QS -> VP Eng: to wonder who sleeps Hin: हैरान होना कि कौन सोता है Nep: अचम्म हुनुकी को सुत्छन् Pes: Pnb: جیران ہونا کہ کون سوتا ہے Snd: خیل سمھی ٿو Snd: جائز ت کیر سمھی ٿو Snd: جیران ہونا کہ کون سوتا ہے Snd: جیران ہونا کہ کون سوتا ہے Snd: جیران ہونا کہ کون سوتا ہے Snd: حیران ہونا کہ کون سوتا ہے Snd: Snd: Snd: Snd: Snd: Snd: Snd: Snd:	
جائڻ ت هو۶ سمھي ٿي جانئا کہ وہ سوھي ٿي Snd: جائڻ ت هو۶ سمھي ٿي Snd: بطننا کہ وہ سوتي ہے mkVP VQ -> QS -> VP Eng: to wonder who sleeps Hin: हैरान होना कि कौन सोता है Nep: अचम्म हुनुकी को सुत्छन् Pes: Pnb: العيران ٿيڻ ت کير سمھي ٿو Snd: ميران ٿيڻ ت کير سمھي ٿو Urd: جيران ہونا کہ کون سوتا ہے	
جائڻ ت هو۶ سمھي ٿي Snd: جائڻ ت مو۶ سمھي ٿي جاننا کہ وہ سوتی ہے mkVP VQ -> QS -> VP Eng: to wonder who sleeps Hin: हैरान होना कि कौन सोता है Nep: अचम्म हुनुकी को सुत्छन् Pes: Pnb: عيران ہونا کہ کون سوتا ہے Snd: دیران ہونا کہ کون سوتا ہے Urd:	
جاننا کہ وہ سوتی ہے Urd: جاننا کہ وہ سوتی ہے mkVP VQ -> QS -> VP Eng: to wonder who sleeps Hin: हैरान होना कि कौन सोता है Nep: अचम्म हुनुकी को सुत्छन् Pes: Pnb: احیران ہونا کہ کون سوتا ہے Snd: حیران ہونا کہ کون سوتا ہے	
جاننا کہ وہ سوتی ہے Urd: جاننا کہ وہ سوتی ہے mkVP VQ -> QS -> VP Eng: to wonder who sleeps Hin: हैरान होना कि कौन सोता है Nep: अचम्म हुनुकी को सुत्छन् Pes: Pnb: احیران ہونا کہ کور سوتا ہے Snd: حیران ہونا کہ کون سوتا ہے	
mkVP         VQ -> QS -> VP         Eng: to wonder who sleeps           Hin: हैरान होना कि कौन सोता है         Nep: अचम्म हुनुकी को सुत्छन्           Pes:         Pnb: العيران بونا جاح           Snd: حيران بونا كہ كون سوتا ہے         Snd: حيران بونا كہ كون سوتا ہے	
Hin: हैरान होना कि कौन सोता है Nep: अचम्म हुनुकी को सुत्छन् Pes: Pnb: حیران ہیئ ت کیر سمھی تو Snd: هیران ٹیڻ ت کیر سوتا ہے Urd: حیران ہونا کہ کون سوتا ہے	
Nep: अचम्म हुनुकी को सुत्छन् Pes: Pnb: حیران ہونا Snd: هیران ٿيڻ ت کیر سمھی ٿو Urd: حیران ہونا کہ کون سوتا ہے	
Nep: अचम्म हुनुकी को सुत्छन् Pes: Pnb: حیران ہونا Snd: هیران ٿيڻ ت کیر سمھی ٿو Urd: حیران ہونا کہ کون سوتا ہے	
Pes: حیران ہونا :Pnb: حیران ہونا Snd: میران ٿيڻ ت کیر سمھی ٿو Urd: حیران ہونا کہ کون سوتا ہے	
حیران ہونا :Pnb ھیران ٿيڻ ت کیر سمھی ٿو :Snd حیران ہونا کہ کون سوتا ہے :Urd	
ہیران ٿيڻ ت کير سمھی ٿو Snd: حيران ہونا کہ کون سوتا ہے Urd:	
حیران ہونا کہ کون سوتا ہے Urd:	
حیران ہونا کہ کون سوتا ہے Urd:	
<b>mkVP</b> $V2A = NP = AP = VP$ Find to model	
$\begin{array}{c c c c c c c c c c c c c c c c c c c $	
Hin: इस को लाल रंग करना	
Nep: यो लाई रातो रॅंग लागाउनु	
آن را قرمز رنگ کردن .'Pes	
اینوں رنگ کرنا لال :Pnb	
هن کی رنگ کرڻ ڳاڙهو :Snd	
اس کو لال رنگ کرنا Urd: اس کو لال رنگ	
mkVP V2S -> NP -> S -> VP Eng: to answer to him that she sleeps	
Hin: उस को जवाब देना कि वह सोती है	
Nep: उ लाई उत्तर दिनुकी उनी सुत्छिन्	
به او جواب دادن که او می خوابد Pes: به او جواب دادن که او می خوابد	
اونوں جواب دینا :Pnb	
هو کې جواب ڏيڻ ت هو۶ سمهی ٿی :Snd	
اس کو جواب دینا کہ وہ سوتی ہے Urd:	
ساس کو جواب دینا کہ وہ سوتی ہے         Urd: اس کو جواب دینا کہ وہ سوتی ہے           mkVP         V2Q -> NP -> QS -> VP         Eng: to ask him who sleeps	
Hin: उस से पूछना कि कौन सोता है	
Nep: उ सँग सोध्नुकी को सुत्छन्	
از او پرسیدن چه کسی می خوابد Pes:	
اونوں پچھنا :Pnb	
هو کان پڇڻ ت کير سمهي ٿو .Snd	
اس سے پوچھنا کہ کون سوتا ہے Urd: اس سے پوچھنا کہ کون سوتا ہے	
mkVP V2V -> NP -> VP -> VP Eng: to beg him to sleep	
Hin: उस से सोने की भीख मांगना	
Nep: उ लाई सुत्न आग्रह गर्नु	
از او خواهش کردن بخوابد Pes: از او خواهش کردن بخوابد	
اونوں مانگنا سونا دی :Pnb	
Snd:	
اس سے سونے کی التجا کرنا Urd: اس سے سونے کی التجا	
mkVP     Adv -> VP     Eng: to be here	
Hin: यहाँ	
Nep: यहाँ	
اینجا بودن :Pes	
Pnb: اليتفي	
هتی :Snd	
یہاں Urd:	
<b>mkVP</b> VP -> Adv -> VP Eng: to sleep here	
Hin: यहाँ सोना	
Nep: यहाँ सुत्नु	
اینجا خوابیدن :Pes	
سونا ايتهے Pnb: سنونا ا	
سمھڻ ھتي :Snd	
یہاں سونا Urd:	

mkVP	$AdV \rightarrow VP \rightarrow VP$	Eng: to always sleep
IIIKVP	Auv -> vr -> vr	Hin: हमेशा हमेशा सोना
		Nep: सधैं सुत्नु
		همیشه خوابیدن :Pes
		Pnb: سونا
		سمەن: Snd: سىمەن
		Urd: ہمیشہ ہمیشہ سونا
mkVP	$VPSlash \rightarrow NP \rightarrow VP$	Eng: to paint it black
		Hin: इस को काला रंग करना
		Nep: यो लाई कालो रँग लागाउनु
		آن را سیاه رنگ کردن Pes:
		اینوں رنگ کرنا کالا :Pnb
		ھن کی رنگ کرڻ کارو :Snd
		اس کو کالا رنگ کرنا :Urd
mkVP	VPSlash -> VP	Eng: to paint itself black
		Hin: खुद को काला रंग करना
		Nep: आँफैं लाई कालो रँग लागाउनु
		خودش را سیاه رنگ کردن . بخودش را سیاه رنگ کردن
		رنگ کرنا خود نوں کالا Pnb: رنگ کرنا خود نوں کا
		رنگ کرڻ پاڻ کي کارو . Snd: رنگ کرڻ پاڻ کي
		خود کو کالا رنگ کرنا :Urd
passiveVP	V2 -> VP	Eng: to be loved
passiven	V2 / V1	Hin: प्यार करना
		Nep: माया गर्नु
		دوست داشتن Pes:
		یار کرنا Pnb: یا
		پیر درت . مشق کرڻ :Snd
		لیسی دره Urd: پیار کرنا
passiveVP	V2 -> NP -> VP	Eng: to be loved by her
passivevr		Hin: उस से प्यार करना
		Nep: उनी लाइ माया गर्नु
		Tep. 541 (13) 414 14 Pes: توسط او دوست داشتن
		پیار کرنا اونوں :Pnb
		عشق کرڻ هو هٿان :Snd
		اس سے پیار کرنا :Urd
progressiveVP	$VP \rightarrow VP$	Eng: to be sleeping
		Hin: सोना
		Nep: सुतदै
		خوابيدن :Pes
		Pnb: سونا
		سمھڻ :Snd
		Urd: سونا
reflexiveVP	$V2 \rightarrow VP$	Eng: to love itself
		Hin: खुद को प्यार करना
		Nep: आफैं लाई माया गर्नु
		خودش را دوست داشتن Pes: خودش را
		پیار کرنا خود نوں :Pnb
		عشق کرڻ پاڻ سان :Snd
		خود کو پیار کرنا :Urd
	1	

Function	Туре	Example
mkVPSlash	$V2 \rightarrow VPSlash$	Eng: whom does she see
		Hin: किस को वह देखती है
		Nep: कासलाई उनी हेर्छिन्
		چه کسی را او می بیند :Pes
		کون او ویکھدی اے Pnb:
		کیر هو۶ ڏسنی ٿي :Snd
		کس کو وہ دیکھتی ہے :Urd
mkVPSlash	V2A -> AP -> VPSlash	Eng: whom does she paint red
		Hin: किस को वह लाल रंग करती है
		Nep: कासलाई उनी रातो रँग लागाउँछिन्
		چه کسی را او قرمز رنگ می کند  :Pes
		کون او لال رنگ کردی اے Pnb: کون او لال رنگ کردی ا
		کیر هو۶ ڳاڙهو رنگ کړی ٿي Snd:
		کس کو وہ لال رنگ کرتی ہے :Urd
mkVPSlash	$V2Q \rightarrow QS \rightarrow VPSlash$	Eng: whom does she ask where I sleep
		Hin: किस को वह पूछती है कि कहाँ मैं सोता हूँ
		Nep: कासलाई उनी सोध्छिन्की कहाँ म सुत्छु
		از چه کسی او می پرسد کجا من می خوابم :Pes
		کون او پچھدی اے کہ کتھے میں سوندا واں :Pnb
		کير هو۶ پڇي ٿي تکٿي مان سمھان ٿو.
		Urd: کس کو وہ پوچھتی ہے کہ کہاں میں سوتا ہوں Eng: to whom does she answer that I sleep
mkVPSlash	V2S -> S -> VPSlash	Eng: to whom abes she answer that I steep Hin: किस को वह जवाब देती है कि मैं सोता हूँ
		Nep: कासलाई उनी उत्तर दिन्छिन्की म सुत्छ
		به چه کسی او جواب می دهد که من می خوابم . Pes: به چه کسی او جواب می دهد که من می خوابم
		جا چه چه خلسی او جواب شی دهند که من شی خوابم . کون او جواب دیندی اے کہ میں سوندا واں :Pnb
		کرن ہو جوب ڈیسٹی سے میں سولنہ ون کبر ہوع جواب ڏيي ٿي ت مان سمھان ٿو
		کس کو وہ جواب دیتی ہے کہ میں سوتا ہوں 'Urd
mkVPSlash	V2V -> VP -> VPSlash	Eng: whom does she beq to sleep
		Hin: किस को वह सोने की भीख मांगती है
		Nep: कासलाई उनी सुत्न आग्रह गर्छिन्
		از چه کسی او خواهش می کند بخوابد :Pes
		کون او سونا دی مانگدی اے Pnb:
		Snd:
		کس کو وہ سونے کی التجا کرتی ہے :Urd
mkVPSlash	$VV \rightarrow VPSlash \rightarrow VPSlash$	Eng: whom does she want to see
		Hin: किस को वह देखना चाहती है
		Nep: कासलाई उनी हेर्न चाहन्छिन्
		چه کسی را او می خواهد ببیند :Pes
		کون او ویکھنا چاندی اے :Pnb
		کیر هو۶ ڏسڻ چاهي ٿي :Snd
		کس کو وہ دیکھنا چاہتی ہے :Urd

#### VPSlash - verb phrase missing complement

### $\mathbf{V}\mathbf{V}$ - verb-phrase-complement verb

Function	Type	Example
can_VV	VV	Eng: to be able to sleep
		Hin: सो सकना
		Nep: सुत्न सक्नु
		Pes:
		سىكنا سىون :Pnb
		سىگەن سىمەن : Snd: سىگەن سىمەن
		سو سکنا :Urd

want_VV	VV	Eng: to want to sleep
		Hin: सोना चाहना
		Nep: सुत्न चाहनु
		خواستن بخوابد Pes: خواستن بخوابد
		Pnb: چانا سونا
		چاھن سمھڻ :Snd
		Urd: سونا چاہنا

## Lexical Paradigms

#### Paradigms for English

source ../src/english/ParadigmsEng.gf

Function	Туре	Explanation
Gender	Туре	-
human	Gender	-
nonhuman	Gender	-
Number	Туре	-
singular	Number	-
plural	Number	-
npNumber	NP -> Number	exctract the number of a noun phrase
mkN	(flash : Str) -> N	plural s, incl. flash-flashes, fly-flies
mkN	(man,men : Str) -> N	irregular plural
mkN	(man,men,man's,men's : Str) -> $N$	irregular genitives
mkN	Gender $-> N -> N$	default nonhuman
mkN	Str -> N -> N	e.g. baby + boom
mkN2	N -> N2	e.g. wife of (default prep. to)
mkN2	N -> Prep -> N2	e.g. access to
mkN3	$N \rightarrow Prep \rightarrow Prep \rightarrow N3$	e.g. connection from $x$ to $y$
mkPN	Str -> PN	_
mkA	(happy : Str) $-> A$	regular adj, incl. happy-happier, rude-ruder
mkA	(fat,fatter : Str) -> A	irreg. comparative
mkA	(good,better,best,well : Str) -> A	completely irreg.
compoundA	A -> A	force comparison with more/most
simpleA	A -> A	force comparison with -er,-est
irregAdv	A -> Str -> A	adverb irreg, e.g. "fast"
mkA2	A -> Prep -> A2	absent from
mkAdv	Str -> Adv	e.g. today
mkAdV	Str -> AdV	e.g. always
mkAdA	Str -> AdA	e.g. quite
mkAdN	Str -> AdN	e.g. approximately
mkPrep	Str -> Prep	e.g. "in front of"
noPrep	Prep	no preposition
mkV	$(cry : Str) \rightarrow V$	regular, incl. cry-cries, kiss-kisses etc
mkV	(stop, stopped : Str) -> $ m V$	reg. with consonant duplication
mkV	(drink, drank, drunk : Str) -> V	ordinary irregular
mkV	(go, goes, went, gone, going : Str) -> ${ m V}$	totally irregular
mkV	Str -> V -> V	fix compound, e.g. under+take
partV	$V \rightarrow Str \rightarrow V$	with particle, e.g. $switch + on$
reflV	V -> V	reflexive e.g. behave oneself
mkV2	V -> V2	transitive, e.g. hit
mkV2	$V \rightarrow Prep \rightarrow V2$	with preposition, e.g. believe in
mkV3	V -> V3	ditransitive, e.g. give,
mkV3	V -> Prep -> Prep -> V3	two prepositions, e.g. speak, with, about
mkVS	V -> VS	sentence-compl e.g. say (that S)
mill v D		

mkVV	$V \rightarrow VV$	e.g. want (to VP)
ingVV	$V \rightarrow VV$	e.g. start (VPing)
mkV2V	$V \rightarrow Prep \rightarrow Prep \rightarrow V2V$	e.g. want (noPrep NP) (to VP)
ingV2V	$V \rightarrow Prep \rightarrow Prep \rightarrow V2V$	e.g. prevent (noPrep NP) (from VP-ing)
mkVA	V -> VA	e.g. become (AP)
mkV2A	$V \rightarrow Prep \rightarrow V2A$	e.g. paint (NP) (AP)
mkVQ	$V \rightarrow VQ$	e.g. wonder (QS)
mkV2Q	$V \rightarrow Prep \rightarrow V2Q$	e.g. ask (NP) (QS)

### Paradigms for Hindi/Urdu

source ../src/urdu/ParadigmsUrd.gf

Function	Туре	Explanation
masculine	Gender	-
feminine	Gender	-
singular	Number;	-
plural	Number;	-
mkN	Str -> N	Regular nouns e.g. laRka, gender is judged from noun ending
mkN	Str -> Gender -> N	nouns whose gender is irregular e.g. aadmy
mkN	(x1,_,_,_,x6 : Str) -> Gender -> N	worst case constructor
mkN2	N -> Prep -> Str -> N2;	e.g. maN ky
mkN3	$N \rightarrow Prep \rightarrow Str \rightarrow Str \rightarrow N3$	e.g. faSlh - sE - ka
mkCmpdNoun	Str -> N -> N	e.g. talab elm
mkPN	Str -> PN	e.q. John
demoPN	Str -> Str -> Str -> Quant	-
mkDet	Str -> Str -> Str -> Str -> Det	-
mkIP	(x1,x2,x3:Str) -> Number -> Gender -> IP	-
mkAdN	Str -> AdN	-
mkA	Str-> A	e.q accha
mkA	Str -> Str -> A2	e.g sE Xady krna
mkA2	A -> Str -> A2	-
mkCompoundA	Str -> Str -> A	e.q dra hwa
mkV	Str -> V	regular verbs e.g. sona
mkV2	Str -> V2	e.g. pyna
mkV2	V -> V2	e.g. pyna
mkV2	V -> Str -> V2	e.g. bnd krna
dirV2	V -> V2	-
mkV3	$V \rightarrow Str \rightarrow Str \rightarrow V3;$	e.g. bycna
mkV2V	$V \rightarrow Str \rightarrow Str \rightarrow Bool \rightarrow V2V$	e.q. eltja krna - sE - kw
dirdirV3	V -> V3	-
compoundV	Str -> V -> V	e.g. barX hwna
compoundV	Str -> V2 -> V	e.g. bnd krna
mkAdv	Str -> Adv	e.g yhaN
mkAdv	Str -> Str -> Adv	-
mkPrep	Str -> Str -> Prep	e.g. ka - ky
mkIQuant	Str -> IQuant	-
mkConj	Str -> Conj	and (plural agreement)
mkConj	Str -> Number -> Conj	or (agrement number given as argument)
mkConj	Str -> Str -> Conj	both and (plural)
mkConj	Str -> Str -> Number -> Conj	either or (agrement number given as argument)
mkConj	Str -> Conj	-
mkConj	Str -> Number -> Conj	-
mkConj	Str -> Str -> Conj	-
mkConj	Str -> Str -> Number -> Conj	-
mk2Conj	Str -> Str -> Number -> Conj	-

mkVS	$V \rightarrow VS;$	e.g drna
mkVV	$V \rightarrow VV$	-
mkAdA	Str -> AdA	-
mkVQ	$V \rightarrow VQ$	e.g. janna

#### Paradigms for Punjabi

source ../src/punjabi/ParadigmsPnb.gf

Function	Туре	Explanation
masculine	Gender	-
feminine	Gender	-
singular	Number;	-
plural	Number;	-
mkN	Str -> N	Regular nouns e.g. 'munda', gender is judged from noun ending
mkN2	N -> Prep -> Str -> N2;	e.g. maN da
mkN2 mkCmpdNoun	$\text{Str} \rightarrow \text{N} \rightarrow \text{N}$	-
mkChipaNoun	$Str \rightarrow PN$	- e.g. John
mkPN	Str -> Gender -> PN	-
demoPN	Str -> Str -> Str -> Quant	-
	$Str \rightarrow Str \rightarrow Str \rightarrow Str \rightarrow Str$	
mkDet		-
mkIP	(x1,x2,x3,x4:Str) -> Number -> Gender -> IP	-
mkAdN	Str -> AdN	-
mkA	Str-> A	e.g. changa
mkA	Str -> Str -> A2	-
mkV	Str -> V	e.g. saona
mkV2	Str -> V2	e.g. khana
mkV2	$V \rightarrow V2$	-
mkV2	$V \rightarrow Str \rightarrow V2$	-
mkV3	$V \rightarrow Str \rightarrow Str \rightarrow V3;$	$e.g. \ vechna$
mkV2V	$V \rightarrow Str \rightarrow Str \rightarrow Bool \rightarrow V2V$	e.g. mangna
compoundV	$Str \rightarrow V \rightarrow V$	e.g. bnd krna
compoundV	Str -> V2 -> V	-
mkAdv	Str -> Adv	e.g. aj
mkPrep	Str -> Prep	e.g  da
mkQuant1	Pron -> Quant	-
mkIQuant	Str -> Str -> Str -> Str -> IQuant	-
mkQuant1	Pron -> Quant	-
mkConj	Str -> Conj	and (plural agreement)
mkConj	Str -> Number -> Conj	or (agrement number given as argument)
mkConj	Str -> Str -> Conj	both and (plural)
mkConj	Str -> Str -> Number -> Conj	either or (agreement number given as argu-
5		ment)
mkConj	Str -> Conj	-
mkConj	Str -> Number -> Conj	-
mkConj	Str -> Str -> Conj	_
mkConj	Str -> Str -> Number -> Conj	-
mk00nj mk2Conj	Str -> Str -> Number -> Conj	-
mkzconj		-

#### Paradigms for Persian

source ../src/persian/ParadigmsPes.gf

Function	Туре	Explanation
animate	Animacy	-
inanimate	Animacy	-

singular	Number;	-
plural	Number;	-
mkN01	Str -> Animacy -> Noun	-
mkN01 mkN02	$Str \rightarrow Animacy \rightarrow Noun$	-
mkN2	$N \rightarrow Prep \rightarrow Str \rightarrow N2;$	-
mkN3	$N \rightarrow Prep \rightarrow Str \rightarrow N2;$ N -> Prep -> Str -> Str-> N3	-
mkN3 mkCmpdNoun1	$N \rightarrow Prep \rightarrow Str \rightarrow Str \rightarrow NS$ Str $\rightarrow N \rightarrow N$	-
mkCmpdNoun1 mkCmpdNoun2	$N \rightarrow Str \rightarrow N$	-
mkCMpaNoun2 mkPN		
	Str -> Animacy -> PN	-
personalPN	Str -> Number -> PPerson -> Pron	-
demoPN	Str -> Str -> Str -> Quant	-
mkDet	Str -> Number -> Det	-
mkDet	Str -> Number -> Bool -> Det	-
mkIP	(x1,x2,x3,x4:Str) -> Number -> Gender -> IP	-
mkAdN	Str -> AdN	-
mkA	Str-> A	-
mkA	Str -> Str -> A	-
mkA	Str -> Str -> A2	-
mkV	Str -> Str -> V	-
haveVerb	V	-
mkV_1	Str -> V	-
mkV_2	Str -> V	-
mkV2	$V \rightarrow V2$	-
mkV2	$V \rightarrow Str \rightarrow V2$	-
mkV2	$V \rightarrow Str \rightarrow Bool \rightarrow V2$	-
mkV3	$V \rightarrow Str \rightarrow Str \rightarrow V3;$	-
mkV2V	$V \rightarrow Str \rightarrow Str \rightarrow Bool \rightarrow V2V$	-
compoundV	$Str \rightarrow V \rightarrow V$	-
compoundV	Str -> V2 -> V	-
mkAdv	Str -> Adv	-
mkPrep	Str -> Prep	-
mkQuant	Str -> Str -> Quant	-
mkConj	Str -> Conj	and (plural agreement)
mkConj	Str -> Number -> Conj	or (agrement number given as argument)
mkConj	Str -> Str -> Conj	both and (plural)
mkConj	Str -> Str -> Number -> Conj	either or (agrement number given as argu-
č	· ·	ment)
mkConj	Str -> Conj	-
mkConj	Str -> Number -> Conj	-
mkConj	Str -> Str -> Conj	-
mkConj	Str -> Str -> Number -> Conj	-
mk2Conj	Str -> Str -> Number -> Conj	-
mkVV	V -> VV	-

#### Paradigms for Sindhi

source ../src/sindhi/ParadigmsSnd.gf

Function	Туре	Explanation
masculine	Gender	-
feminine	Gender	-
singular	Number;	-
plural	Number;	-
mkN2	$N \rightarrow Prep \rightarrow Str \rightarrow N2;$	-
mkN3	$N \rightarrow Prep \rightarrow Str \rightarrow Str \rightarrow N3$	-
mkCmpdNoun	$Str \rightarrow N \rightarrow N$	-
mkPN	Str -> PN	-
mkPN	Str -> Gender -> PN	-

demoPN	Str -> Str -> Str -> Quant	-
mkDet	Str -> Str -> Str -> Str -> Det	-
mkIP	(x1,x2,x3,x4:Str) -> Number -> Gender -> IP	-
mkAdN	Str -> AdN	-
mkA	Str-> A	-
mkA	Str -> Str -> A2	-
mkV	Str -> V	-
mkV2	Str -> V2	-
mkV2	V -> V2	-
mkV2	V -> Str -> V2	-
mkV3	$V \rightarrow Str \rightarrow Str \rightarrow V3;$	-
mkV2V	$V \rightarrow Str \rightarrow Str \rightarrow Bool \rightarrow V2V$	-
compoundV	$Str \rightarrow V \rightarrow V$	-
compoundV	Str -> V2 -> V	-
mkAdv	Str -> Adv	-
mkPrep	Str -> Prep	-
mkQuant1	Pron -> Quant	-
mkIQuant	Str -> Str -> Str -> Str -> IQuant	-
mkQuant1	Pron -> Quant	-
mkConj	Str -> Conj	and (plural agreement)
mkConj	Str -> Number -> Conj	or (agrement number given as argument)
mkConj	Str -> Str -> Conj	both and (plural)
mkConj	Str -> Str -> Number -> Conj	either or (agrement number given as argu-
		ment)
mkConj	Str -> Conj	-
mkConj	Str -> Number -> Conj	-
mkConj	Str -> Str -> Conj	-
mkConj	Str -> Str -> Number -> Conj	-
mk2Conj	Str -> Str -> Number -> Conj	-
mkVV	$V \rightarrow VV$	-

#### Paradigms for Nepali

source ../src/nepali/ParadigmsNep.gf

Function	Туре	Explanation
masculine	Gender	-
feminine	Gender	-
singular	Number	-
plural	Number	-
human	NType	-
profession	NType	-
living	NType	-
regN	Str -> N	-
regN	Str -> NPerson -> N	-
regN	Str -> $NType -> N$	-
regN	Str -> NType -> NPerson -> N	-
mkNF	Str -> N	-
mkNF	Str -> NPerson -> N	-
mkNF	Str -> NType -> N	-
mkNF	Str -> NType -> NPerson -> N	-
mkNUC	Str -> N	-
mkNUC	Str -> Gender -> N	-
mkNUC	Str -> Gender -> NType -> N	-
mkNUC	Str -> Gender -> NType -> NPerson -> N	-
mkNUC	Str -> NType -> Gender -> N	-
mkN2	$N \rightarrow Prep \rightarrow Str \rightarrow N2$	-
mkN2	$N \rightarrow Prep \rightarrow Str \rightarrow NType \rightarrow N2$	-

mkN2	N -> Prep -> Str -> NType -> NPerson -> N2	-
mkN2	$N \rightarrow Prep \rightarrow Str \rightarrow N2;$	-
mkN3	$N \rightarrow Prep \rightarrow Prep \rightarrow Str \rightarrow N3$	-
mkN3	$N \rightarrow Prep \rightarrow Prep \rightarrow Str \rightarrow NType \rightarrow N3$	-
mkN3	$N \rightarrow Prep \rightarrow Prep \rightarrow Str \rightarrow N3$	-
mkCmpdNoun	$\frac{N - 2 \ln p - 2 \ln p - 2 \ln p}{S tr - 2 N}$	-
mkPN	$Str \rightarrow PN$	-
mkPN	Str -> Gender -> NPerson -> PN	-
mkPN	Str -> Gender -> NType -> NPerson -> PN	
demoPN	Str $\rightarrow$ Str $\rightarrow$ Str $\rightarrow$ Str $\rightarrow$ Str $\rightarrow$ Quant	-
mkDet	(s1,s2:Str -> Number -> Det	-
mkDet	(s1,s2:Str) -> Number -> Det (s1,s2,s3,s4:Str) -> Number -> Det	
		-
mkIDetn	(s1,s2:Str) -> Number -> IDet	-
mkIP	(x1,x2,x3,x4:Str) -> Number -> IP	-
mkA	Str-> A	-
mkA	Str -> Str -> A2	-
mkV	Str -> V	-
mkV2	Str -> V2	-
mkV2	$V \rightarrow V2$	-
mkV2	$V \rightarrow Str \rightarrow V2$	-
mkV3	$V \rightarrow Str \rightarrow Str \rightarrow V3$	-
mkV2V	$V \rightarrow Str \rightarrow Str \rightarrow Bool \rightarrow V2V$	-
compoundV	$Str \rightarrow V \rightarrow V$	-
compoundV	Str -> V2 -> V	-
mkAdv	Str -> Adv	e.g. today
mkAdV	Str -> AdV	e.g. always
mkAdA	Str -> AdA	e.g. quite
mkAdN	Str -> AdN	e.g. approximately
mkPrep	Str -> Prep	-
noPrep	Prep	-
mkQuant	Pron -> Quant	-
mkQuant	(s1,s2,s3,s4:Str) -> Quant	-
mkQuant	$(s1,s2:Str) \rightarrow Quant$	-
mkConj	Str -> Conj	and (plural agreement)
mkConj	Str -> Number -> Conj	or (agrement number given as argument)
mkConj	Str -> Str -> Conj	both and (plural)
mkConj	Str -> Str -> Number -> Conj	either or (agrement number given as argument)
mkConj	Str -> Conj	-
mkConj		-
	Str $->$ Number $->$ Con	-
0	Str -> Number -> Conj Str -> Str -> Conj	-
mkConj mkConj	Str -> Number -> Conj Str -> Str -> Conj Str -> Str -> Number -> Conj	

# Bibliography

- [Agnihotri, 2007] Agnihotri, R. K. (2007). *Hindi: An Essential Grammar.* London/New York: Routledge.
- [Ahsan et al., 2010] Ahsan, A., Kolachina, P., Kolachina, S., Sharma, D. M., and Sangal, R. (2010). Coupling statistical machine translation with rulebased transfer and generation. In *The Ninth Conference of the Association* for Machine Translation in the Americas.
- [Angelov, 2011] Angelov, K. (2011). The Mechanics of the Grammatical Framework. PhD thesis, Chalmers University Of Technology. ISBN 978-91-7385-605-8.
- [Angelov and Ranta, 2009] Angelov, K. and Ranta, A. (2009). Implementing Controlled Languages in GF. In CNL-2009, Controlled Natural Language Workshop, Marettimo, Sicily, 2009.
- [Attempto, 2008] Attempto (2008). Attempto Project Homepage. http://attempto.ifi.uzh.ch/site/.
- [Bahrani et al., 2011] Bahrani, M., Sameti, H., and Manshadi, M. H. (December 2011). A computational grammar for persian based on gpsg. Lang Resources & Evaluatio, Volume 45(Issue 4):387–408.
- [Bender and Flickinger, 2005] Bender, E. and Flickinger, K. (2005). Rapid prototyping of scalable grammars: Towards modularity in extensions to a language-independent core. In Proceedings of the 2nd International Joint Conference on Natural Language Processing IJCNLP-05 (Posters/Demos), Jeju Islan, Korea.
- [Bhattacharyya, 2010] Bhattacharyya, P. (2010.). Indowordnet. In *Lexical Resources Engineering Conference 2010 (LREC 2010)*, Malta.
- [Blake, 1990] Blake, B. (1990). Relational Grammar. Routledge, London.

- [Bringert et al., 2011] Bringert, B., Hallgren, T., and Ranta., A. (2011). Gf resource grammar library synopsis. www.grammaticalframework.org/lib/doc/synopsis.html.
- [Butt, 1993] Butt, M. (1993). The Structures of Complex Predicate in Hindi Stanford. PhD thesis, stanford university.
- [Butt et al., 2002] Butt, M., Dyvik, H., King, T., Masuichi, H., and Rohrer, C. (2002). The parallel gramar project. In COLING 2002, Workshop on Grammar Engineering and Evaluation, pages pp. 1–7.
- [Butt and King, 2007] Butt, M. and King, T. (2007). Urdu in a parallel grammar development environment. In T. Takenobu and C.-R. Huang (eds.) Language Resources and Evaluation: Special Issue on Asian Language Processing: State of the Art Resources and Processing, 41:191–207.
- [Caprotti, 2006] Caprotti, O. (2006). WebALT! Deliver Mathematics Everywhere. In Proceedings of SITE 2006. Orlando March 20-24. http://webalt.math.helsinki.fi/content/e16/e301/e512/ PosterDemoWebALT\_eng.pdf.
- [Caprotti and Saludes, 2012] Caprotti, O. and Saludes, J. (2012). The gf mathematical grammar library. In Conference on Intelligent Computer Mathematics /OpenMath Workshop.
- [Carbonell et al., 1992] Carbonell, J., Mitamura, T., and Nuberg, E. (1992). The kant perspective: A critique of pure transfer (and pure interlingua, pure statistics, ...). In In the Proceedings of the Forth International Conference on Theoretical and Methodological Issues in Machine Translatio of Natural Languages, pages 225–235.
- [Carl and Ivan, 1994] Carl, P. and Ivan, A. (1994). Head-driven phrase structure grammar. *Chicago: University of Chicago Press.*
- [Census-India, 2001] Census-India (2001). Abstract of Speakers' Strength of Languages and Mother Tounges. Government of India. http://www.censusindia.gov.in.
- [Census-Pakistan, 1998] Census-Pakistan (1998). Population by Mother Toung. http://www.census.gov.pk/MotherTongue.htm.

[Chomsky, 1957] Chomsky, N. (1957). Syntactic Structures. The Hague:Mounton.

- [Collins, 1997] Collins, M. (1997). Three generative, lexicalised models for statistical parsing. In Proceedings of the eighth conference on European chapter of the Association for Computational Linguistics, EACL '97, pages 16–23, Stroudsburg, PA, USA. Association for Computational Linguistics. http://dx.doi.org/10.3115/979617.979620.
- [Copestake, 2002] Copestake, A. (2002). Implementing typed feature structure grammars. *CSLI Publications*. The LKB grammars development system widely used for HPSG.
- [Curry, 1961] Curry, H. B. (1961). Some logical aspects of grammatical structure. In Jakobson, R., editor, Structure of Language and its Mathematical Aspects: Proceedings of the Twelfth Symposium in Applied Mathematics, pages 56–68. American Mathematical Society.
- [Dalrymple, 2001] Dalrymple, M. (2001). Lexical functional grammar. Syntax and Semantics Series. New York: Academic Press., (42). ISBN 0126135347.
- [de Melo and Weikum, 2009] de Melo, G. and Weikum, G. (2009). Towards a universal wordnet by learning from combined evidence. In Proceedings of the 18th ACM Conference on Information and Knowledge Management (CIKM 2009), pages 513–522, New York, NY, USA. ACM.
- [Détrez and Ranta, 2012] Détrez, G. and Ranta, A. (2012). Smart paradigms and the predictability and complexity of inflectional morphology. In *EACL*, pages 645–653.
- [Devi, 2012] Devi, J. (2012). Implementing gf resource grammar for sindhi a subtitle that can be quite long if necessary.
- [Dorr et al., 1998] Dorr, B. J., Jordan, P. W., and Benoit, J. W. (1998). A survey of current paradigms in machine translation.
- [EuroWordNet, 1996] EuroWordNet (1996). Eurowordnet. http://www.illc.uva.nl/EuroWordNet/.
- [Flagship, 2012] Flagship (2012). Undergraduate program and resource center for Hindi-Urdu at the University of Texas at Austin. http://hindiurduflagship.org/about/two-languages-or-one/.

- [Forsberg and Ranta, 2004] Forsberg, M. and Ranta, A. (2004). Functional Morphology. In *ICFP 2004, Showbird, Utah*, pages 213–223.
- [Gazdar et al., 1985] Gazdar, G., Klein, E., Pullum, G., and Sag, I. (1985). Generalized Phrase Structure Grammar. Basil Blackwell, Oxford.
- [Giménez and Màrquez, 2010] Giménez, J. and Màrquez, L. (2010). Asiya: An Open Toolkit for Automatic Machine Translation (Meta-)Evaluation. The Prague Bulletin of Mathematical Linguistics, I(94):77–86.
- [Grishman and Kosaka, 1992] Grishman, R. and Kosaka, M. (1992). Combining rationalist and empiricist approaches to machine translation. In In the Proceedings of the Forth International Conference on Theoretical and Methodological Issues in Machine Translatio of Natural Languages, pages 263–274.
- [Huet, 2005] Huet, G. (2005). functional toolkit А for morphological and phonological processing, application to a san-Journal of Functional Programming, skrit tagger. 15:573-614.http://journals.cambridge.org/article\_S0956796804005416.
- [Humayoun, 2006] Humayoun, M. (2006). Urdu Morphology, Orthography and Lexicon Extraction. MSc Thesis, Department of Computing Science, Chalmers University of Technology.
- [Humayoun and Ranta, 2010] Humayoun, M. and Ranta, A. (2010.). Developing punjabi morphology, corpus and lexicon. In *The 24th Pacific Asia* conference on Language, Information and Computation., pages pp.163– 172.
- [Hussain, 2004] Hussain, S. (2004). Urdu localization project. In COL-ING:WORKSHOP ON Computational Approaches to Arabic Script-based Languages, pages pp. 80–81.
- [Jha et al., 2001] Jha, S., Narayan, D., Pande, P., and Bhattacharyya, P. (2001). A wordnet for hindi. In *International Workshop on Lexical Re*sources in Natural Language Processing, Hyderabad, India.
- [Johannisson, 2005] Johannisson, K. (2005). Formal and Informal Software Specifications. PhD thesis, Computer Science, Göteborg University.
- [Joshi, 2012] Joshi, M. M. (2012). Save urdu from narrow minded politics. Bombay: The Times of India.

- [Kachru, 2006] Kachru, Y. (2006). Hindi (London Oriental and African Language Library). Philadelphia: John Benjamins Publ. Co.
- [Kale, 1894] Kale, M. R. (1894). A Higher Sanskrit Grammar, Delhi: Motilal Banarsidass. W. H. Allen & co.
- [Kaljurand and Kuhn, 2013] Kaljurand, K. and Kuhn, T. (2013). A multilingual semantic wiki based on Attempto Controlled English and Grammatical Framework. In Proceedings of the 10th Extended Semantic Web Conference (ESWC 2013). Springer.
- [Khalid et al., 2009] Khalid, U., Karamat, N., Iqbal, S., and Hussain, S. (2009). Semi-automatic lexical functional grammar development. In Proceedings of the Conference on Language & Technology.
- [Lehal., 2009] Lehal., G. S. (2009.). A survey of the state of the art in punjabi language processing. Language In India, Volume 9(No. 10):pp. 9–23.
- [Lindén and Carlson, 2010] Lindén, K. and Carlson, L. (2010). Finnwordnet – wordnet pá finska via översättning. LexicoNordica – Nordic Journal of Lexicography, 17:119–140.
- [Ljunglöf, 2004] Ljunglöf, P. (2004). The Expressivity and Complexity of Grammatical Framework. PhD thesis, Dept. of Computing Science, Chalmers University of Technology and Gothenburg University. http://www.cs.chalmers.se/ peb/pubs/p04-PhD-thesis.pdf.

[Mahootiyan, 1997] Mahootiyan, S. (1997). Persian. Routledge.

- [Martin-Löf, 1982] Martin-Löf, P. (1982). Constructive mathematics and computer programming. In Cohen, Los, Pfeiffer, and Podewski, editors, *Logic, Methodology and Philosophy of Science VI*, pages 153–175. North-Holland, Amsterdam.
- [Masica, 1991] Masica, C. (1991). *The Indo-Aryan Languages*. Cambridge, Cambridge University Press.
- [Megerdoomian, 2000] Megerdoomian, K. (2000). Persian computational morphology: A unification-based approach memoranda in computer and cognitive science. Computing Research Laboratory New Mexico State University Las Cruces, New Mexico. (http://www.zoorna.org/papers/MCCS320.pdf) (Last accessed June 2011).

- [Meurers et al., 2002] Meurers, W. D., Penn, G., and Richterin, F. (2002). A web-based instructional platform for constraint-based grammar formalisms and parsing,. In *Proceedings of the Effective Tools and Methodologies for Teaching NLP and CL*, page pp. 18–25.
- [Miller, 1995] Miller, G. A. (1995). Wordnet: A lexical database for english. Communications of the ACM, 38:39–41.
- [Monier-Williams, 1846] Monier-Williams, M. (1846). A Practical Grammar Of The Sanskrit Language Arranged With Reference To The Classical Languages Of Europe For The Use Of English Students. W. H. Allen & co.
- [Montague, 1974] Montague, R. (1974). *Formal Philosophy*. Yale University Press, New Haven. Collected papers edited by Richmond Thomason.
- [Müller and Ghayoomi, 2010] Müller, S. and Ghayoomi, M. (2010). Pergram: A trale implementation of an hpsg fragment of persian. In Proceedings of the International Multiconference on Computer Science and Information Technology, page pp. 461–467. ISBN 978-83-60810-22-4, ISSN 1896-7094.
- [Naim, 1999] Naim, C. (1999). Introductory Urdu, 2 volumes. Revised 3rd edition. Chicago: University of Chicago.
- [NCERT, 2012] NCERT (2012). *Mathematics textbooks (English and Hindi)*. New Delhi: National Council for Educational Research and Training.
- [Paauw, 2009] Paauw, S. (2009). One land, one nation, one language: An analysis of indonesia's national language policy. University of Rochester Working Papers in the Language Sciences, 5(1):2–16.
- [Ranta, 2004] Ranta, A. (2004). Grammatical Framework: A Type-Theoretical Grammar Formalism. The Journal of Functional Programming, 14(2):145–189. http://www.cse.chalmers.se/ aarne/articles/gfjfp.pdf.
- [Ranta, 2009a] Ranta, A. (2009a). Grammars as Software Libraries. In Bertot, Y., Huet, G., Lévy, J.-J., and Plotkin, G., editors, From Semantics toComputer Science. Essays in Honour of Gilles Kahn, pages 281–308. Cambridge University Press. http://www.cse.chalmers.se/ aarne/articles/libraries-kahn.pdf.
- [Ranta, 2009b] Ranta, A. (2009b). The GF Resource Grammar Library. *Linguistics in Language Technology*, 2. http://elanguage.net/journals/index.php/lilt/article/viewFile/214/158.

- [Ranta, 2011] Ranta, A. (2011). Grammatical Framework: Programming with Multilingual Grammars. CSLI Publications, Stanford. ISBN-10: 1-57586-626-9 (Paper), 1-57586-627-7 (Cloth).
- [Ranta and Angelov, 2010] Ranta, A. and Angelov, K. (2010). Implementing Controlled Languages in GF. In *Proceedings of CNL-2009, Athens*, volume 5972 of *LNCS*, pages 82–101.
- [Ranta et al., 2012] Ranta, A., Détrez, G., and Enache, R. (2012). Controlled language for everyday use: the molto phrasebook. In CNL 2012: Controlled Natural Language, volume 7175 of LNCS/LNAI.
- [Rayner et al., 2000] Rayner, M., Carter, D., Bouillon, P., Digalakis, V., and Wiren., M. (2000). *The spoken Language Translator*. Cambridge University Press.
- [Rizvi, 2007] Rizvi, M. (2007). Development of Algorithms and Computational Grammar for Urdu. PhD thesis, Pakistan Institute of Engineering and Applied Sciences, Nilore, Pakistan.
- [Samvelian, 2007] Samvelian, P. (2007). A (phrasal) affix analysis of the persian ezafe, *Journal of Linguistics*, vol. 43:pp. 605–645.
- [Sarfraz and Naseem, 2007] Sarfraz, H. and Naseem, T. (2007). Sentence segmentation and segment re-ordering for english to urdu machine translation. In In Proceedings of the Conference on Language and Technology, University of Peshawar, Pakistan.
- [Sarwat, 2006] Sarwat, R. (2006). Language Hybridization in Pakistan (PhD thesis). Islamabad: National University of Modern Languages.
- [Schmidt, 1999] Schmidt, R. L. (1999). Urdu an Essential Grammar. Routledge Grammars.
- [Schmidt, 2004] Schmidt, R. L. (2004). Urdu: An Essential Grammar. London/ New York: Routledge.
- [Schuler, 2005] Schuler, K. K. (January, 2005). VerbNet: A broad-coverage, comprehensive verb lexicon. PhD thesis, Department of Computer and Information Science, University of Colorado.
- [Seki et al., 1991] Seki, H., Matsumura, T., Fujii, M., and Kasami, T. (1991). On multiple context-free grammars. *Theoretical Computer Sci*ence, 88:191–229.

- [Shafqat et al., 2011] Shafqat, M., Humayoun, M., and Aarne, R. (2011). An open source punjabi resource grammar. In *Proceedings of the In*ternational Conference Recent Advances in Natural Language Processing 2011, pages 70–76, Hissar, Bulgaria. RANLP 2011 Organising Committee. http://aclweb.org/anthology/R11-1010.
- [Shafqat et al., 2010] Shafqat, M., Humayoun, M., and Ranta, A. (2010). An open source urdu resource grammar. In *Proceedings of the Eighth Workshop* on Asian Language Resources, pages 153–160, Beijing, China. Coling 2010 Organizing Committee. http://www.aclweb.org/anthology/W10-3220.
- [Simkhada, 2012] Simkhada, D. (2012). Implementing the gf resource grammar for nepali language. 66.
- [Sinha and Mahesh, 2009] Sinha, R. and Mahesh, K. (2009). Developing english-urdu machine translation via hind. In *Third Workshop on Computational Approaches to Arabic Script-based Languages (CAASL3) in conjunction with The twelfth Machine Translation Summit.*
- [Snell and Weightman, 2003] Snell, R. and Weightman, S. (2003). *Teach Yourself Hindi.* London: Hodder Education Group.
- [Thurmair, 2004] Thurmair, G. (2004). Comparing rule-based and statistical mt output. In Workshop on the amazing utility of parallel and comparable corpora.
- [Verma, 1974] Verma, M. K. (1974). The structure of the noun phrase in english and hindi by review author(s): R. k. barz, l. a. Schwarzschild Journal of the American Oriental Society, Vol. 94(No. 4):pp. 492–494.
- [Zafar and Masood, 2009] Zafar, M. and Masood, A. (2009). Interactive english to urdu machine translation using example-based approach. *Interna*tional Journal on Computer Science and Engineering, Vol.1(3):pp 275–282.
- [Zhong and Ng, 2010] Zhong, Z. and Ng, H. T. (2010). It makes sense: A wide-coverage word sense disambiguation system for free text. In *Proceedings of the ACL 2010 System Demonstrations*, pages 78–83, Uppsala, Sweden. Association for Computational Linguistics. http://www.aclweb.org/anthology/P10-4014.